



# **Innovative Cutting Tool Solutions**



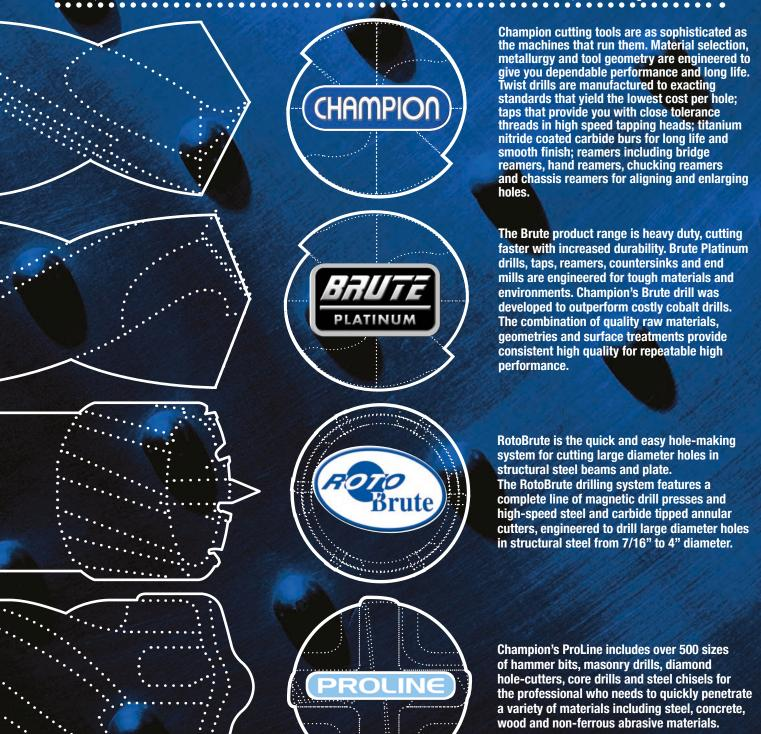








With over 100 years of market leading experience, Champion Cutting Tool Corp has been at the forefront of cutting tool knowledge and design. Innovative solutions provide tools that increase productivity and deliver exceptional results. Our flagship brands include Champion, Brute Platinum, ProLine and RotoBrute which are engineered to last longer, cut more holes and deliver better work-piece finish. We strive to offer the highest quality of customer care by providing personal technical support, product training, high order fill-rates and same-day shipping. Our distribution network serves cutting tool users in all 50 states in the U.S. Canada, Central and South America with a focus on manufacturing, steel fabrication, construction, and welding.



## Your Productivity & Service Partner (



### **INDUSTRY LEADER .....**

Our broad range of industrial quality products deliver customer solutions in virtually every industry. An experienced management team with decades of industry expertise continues to

execute the vision of the Company's founders.

### : · · INNOVATION

Providing tools that increase productivity and deliver exceptional results is what drives our team. Consistent flow of innovative, cutting edge products helps Champion lead the way by saving our customers time and money.

### **DEDICATED CUSTOMER SERVICE**

Our passionate team goes the extra mile to provide outstanding customer service. Knowledgeable cutting tool experts trained to answer product and application questions ensures our customers select the proper tool to meet their needs. Historical order fill-rates of 99% coupled with the same-day shipping results in a positive customer experience.

### **MERCHANDISING SOLUTIONS**

In-store merchandising solutions to ensure cutting tools are organized and attractive. Display modules and signage designed to enhance your showroom regardless of space limitations. Tap into our expertise and we will help mix and match the right cutting tool modules to cater to the professionals, industries, markets or trades you serve.

### **WEB TECHNICAL SUPPORT**

Easy-to-find links to product information, technical documentation, instructional videos, product literature, comprehensive list of frequently asked questions and product documentation.



## **Product Overview**



### **DRILLS**

Industrial quality consistently measuring up to the highest standards. Available in high-speed steel, cobalt and carbide suit the application needed. From #80 micro-drills which are the width of a hair to 3-1/2" taper shank drills — all are designed for generating the lowest cost per hole.



### STEP DRILLS

Titanium nitride coated, hex shank, split point, two-flute step drills provide fast accurate drilling of multiple diameters with one cutting tool. Excellent in electrical, plumbing and professional trades.




### **REAMERS**

Align, de-bur and enlarge holes with an extensive range of bridge reamers, car reamers, adjustable blade reamers and chucking reamers.



### **CARBIDE TIPPED HOLE CUTTERS**

The best method for drilling holes in 1/8" sheet metal or steel plate up to 1" thick. CT3, CT5 and CT7 hole cutters give you quick, clean, bur-free holes in seconds.




### BURS

Industrial grade, carbide burs for industries from aerospace to automotive, transportation, defense, and welding industries. Over 250 sizes of double-cut, long, miniature burs, and bur kits.




### **COUNTERSINKS**

Zero flute, single flute, and three flute countersinks for fixed and portable countersinking, chamfering and de-burring.



## **Product Overview**





### **THREADING TOOLS**

New XLT Tapper power tapping system for high production threading of holes. Perfect complement to our heavy duty XL22 taps.



### **END MILLS**

Full range of end mills in HSS, cobalt, and solid carbide end mills for machining in Bridgeport-type or CNC milling machines.



### **MAGNETIC DRILL PRESSES**

The RotoBrute system is the quickest method for drilling large diameter holes. New SB35 SmartBrute Automatic Magnetic Drill for consistent drilling and increased productivity on the job.



### **ANNULAR CUTTERS**

RotoBrute carbide tipped and high-speed steel annular cutters are the choice of steel fabricators when drilling large diameter holes in steel in structural steel beams, plate, in the shop or in the field.



### **MASONRY DRILLS AND CHISELS**

Over 500 sizes of hammer bits and steel chisels including SDS Plus, SDS-Max, spline, core, and PTC3 tile drills. New enhanced PTC3 works wet or dry when drilling the hardest of tiles.



### SETS

Drill Sets, Tap & Die Sets, Bur Kits, Reamer Sets, S&D Sets – Champion offers an array of sets for the mechanical, electrical and professional trades.



# **Table Of Contents**

Jobber	416-0-416		Reduced Shank/Screw Machine/S&D Drills	
BAUTE	KL5 Heavy Duty Drills Sizes - 1/16" to 1/2", Letters & Numbers Stainless steel & tough alloys	12	712C0 Cobalt 1/2" Shank S&D Sizes - 17/32 to 1-1/2"	32
	GO Heavy Duty BlackGold Drills lizes - 1/16 to 1/2", Letters & Numbers	14	US12 1/2" Shank S&D Drills Sizes - 33/64 to 1-1/2"	33
CHAMPION S	700T TIN Coated Drills lizes - 1/16 to 1/2" & Numbers Max. Speeds/Feeds in Production Drilling	15	CHAMPION Sizes - 3/64 to 1/2", Numbers & Letters	33
	705SP Heavy Duty Drills Dizes - 3/64 to 1/2", Letters & Numbers	16	CHAMPION Sizes - 3/64 to 1/2", Numbers & Letters	35
CHICAGO CONTRACTOR	<b>'05 Steam Oxide Treated Drills</b> izes - 1/64 to 11/16", Letters & Numbers	18	HEX28 Hex Shank Split Point Drills Sizes - 1/16 to 1/2" NEW	162
CHAMPION S	105 Bright Finish Drills izes - 1/64 to 1/2", Letters & Numbers	18		
	IS5 Steam Oxide Treated Sizes - 1/16 to 1/2", Letters & Numbers	20	702 Taper Shank Drills	37
	ISHD Steam Oxide Treated izes - 1/16 to 1/2", Letters & Numbers	20	S1 Taper Sleeves, S2 Taper Sockets and D1 Drift keys	39
CHAMPION S	<b>705C Cobalt Drills</b> izes - 1/64 to 1/2", Letters & Numbers tainless Steels & Tough Alloys	21	704 Taper Length Drills Sizes - 3/64 to 1-3/4"	40
BAUTE	KL8 Metric Drills Sizes - 1.0mm to 13.0mm x 0.5mm Stainless Steels & Tough Alloys	23	Screw Extractors	
ATTENDED TO THE PARTY OF THE PA	<b>'08 Metric Drills</b> izes - 0.25mm to 17.50mm	24	X1 Spiral Flute Screw Extractors Sizes - 1 to 12	41
BAUTE S	KL5LH Left Hand Drills Sizes - 5/64", 7/64", 5/32", 1/4"& 19/64" Drill broken bolts in left hand rotation	26	X2 Straight Flute Screw Extractors Sizes - 1 to 7 (sets available)	41
CHAMPION S	<b>'05LH Left Hand Drills</b> izes - 1/16 to 1/2"	26	Extra Length Drills	
Reduce	ed Shank/Screw Mac	chine/S&D Drills	1800 18" Longboy Drills	42
BAUTE 3	KL28 Mechanics Length Drills Flatted Shanks - Sizes - 1/16 to 1/2" Stainless Steel and Tough Alloys	27	1212 12" Longboy 1/2" Shank Sizes - 17/32 to 1"	42
BAUTE 3	KM28 Mechanics Length Drills Flatted Shanks -Sizes - 25/64 to 1/2" Straight Shank	27	1200 12" Longboy Drills Sizes - 1/8 to 3/4"	43
BAUTE S	(L38 Heavy Duty 3/8" Shank Sizes - 25/64 to 1/2" Stainless Steel and Tough Allovs	28	7012 12" Aircraft Extension Sizes - 3/64 to 1/2" & Numbers	43
CHAMPION S	G38 BlackGold 3/8" Shank Drills izes - 25/64 to 1/2"	28	CS12X 12" Aircraft Extension Sizes - 1/8 to 1/2" & Numbers	43
CHAMPION S	<b>'38 3/8" Shank Drills</b> izes - 25/64 to 11/16"	29	7006 6" Aircraft Extension Sizes - 3/64 to 3/8", Numbers & Letters	45
CHAMPION S	S14 1/4" Shank crew Machine Drills izes - 9/32 to 1/2"	29	CS6X 6" Aircraft Extension Sizes - 1/16 to 1/2", Numbers & Letters	45
	KL12 1/2" Shank S&D Drills Flats - Sizes - 33/64 to 1-1/2" Oplit Point for Stainless Steel &Tough Alloys	30	Step Drills	
CHAMPION S	G12 1/2" Shank S&D Drills izes - 33/64 to 1-1/2" oplit Point - 3 Flats	31	MSD HEX Multi Step Drills Hex Shank, Split Point,	46
7	'12 1/2" Shank S&D Drills izes - 33/64 to 1-1/2"	31	1/8-1/2" to 1/4 x 1-1/8"  MSD Multi Step Drills	
			HSS, Split Point	47

omples	CT705 Carbide Tipped	0		CT3 Carbide Tipped Hole Cutters
AMPION	Sizes - 1/8 to 1/2"		48	Sizes - 5/8 to 1-3/8" Ideal for cordless power tools and materials up to 1/8" thick. 1/4" hex
AMPION	CT605 Carbide Tipped Die Sizes - 3/16 to 3/4"	Construction Child S./ Build	48	chanks for use with quick release
ampion	CT505 Glass & Tile Drills Sizes - 1/8 to 5/8"	a/A	48	Sizes - 9/10 to 5"
ampion	705CT Carbide Tipped Twist Sizes - 1/8 to 1/2"		49	Faster drilling and longer life in materials up to 3/16" thick.
ampion	105 Solid Carbide Drills Sizes - 1/32 to 1/2"		49	CT7 Carbide Tipped Hole Cutters Sizes - 9/16 to 4-1/2"
ieco	ellaneous		Ž)	For drilling thick (up to 1") and thin materials, ferrous and non-ferrous.
AMPION	1805 Double End Sheeter Drills	0.000.000.000	50	CT9 Carbide Tipped Hole Cutters Sizes -1-1/2 and 2-1/8"
ampion	2005 Corrugated Construction Drills		50	Ideal for steel door installation.
	steel buildings 705-Pilot Drill for Holesaws			
ampion	split point		50	Hole Cutter Accessories
ampion	Gauge Plates Fractional, Metric, Letters & Numbers		51	CT-EXT Hole Cutter Extensions 4" Extensions for CT5 & CT7
AUTE LATINUM	XLUB Cutting Fluid & Wax Available from 2 ounce to 1 gallon	E COURT	25	
			36 51	
eamo	ers			Sheet Metal Cutters
AUTÉ ATINUM	XL86 Hex Shank Bridge Reamers Sizes - 11/16 to 1-5/8"		52	SMC Sheet Metal Cutters
AUTE ATINUM	XL86M Hex Shank Magnetic Bridge Reamers Sizes - 11/16" to 1-3/16"		52	SMC Arbors & Pilots For 1/4" and 3/8" hex shank tools
AMPION	HX80 Hex Shank Car Reamers		53	SMC Accessories & Sets Sheet Metal Cutter Accessories & Sets
AMPION	HX82 Hex Shank Car Reamers Sizes - 11/16 to 1-3/16" (Spiral Flute)		53	Carbide Burs
AMPION			53	Carbide Burs - Double Cut Titanium Nitride Coated
AMPION	Sizes - 11/16 to 1-3/16"  SA80 Straight Shank Car Reamers Sizes - 5/16 to 1-1/2"		54	Shapes - SA to SN / Sizes - 1/8 to 1"  Carbide Burs - Non Ferrous Shapes - SA to SL / Sizes - 1/8 to 3/4"
AMPION	982 Taper Shank Bridge Reamers Sizes - 7/16 to 1-5/8" (Spiral Flute)		54	
ampion	980 Taper Shank Bridge Reamers Sizes - 7/16 to 1-5/16" (Straight Flute)		55	Sizes - 1/2"  Carbide Burs - Miniature
	776 Straight Flute Taper Pin Reamers			Shapes - SA to SN / Sizes 1/16 to 1/4"  Carbide Fiberulass Routers
IIIPIOII	Sizes - 7/0 to 10 778 Spiral Flute Taper		55	CHAMPION Sizes - FGR-1 to FGR-9
AMPION	<b>Pin Reamers</b> Sizes - 7/0 to 10		55	
AMPION	777 Fast Spiral Flute Taper Pin Reamers		55	

# **Table Of Contents**

Tool B	its			Taps &			
CHAMPION	<b>515 High Speed Square</b> Tool Bits Sizes - 1/8 to 1-1/4"		69	CHAMPION	<b>321/321M Spiral Point Taps</b> Sizes - 0-80 to 3/4-16 Standard Sizes - 1.6x.35 to 20x2.5 Metric		79
CHAMPION	<b>516 Cobalt Square Tool Bits</b> 5% Cobalt Sizes - 1/8 to 1-1/4"		69	CHAMPION	<b>321T TiN Coated</b> Spiral Point Taps Sizes - 6-32 to 3/4-16		80
CHAMPION	Carbide Tool Bits / Turning Bits Styles -AL/AR/BL/BR/C/D/E	AR AR	69		<b>308 High Speed Steel Hand Taps</b> Sizes - 0-80 to 1-1/2-12		80
Count	ersinks			CHAMPION	<b>308LH/308M Left Hand &amp; Metric</b> High Speed Steel Hand Taps Sizes10-32 to 1-1/4 & 1.6x.35 to 56x5.5		81
BRUTE PLATINUM	XL801 Single Flute Countersinks Sizes - 1/4 to 2" - 60 / 82 / 90 / 100 & 120° Stainless Steel and Tough Alloys		70	CHAMPION	<b>302/302M Carbon Steel Hand Taps</b> Sizes - 4-40 to 1-1/2-12 Standard 3x.5-P to 18x2.5-P Metric		83
CHAMPION	800 Four Flute Machine Countersinks Sizes - 1/2 to 1" - 60 / 82 & 90°		70	BRUTE PLATINUM	XL46 Heavy Duty Spiral Flute Taps Sizes - 6-32 to 1/2-20	THE STATE OF THE S	84
CHAMPION	<b>799 Three Flute Countersinks</b> Sizes - 1/4 to 1" - 60 / 82 / 90 / 100 & 120°		71		<b>3006 Pulley Taps</b> Sizes - 1/4-20 to 5/8-11		84
CHAMPION	<b>799L Large Four Flute Countersinks</b> Sizes - 1-1/4 to 2" - 60 / 82 & 90°		71		<b>1308 Nut Taps</b> Sizes - 1/4-20 to 1/2-13		85
CHAMPION	<b>798 Combined Drill &amp; Countersinks</b> HSS / Plain Style / 60° Included Angle		71	CHAMPION	3088 8 Thread HS Hand Taps Sizes - 1-1/8 to 4"	(I) (I) (II) (II) (II) (II) (II) (II) (	85
CHAMPION	198 Combined Drill & Countersinks Solid Carbide / Plain Style 60° Included Angle		72	CHAMPION	<b>324/324H Taper Pipe Taps</b> Regular / High Sizes - 1/6-27 to 2-11-1/2		86
CHAMPION	CSK Countersinks / Deburring Tools Zero Flute 82° Pilotless Ideal for Glaziers		72	CHAMPION	324l Taper Pipe Interrupted Thread Sizes - 1/8-27 to 2-11-1/2	Page 2 Sept Company	87
CHAMPION	CSK-SH Countersinks / Deburring Zero Flute / 1/4" Shank / HSS		73		<b>325 Straight Pipe Taps</b> Sizes - 1/8-27 to 1-11-1/2		87
CHAMPION	CSKA / DBK Zero Flute Countersinks Zero Flute 100° / HSS		73	CHAMPION	<b>304 Carbon Steel Taper</b> <b>Pipe Taps</b> Sizes - 1/8-27 to 2-11-1/2		87
Taps 8	& Dies			CHAMPION	<b>330/330LH/330M</b> Sizes - 6-32 to 2-1/2-12, 1/8 to 1" NPT 3.5x.6 to 27x3 , 1/4-20 to 1-14 LH		90 /91
CHAMPION	DT22/DT22M Combined Drill & Taps Standard & Metric Sizes - 4-40 to 12x1.75		74	CHAMPION	3308 Hex Rethreading Dies 8 Thread - Sizes - 1-1/8 to 4"		91
CHAMPION	DT22T Combined Drill & Taps Titanium Nitride Coated Sizes - 4-40 to 12x1.75	XIMISHITE	74	CHAMPION	<b>328 Screw Adjustable Round Dies</b> Sizes - 6-32 thru 1-14"		92
CHAMPION	DT22HEX Combined Drill & Taps Hex Shank - Standard and Metric Sizes - 6-32 to 12x1.75		75	CHAMPION	CS30/CS30MHex Rethreading Dies Carbon Steel Sizes - 4-40 to 1-14 Metric Carbon Steel Sizes - 3x.5 to 18x2.5	- 3	93
BRUTE PLATINUM	XLT Power Tapper  • High Production Tapping • Auto-reverse	-		Tap &	Die Accessories		
	Pivoting Tap Collet Controlled Speeds Built-In Safety Clutch		76	CHAMPION	3305 Hex Convertor for Round Dies Sizes - 13/16 thru 2"	0	88
	• For All Standard Square Shank Taps: #10 to 5/8" in aluminium #10 to 9/16" in steel	*		CHAMPION	<b>2002/3002 'T' Handle</b> <b>Tap Wrenches</b> Sizes - 1/16-1/4, 7/32-1/2, 0-1/4, 1/4-1/2		88
BAUTE PLATINUM	XL22 Heavy Duty Spiral Point Taps Sizes - 4-40 to 3/4-16		77	CHAMPION	3001 Bar Handle Tap Wrenches Sizes Ranges - 1/16 to 2-1/2"s		89
BRUTE PLATINUM	XL22M Metric Heavy Duty Spiral Point Taps Sizes - 4x.7 to 16x2		78	CHAMPION	<b>3291/3292 Round &amp; Hex Die Stocks</b> Sizes Ranges - 13/16 to 2"		89
BAUTE	XL22T Heavy Duty Spiral Point Taps TiN Coated Sizes - 4-40 to 3/4-16		78				

### **End Mills RotoBrute Magnetic Drill Presses** 106 Solid Carbide End Mills ROTO Brute 2 Flute Sizes - 1/32 to 1" Brute 103 107 Solid Carbide End Mills **SB35** AC35 CHAMPION 2 Flute / Double Ended Sizes - 1/8 to 1/2" **SmartBrute MiniBrute Automatic Drill Press** Cutter Capacity - 1-3/8" Drill Capacity - 3/4" Auto Cutter Capacity - 1-3/16' Manual Capacity - 1-3/8" **600 HSS End Mills** CHAMPION 95 2 Flute Sizes - 1/8 to 2" **600T TIN Coated HSS End Mills** ROZO Brute ROZO Brute CHAMPION 95 104 105 2 Flute Sizes - 1/8 to 2" XL600 Cobalt TiN Coated End Mills AC50 **RB30** BAUTE 2 Flute Sizes - 1/8 to 1-1/4" **MightiBrute LittleBrute Low Profile** Cutter Capacity - 2-1/8" Drill Capacity - 1" 602 High Speed End Mills Cutter Capacity - 1-3/8" CHAMPION 2 Flute / Double End Sizes - 1/8 to 1" 96 602CO Cobalt End Mills ROTO Brute CHAMPION ROTO Brute 107 2 Flute / Double End Sizes - 1/8 to 1" 96 106 601 High Speed End Mills **RB32** RB32-VSR CHAMPION Multi Flute Sizes - 1/8 to 2" 97 MiniBrute **MiniBrute** Variable Speed Reverse Capability **601T TiN Coated HSS End Mills** Cutter Capacity - 1-3/8" 97 Multi Flute Sizes - 1/8 to 2" Cutter Capacity - 1-3/8" XL606 TiN Coated Cobalt End Mills ROTO Brute BAUTE 108 /lulti Flute Sizes - 1/8 to 1-1/2" 604 Ball Nose High Speed End Mills RB65E CHAMPION 2 Flute / Single End Sizes - 1/8 to 1-1/2" 98 MegaBrute Cutter Capacity - 4" Drill Capacity - 1-1/4" 606 High Speed End Mills CHAMPION 4 Flute Sizes - 1/8 to 1-1/2" 99 **603 High Speed End Mills** 4 Flute / Double End Sizes - 1/8 to 1" CHAMPION 99 **RotoBrute Magnetic Drill Press Accessories** 607 High Speed End Mills 4 Flute / Double End Sizes - 1/8 to 1" RB SADDLE for Pipe Cutting ROZO Brute Use on convex surface, steel pipe & tubing 109 **607CO Cobalt End Mills** RMX7 CHAMPION 4 Flute / Double End Sizes - 1/8 to 1" ROTO Brute 100 109 Magnetic Clean Up Tool **609 Cobalt Roughing End Mills** CHAMPION Multi Flute Sizes - 1/2 to 2"

### 166 Solid Carbide End Mills CHAMPION







Sizes 7" t o14"

1/16 to 1"

**RZR Circular Saw Blades** 



4 Flute / Square End / Right Hand Helix



NEW





BAUTE RZR RZR CARBIDE Aluminum

# **Table Of Contents**

<b>RotoBrute Annular Cutters</b>	11/1/19		Masonry Drills and	Hammer Chisels	
CT150 Carbide Tipped High performance & life in tough steels 1-3/8"Depth of cut - Sizes - 1/2 to 1-9/16"	112		CM85 Percussion Masonry Drills Sizes - 3/16 to 1"		120
CT200 Carbide Tipped High performance & life in tough steels 2" Depth of cut- Sizes - 1/2 to 4"	112	PROLINE	CM79/CM79SDS Rebar Cutters 12" Long Sizes - 1/2 to 1-1/2" CM79 Rotary / CM79SDS SDS		121
CT300 Carbide Tipped High performance & life in tough steels 3" Depth of cut- Sizes - 3/4 to 4"	112		CM95 SDS Plus Hammer Bits Sizes - 5/32x2x4 to 1x16x18"	- I startart	122
CT400 Carbide Tipped High performance & life in tough steels 4" Depth of cut- Sizes - 3/4 to 2"	112		CM9 SDS Plus Hammer Bits Sizes - 5/32x2x4 to 1x16x18"		122
XL100 High Speed 1" Depth of cut Sizes - 7/16 to 4"	113	PROLINE	CM95X SDS Plus Hammer Bits Solid Tip Cross Head Sizes - 5/32x2x4 to 1-1/4x16x18"		123
XL200 High Speed 2" Depth of cut Sizes - 7/16 to 4"	113		CM96 SDS Max Hammer Bits Sizes - 3/8x8x13 to 2x18x23"		124
XL300 High Speed 3" Depth of cut Sizes - 13/16 to 4"	113	PROLINE	CM97 Spline Shank Single Point Sizes - 3/8x3x8 to 2x17x22"		125
CT150STK Carbide Tipped Stack Cutter for Drilling Multiple Layers 1-3/8" Depth of cut - Sizes 5/8 to 1"	114	PROLINE	CM98 Spline Shank Quad Point Sizes - 5/8x5x10 to 2x18x23"		125
CT200STK Carbide Tipped Stack Cutter for Drilling Multiple Layers 2" Depth of cut - Sizes 9/16 to 1-1/4"	114		Quick Change Adaptors SDS Max / Spline to SDS Plus		126
RotoBrute Pilot Pins For A	nular Cutters	PROLINE	CM95-STOP SDS Plus Stop Drills Centering Point / Collar Stop Sizes - 3/8x1-1/16 to 5/8x2-1/16"		126
Pilot Pins For HSS Annular Cutters For XL100, XL200, XL300	115		CM89HC Hammer Core Bits Sizes - 1-3/4 to 5"		127
Pilot Pins For Carbide Tipped Annular Cutters For CT150, CT200, CT300, CT400	115		Hammer Core Bits Adaptors For CM96 & CM97	-3	127
Proline Masonry Drills and	I Hammer Chisels	PROLINE	Hammer Chisels CM96,CM97,CM90,CM95,CM91&CM99 Breaker / Demolition & Floor Chisels		128 / 129
CM6 Rotary Masonry Drills PROLINE Fast Spiral / 4" Regular Length Sizes - 3/16 to 7/16"	116	PROLINE	PTC Porcelain Tile Carbide Drills Penetrate Class 5 Tile Sizes - 3/16", 1/4", 9/32" & 5/16"		130
CM66 Rotary Masonry Drills Fast Spiral / 6" Long Length Sizes - 1/4 to 1"		PROLINE	PTC3 Porcelain Tile Diamond Drills Penetrate Class 5 Tile Sizes - 3/16 to 1-3/8"		130
CSC4 Rotary / Percussion Deep Flute / 4" Short Length Sizes - 1/8 to 1/2x1/4"	116	PROLINE]	PTC4 Multi Purpose Hole Cutters Drill Tile, Masonry, Plastics & Wood Sizes - 3/4 to 4"		131
CSC6 Rotary / Percussion Deep Flute / 6" Long Length Sizes - 1/4 to 3/4"	117	Proline	• Wood Bits & Acces	sories	
CM8 Rotary Masonry Drills  (PROLINE) Deep Flute / Regular Length  Sizes - 1/8 to 7/16"	<b></b>		8048 Bellhanger Drills 12", 18", 24" & 30" Lengths		132
CM86 Rotary Masonry Drills  PROLINE Deep Flute / 6" Long Length Sizes - 3/16 to 1-1/2"	<b></b>	PROLINE	<b>8700 / 8800 Auger Extensions</b> 8700 Sizes - 12", 18" & 24" 8800 Sizes - 18" & 24"		132
CM12/CM18/CM24 Masonry Drills  (PROLINE) Deep Flute / 12",18",24" Long Length  Sizes - 3/16 to 1-1/2"	118		<b>8018 17" Auger Drills</b> Sizes - 3/8 to 1-1/2"		132
TCB Tapcon Masonry Drills Sizes - 5/32x3-1/2 to 3/16x6-1/2"	119	PROLINE	8606 Heavy Duty Auger Drills 6" Long Sizes - 1/2 to 1-1/2"		133
CM95T Tapcon SDS-Plus Drills Sizes -5/32x2x5 to 3/16x4x7	119	PROLINE	8001 Wood Boring Flat Bits 6" Long Sizes - 1/4 to 1-1/2"	In Your Gild -	133
CM-MPB Multi-Purpose Bits PROLINE For Metal, Masonry, and Wood Sizes - 1/8 to 1/2"	120				

### **Cutter Tool Sets / Technical Support**



**Drill Sets** 





134



BRUTE PLATINUM

Taper Shank Drill Sets Silver & Deming Drill Sets LH Drill & Screw Extractor Sets



136



CHAMPION BAUTE

Screw Extractor Sets Tap & Drill Indexes Combination Drill & Tap Sets



137



CHAMPION

Tap & Die Sets Tap Kits Die Sets



138/139



CHAMPION

Step Drill Sets Carbide Bur Sets Reamer Sets Sheet Metal Cutter Sets



140

4.11

CHAMPION

Carbide Tipped Hole Cutter Sets



141



CHAMPION

Countersink Sets Annular Cutter Sets SDS-Plus Bit Sets



142

CHAMPION

Drill Displays Dispensers Wood Boring Set

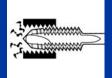


143

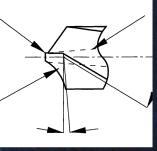


CHAMPION

Technical Usage Tips Material Applications Speeds, Feeds & Dimensions



144





### Jobber Drills List No. XL5

Straight Shank / Heavy Duty / Black & Bright Finish / 135° Split Point / NOMO® Surface Treatment / HSS

XL5-14

.1820

2-3/16

3-3/8



Description: Unique web geometry, especially useful in portable drilling of stainless steel, titanium alloys, and other hard to drill materials.

Application: Steel erection, mining, heavy construction. Used in a wide range of manufacturing plants, vehicle, railway and dockyard maintenance.



Field tests have proven Brute Platinum XL5 drills penetrate faster than cobalt. Users state lower fatigue levels, since less force is required to drill. Less breakage is also reported due to its unique "toughness: hardness" ratio, enabling them to flex when cobalt drills chip or snap.

Precision ground 135° split point eliminates the need for pilot hole drilling. Prevents "walking" and bites right into #300 and #400 series stainless steels.



EDP No./	Decimal	Flute	Overall
Diameter	Equivalent	Length	Length
XL5-1/16**	.0625	7/8	1-7/8
XL5-52	.0635	7/8	1-7/8
XL5-51	.0670	1	2
XL5-50	.0700	1	2
XL5-49	.0730	1	2
XL5-48	.0760	1	2
XL5-5/64**	.0781	1	2
XL5-47	.0785	1	2
XL5-46	.0810	1-1/8	2-1/8
XL5-45	.0820	1-1/8	2-1/8
XL5-44	.0860	1-1/8	2-1/8
XL5-43	.0890	1-1/4	2-1/4
XL5-42	.0935	1-1/4	2-1/4
XL5-3/32**	.0938	1-1/4	2-1/4
XL5-41	.0960	1-3/8	2-3/8
XL5-40	.0980	1-3/8	2-3/8
XL5-39	.0995	1-3/8	2-3/8
XL5-38	.1015	1-7/16	2-1/2
XL5-37	.1040	1-7/16	2-1/2
XL5-36 <sup>†</sup>	.1065	1-7/16	2-1/2
XL5-7/64**	.1094	1-1/2	2-5/8
XL5-35	.1100	1-1/2	2-5/8
XL5-34	.1110	1-1/2	2-5/8
XL5-33	.1130	1-1/2	2-5/8
XL5-32	.1160	1-5/8	2-3/4
XL5-31	.1200	1-5/8	2-3/4
XL5-1/8**	.1250	1-5/8	2-3/4
XL5-30	.1285	1-5/8	2-3/4
XL5-29 <sup>†</sup>	.1360	1-3/4	2-7/8
XL5-28	.1405	1-3/4	2-7/8
XL5-9/64**	.1406	1-3/4	2-7/8
XL5-27	.1440	1-7/8	3
XL5-26	.1470	1-7/8	3
XL5-25 <sup>†</sup>	.1495	1-7/8	3
XL5-24	.1520	2	3-1/8
XL5-23	.1540	2	3-1/8
XL5-5/32**	.1562	2	3-1/8
XL5-22	.1570	2	3-1/8
XL5-21 <sup>†</sup>	.1590	2-1/8	3-1/4
XL5-20	.1610	2-1/8	3-1/4
XL5-19	.1660	2-1/8	3-1/4
XL5-18	.1695	2-1/8	3-1/4
XL5-11/64*	.1719	2-1/8	3-1/4
XL5-17	.1730	2-3/16	3-3/8
XL5-16 <sup>†</sup>	.1770	2-3/16	3-3/8
XL5-15	.1800	2-3/16	3-3/8







EDP No./	Decimal	Flute	Overall
Diameter	Equivalent	Length	Length
XL5-13	.1850	2-5/16	3-1/2
XL5-3/16*	.1875	2-5/16	3-1/2
XL5-12	.1890	2-5/16	3-1/2
XL5-11	.1910	2-5/16	3-1/2
XL5-10	.1935	2-7/16	3-5/8
XL5-9	.1960	2-7/16	3-5/8
XL5-8	.1990	2-7/16	3-5/8
XL5-7 <sup>†</sup>	.2010	2-7/16	3-5/8
XL5-13/64*	.2031	2-7/16	3-5/8
XL5-6	.2040	2-1/2	3-3/4
XL5-5	.2055	2-1/2	3-3/4
XL5-4	.2090	2-1/2	3-3/4
XL5-3	.2130	2-1/2	3-3/4
XL5-7/32*	.2188	2-1/2	3-3/4
XL5-2	.2210	2-5/8	3-7/8
XL5-1	.2280	2-5/8	3-7/8
XL5-A	.2340	2-5/8	3-7/8
XL5-15/64*	.2344	2-5/8	3-7/8
XL5-B	.2380	2-3/4	4
XL5-C	.2420	2-3/4	4
XL5-D	.2460	2-3/4	4
XL5-1/4/E*	.2500	2-3/4	4
XL5-F <sup>†</sup>	.2570	2-7/8	4-1/8
XL5-G	.2610	2-7/8	4-1/8
XL5-17/64*	.2656	2-7/8	4-1/8
XL5-H	.2660	2-7/8	4-1/8
XL5-I	.2720	2-7/8	4-1/8
XL5-J	.2770	2-7/8	4-1/8
XL5-K	.2810	2-15/16	4-1/4
XL5-9/32*	.2812	2-15/16	4-1/4
XL5-L	.2900	2-15/16	4-1/4
XL5-M	.2950	3-1/16	4-3/8
XL5-19/64*	.2969	3-1/16	4-3/8
XL5-N	.3020	3-1/16	4-3/8
XL5-5/16*†	.3125	3-3/16	4-1/2
XL5-0	.3160	3-3/16	4-1/2
XL5-P	.3230	3-5/16	4-5/8
XL5-21/64*	.3281	3-5/16	4-5/8
XL5-Q	.3320	3-7/16	4-3/4
XL5-R	.3390	3-7/16	4-3/4
XL5-11/32*	.3438	3-7/16	4-3/4
XL5-S	.3480	3-1/2	4-7/8
XL5-T	.3580	3-1/2	4-7/8
XL5-23/64*	.3594	3-1/2	4-7/8
XL5-U <sup>†</sup>	.3680	3-5/8	5
XL5-3/8	.3750	3-5/8	5
XL5-V	.3220	3-5/8	5

EDP No./ Diameter	Decimal Equivalent	Flute Length	Overall Length
XL5-W	.3860	3-3/4	5-1/8
XL5-25/64*	.3906	3-3/4	5-1/8
XL5-X	.3970	3-3/4	5-1/8
XL5-Y	.4040	3-7/8	5-1/4
XL5-13/32*	.4062	3-7/8	5-1/4
XL5-Z	.4130	3-7/8	5-1/4
XL5-27/64*†	.4219	3-15/16	5-3/8
XL5-7/16*	.4375	4-1/16	5-1/2
XL5-29/64*	.4531	4-3/16	5-5/8
XL5-15/32*	.4688	4-5/16	5-3/4
XL5-31/64*	.4844	4-3/8	5-7/8
XL5-1/2*	.5000	4-1/2	6



- \*\* Available in iPac twin pack
- \* Available in iPac
- † Available in iPac combination drill and tap pack (308 Taps)

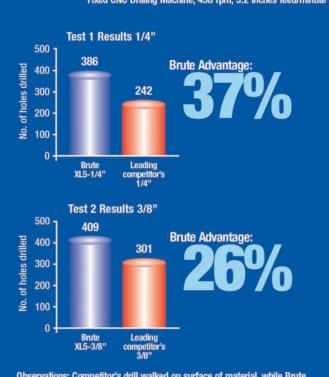
### **Brute Drill Performance Analysis**

XL5
Jobber Drill

Test parameters

- Material Drilled:
- 4340 Alloy Steel, 1/2" thick (1/4" drills), 3/4" thick (3/8" drills)
  - Machinery:

Fixed CNC Drilling Machine, 458 rpm, 3.2 inches feed/minute



Observations: Competitor's drill walked on surface of material, while Brute drill bit right into steel.



## **BlackGold® Jobber Drills** List No. XGO

Straight Shank / Heavy Duty / Black & Gold Finish / 135° Split Point / HSS



Description: Outperform ordinary jobber drills by penetrating faster and lasting longer. The functional black and gold surface treatment holds lubricant for smoother drilling. XGO jobbers meet NAS 907B aircraft specifications and are also available with 3/8" shank (see XG38 series).

Application: Recommended for drilling high tensile alloy steels & stainless steels. Very popular in truck and trailer manufacturing.



Ġ	ee X	GO	drill	sets on	nanee	134 & 135
v.		···	MI III	3013 011	payes	IUT G IUU

EDP No./	Decimal	Flute	Overall
Diameter	Equivalent	Length	Length
XGO-60***	.0400	11/16	1-5/8
XGO-59***	.0410	11/16	1-5/8
XGO-58***	.0420	11/16	1-5/8
XGO-57***	.0430	3/4	1-3/4
XGO-56***	.0465	3/4	1-3/4
XGO-55***	.0520	7/8	1-7/8
XGO-54***	.0550	7/8	1-7/8
XGO-53***	.0595	7/8	1-7/8
XGO-1/16**	.0625	7/8	1-7/8
XG0-52	.0635	7/8	1-7/8
XGO-51	.0670	1	2
XGO-50	.0700	1	2
XGO-49	.0730	1	2
XGO-48	.0760	1	2
XGO-5/64**	.0781	1	2
XGO-47	.0785	1	2
XGO-46	.0810	1-1/8	2-1/8
XGO-45	.0820	1-1/8	2-1/8
XGO-44	.0860	1-1/8	2-1/8
XGO-43	.0890	1-1/4	2-1/4
XG0-42	.0935	1-1/4	2-1/4
XGO-3/32**	.0938	1-1/4	2-1/4
XGO-41	.0960	1-3/8	2-3/8
XGO-40	.0980	1-3/8	2-3/8
XGO-39	.0995	1-3/8	2-3/8
XGO-38	.1015	1-7/16	2-1/2

EDP No./	Decimal	Flute	Overall
Diameter	Equivalent	Length	Length
XG0-36 <sup>†</sup>	.1065	1-7/16	2-1/2
XGO-7/64**	.1094	1-1/2	2-5/8
XGO-35	.1100	1-1/2	2-5/8
XG0-34	.1110	1-1/2	2-5/8
XGO-33	.1130	1-1/2	2-5/8
XG0-32	.1160	1-5/8	2-3/4
XGO-31	.1200	1-5/8	2-3/4
XGO-1/8**	.1250	1-5/8	2-3/4
XGO-30	.1285	1-5/8	2-3/4
XG0-29 <sup>†</sup>	.1360	1-3/4	2-7/8
XG0-28	.1405	1-3/4	2-7/8
XGO-9/64**	.1406	1-3/4	2-7/8
XG0-27	.1440	1-7/8	3
XG0-26	.1470	1-7/8	3
XGO-25 <sup>†</sup>	.1495	1-7/8	3
XG0-24	.1520	2	3-1/8
XG0-23	.1540	2	3-1/8
XGO-5/32**	.1562	2	3-1/8
XG0-22	.1570	2	3-1/8
XGO-21 <sup>†</sup>	.1590	2-1/8	3-1/4
XG0-20	.1610	2-1/8	3-1/4
XGO-19	.1660	2-1/8	3-1/4
XGO-18	.1695	2-1/8	3-1/4
XGO-11/64*	.1719	2-1/8	3-1/4
XG0-17	.1730	2-3/16	3-3/8
XGO-16 <sup>†</sup>	.1770	2-3/16	3-3/8
XGO-15	.1800	2-3/16	3-3/8
XG0-14	.1820	2-3/16	3-3/8
XGO-13	.1850	2-5/16	3-1/2
XGO-3/16*	.1875	2-5/16	3-1/2
XG0-12	.1890	2-5/16	3-1/2
XGO-11	.1910	2-5/16	3-1/2
XGO-10	.1935	2-7/16	3-5/8
XGO-9	.1960	2-7/16	3-5/8
XGO-8	.1990	2-7/16	3-5/8
XGO-7 <sup>†</sup>	.2010	2-7/16	3-5/8
XGO-13/64*	.2031	2-7/16	3-5/8
XGO-6	.2040	2-1/2	2-3/4
XGO-5	.2055	2-1/2	2-3/4
XGO-4	.2090	2-1/2	2-3/4
XGO-3	.2130	2-1/2	2-3/4
XG0-7/32*	.2188	2-1/2	2-3/4
XG0-2	.2210	2-5/8	3-7/8
XG0-1	.2280	2-5/8	3-7/8
XGO-A	.2340	2-5/8	3-7/8
XGO-15/64*	.2344	2-5/8	3-7/8
XGO-B	.2380	2-3/4	4



2-1/2

.1040

1-7/16

XGO-37

<sup>\*\*</sup> Available in iPac twin pack

<sup>\*</sup> Available in iPac

<sup>†</sup> Available in iPac combination drill and tap pack (308 Taps)

# (CHAMPION)

## List No. XGO continued

EDP No./	Decimal	Flute	Overall
Diameter	Equivalent	Length	Length
XGO-C	.2420	2-3/4	4
XGO-D	.2460	2-3/4	4
XGO-1/4/E*	.2500	2-3/4	4
XGO-F	.2570	2-7/8	4-1/8
XGO-G	.2610	2-7/8	4-1/8
XGO-17/64*	.2656	2-7/8	4-1/8
XGO-H	.2660	2-7/8	4-1/8
XGO-I	.2720	2-7/8	4-1/8
XGO-J	.2770	2-7/8	4-1/8
XGO-K	.2810	2-15/16	4-1/4
XGO-9/32*	.2812	2-15/16	4-1/4
XGO-L	.2900	2-15/16	4-1/4
XGO-M	.2950	3-1/16	4-3/8
XGO-19/64*	.2969	3-1/16	4-3/8
XGO-N	.3020	3-1/16	4-3/8
XGO-5/16*†	.3125	3-3/16	4-1/2
XGO-0	.3160	3-3/16	4-1/2
XGO-P	.3230	3-5/15	4-5/8
XGO-21/64*	.3281	3-5/16	4-5/8
XGO-Q	.3320	3-7/16	4-3/4

EDP No./	Decimal	Flute	Overall
Diameter	Equivalent	Length	Length
XGO-R	.3390	3-7/16	4-3/4
XGO-11/32*	.3438	3-7/16	4-3/4
XGO-S	.3480	3-1/2	4-7/8
XGO-T	.3580	3-1/2	4-7/8
XGO-23/64*	.3594	3-1/2	4-7/8
XGO-U <sup>†</sup>	.3680	3-5/8	5
XGO-3/8	.3750	3-5/8	5
XGO-V	.3770	3-5/8	5
XGO-W	.3860	3-3/4	5-1/8
XGO-25/64*	.3906	3-3/4	5-1/8
XGO-X	.3970	3-3/4	5-1/8
XGO-Y	.4040	3-7/8	5-1/4
XGO-13/32*	.4062	3-7/8	5-1/4
XGO-Z	.4130	3-7/8	5-1/4
XGO-27/64*†	.4219	3-15/16	5-3/8
XGO-7/16*	.4375	4-1/16	5-1/2
XGO-29/64*	.4531	4-3/16	5-5/8
XGO-15/32*	.4688	4-5/16	5-3/4
XGO-31/64*	.4844	4-3/8	5-7/8
XGO-1/2*	.5000	4-1/2	6

# CHAMPION)

**Titanium Nitride Coated Jobber Drills** 

List No. 700T

Straight Shank / 135° Split Point\* / HSS





Description: Titanium Nitride coating provides a surface hardness in excess of 80 Rockwell C scale, protecting the cutting edge from abrasion, and a protective shield against damaging hear generated at the cutting edge.

The benefit is prolonged sharpness and durability of drill, allowing substantially higher cheef and feed rates.

Application: Ideal for low to high carbon steels, alloyed steels, steel drop forgings, grey cast iron, titanium, stanless steel, nimonic alloys, manganese, spring steels

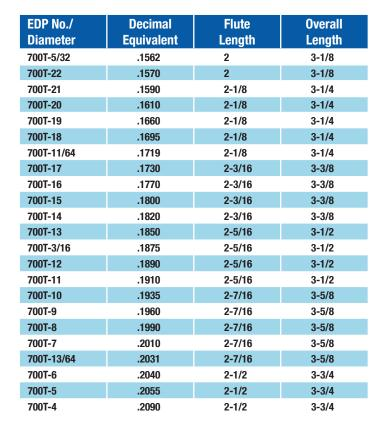
EDP No./ Diameter	Decimal Equivalent	Flute Length	Overall Length
700T-1/16	.0625	7/8	1-7/8
700T-5/64	.0781	1	2
700T-3/32	.0938	1-1/4	2-1/4
700T-40	.0980	1-3/8	2-3/8
700T-39	.0995	1-3/8	2-3/8
700T-38	.1015	1-7/16	2-1/2
700T-37	.1040	1-7/16	2-1/2
700T-36	.1065	1-7/16	2-1/2
700T-7/64	.1094	1-1/2	2-5/8
700T-35	.1100	1-1/2	2-5/8
700T-34	.1110	1-1/2	2-5/8
700T-33	.1130	1-1/2	2-5/8

EDP No./ Diameter	Decimal Equivalent	Flute Length	Overall Length
700T-32	.1160	1-5/8	2-3/4
700T-31	.1200	1-5/8	2-3/4
700T-1/8	.1250	1-5/8	2-3/4
700T-30	.1285	1-5/8	2-3/4
700T-29	.1360	1-3/4	2-7/8
700T-28	.1405	1-3/4	2-7/8
700T-9/64	.1406	1-3/4	2-7/8
700T-27	.1440	1-7/8	3
700T-26	.1470	1-7/8	3
700T-25	.1495	1-7/8	3
700T-24	.1520	2	3-1/8
700T-23	.1540	2	3-1/8

Note: Wire gauge sizes 1 through 40 are all 118° point.



## List No. 700T continued



EDP No./	Decimal	Flute	Overall
Diameter	Equivalent	Length	Length
700T-3	.2130	2-1/2	3-3/4
700T-7/32	.2188	2-1/2	3-3/4
700T-2	.2210	2-5/8	3-7/8
700T-1	.2280	2-5/8	3-7/8
700T-15/64	.2344	2-5/8	3-7/8
700T-1/4	.2500	2-3/4	4
700T-17/64	.2656	2-7/8	4-1/8
700T-9/32	.2812	2-15/16	4-1/4
700T-19/64	.2969	3-1/16	4-3/8
700T-5/16	.3125	3-3/16	4-1/2
700T-21/64	.3281	3-5/16	4-5/8
700T-11/32	.3438	3-7/16	4-3/4
700T-23/64	.3594	3-1/2	4-7/8
700T-3/8	.3750	3-5/8	5
700T-25/64	.3906	3-3/4	5-1/8
700T-13/32	.4062	3-7/8	5-1/4
700T-27/64	.4219	3-15/16	5-3/8
700T-7/16	.4375	4-1/16	5-1/2
700T-29/64	.4531	4-3/16	5-5/8
700T-15/32	.4688	4-5/16	5-3/4
700T-31/64	.4844	4-3/8	5-7/8
700T-1/2	.5000	4-1/2	6

Note: Wire gauge sizes 1 through 40 are all 118° point.



## **Heavy Duty Jobber Drills**

List No. 705SP

Type NAS907-B / Straight Shank / 135° Split Point / Steam Oxide Treated / HSS





Description: Heavy duty 135° split point for self centering and quick penetration. Heavy duty web geometry provides added rigidity.

Application: Recommended for drilling high tensile martensitic stainless steels, titanium alloys and hard steel. Very popular in truck and trailer manufacturing.

EDP No./ Diameter	Decimal Equivalent	Flute Length	Overall Length
705SP-60	.0400	11/16	1-5/8
705SP-59	.0410	11/16	1-5/8
705SP-58	.0420	11/16	1-5/8
705SP-57	.0430	3/4	1-3/4
705SP-56	.0465	3/4	1-3/4
705SP-3/64	.0469	3/4	1-3/4
705SP-55	.0520	7/8	1-7/8
705SP-54	.0550	7/8	1-7/8
705SP-53	.0595	7/8	1-7/8
705SP-1/16	.0625	7/8	1-7/8

EDP No./ Diameter	Decimal Equivalent	Flute Length	Overall Length
705SP-52	.0635	7/8	1-7/8
705SP-51	.0670	1	2
705SP-50	.0700	1	2
705SP-49	.0730	1	2
705SP-48	.0760	1	2
705SP-5/64	.0781	1	2
705SP-47	.0785	1	2
705SP-46	.0810	1-1/8	2-1/8
705SP-45	.0820	1-1/8	2-1/8
705SP-44	.0860	1-1/8	2-1/8

Note: Wire gauge sizes 53 through 60 are not split point.

# (CHAMPION)

# List No. 705SP continued

EDD No. /	Dooimal	Eluto	Overell
EDP No./	Decimal	Flute	Overall
Diameter	Equivalent	Length	Length
705SP-43	.0890	1-1/4	2-1/4
705SP-42	.0935	1-1/4	2-1/4
705SP-3/32	.0938	1-1/4	2-1/4
705SP-41	.0960	1-3/8	2-3/8
705SP-40	.0980	1-3/8	2-3/8
705SP-39	.0995	1-3/8	2-3/8
705SP-38	.1015	1-7/16	2-1/2
705SP-37	.1040	1-7/16	2-1/2
705SP-36	.1065	1-7/16	2-1/2
705SP-7/64	.1094	1-1/2	2-5/8
705SP-35	.1100	1-1/2	2-5/8
705SP-34	.1110	1-1/2	2-5/8
705SP-33	.1130	1-1/2	2-5/8
705SP-32	.1160	1-5/8	2-3/4
705SP-31	.1200	1-5/8	2-3/4
705SP-1/8	.1250	1-5/8	2-3/4
705SP-30	.1285	1-5/8	2-3/4
705SP-29	.1360	1-3/4	2-7/8
705SP-28	.1405	1-3/4	2-7/8
705SP-9/64	.1406	1-3/4	2-7/8
705SP-27	.1440	1-7/8	3
705SP-26	.1470	1-7/8	3
705SP-25	.1495	1-7/8	3
705SP-24	.1520	2	3-1/8
705SP-23	.1540	2	3-1/8
705SP-5/32	.1562	2	3-1/8
705SP-22	.1570	2	3-1/8
705SP-21	.1590	2-1/8	3-1/4
705SP-20	.1610	2-1/8	3-1/4
705SP-19	.1660	2-1/8	3-1/4
705SP-18	.1695	2-1/8	3-1/4
705SP-11/64	.1719	2-1/8	3-1/4
705SP-17	.1730	2-3/16	3-3/8
705SP-16	.1770	2-3/16	3-3/8
705SP-15	.1800	2-3/16	3-3/8
705SP-14	.1820	2-3/16	3-3/8
705SP-13	.1850	2-5/16	3-1/2
705SP-3/16	.1875	2-5/16	3-1/2
705SP-12	.1890	2-5/16	3-1/2
705SP-11	.1910	2-5/16	3-1/2
705SP-10	.1935	2-7/16	3-5/8
705SP-9	.1960	2-7/16	3-5/8
705SP-8	.1990	2-7/16	3-5/8
705SP-7	.2010	2-7/16	3-5/8
705SP-13/64	.2031	2-7/16	3-5/8
705SP-6	.2040	2-1/2	3-3/4
705SP-5	.2055	2-1/2	3-3/4

EDP No./	Decimal	Flute	Overall
Diameter	Equivalent	Length	Length
705SP-4	.2090	2-1/2	3-3/4
705SP-3	.2130	2-1/2	3-3/4
705SP-7/32	.2188	2-1/2	3-3/4
705SP-2	.2210	2-5/8	3-7/8
705SP-1	.2280	2-5/8	3-7/8
705SP-A	.2340	2-5/8	3-7/8
705SP-15/64	.3244	2-5/8	3-7/8
705SP-B	.2380	2-3/4	4
705SP-C	.2420	2-3/4	4
705SP-D	.2460	2-3/4	4
705SP-1/4/E	.2500	2-3/4	4
705SP-F	.2570	2-7/8	4-1/8
705SP-G	.2610	2-7/8	4-1/8
705SP-17/64	.2656	2-7/8	4-1/8
705SP-H	.2660	2-7/8	4-1/8
705SP-I	.2720	2-7/8	4-1/8
705SP-J	.2770	2-7/8	4-1/8
705SP-K	.2810	2-15/16	4-1/4
705SP-9/32	.2812	2-15/16	4-1/4
705SP-L	.2900	2-15/16	4-1/4
705SP-M	.2950	3-1/16	4-3/8
705SP-19/64	.2969	3-1/16	4-3/8
705SP-N	.3020	3-1/16	4-3/8
705SP-5/16	.3125	3-3/16	4-1/2
705SP-0	.3160	3-3/16	4-1/2
705SP-P	.3230	3-5/16	4-5/8
705SP-21/64	.3281	3-5/16	4-5/8
705SP-Q	.3320	3-7/16	4-3/4
705SP-R	.3390	3-7/16	4-3/4
705SP-11/32	.3438	3-7/16	4-3/4
705SP-S	.3480	3-1/2	4-7/8
705SP-T	.3580	3-1/2	4-7/8
705SP-23/64	.3594	3-1/2	4-7/8
705SP-U	.3680	3-5/8	5
705SP-3/8	.3750	3-5/8	5
705SP-V	.3770	3-5/8	5
705SP-W	.3860	3-3/4	5-1/8
705SP-25/64	.3906	3-3/4	5-1/8
705SP-X	.3970	3-3/4	5-1/8
705SP-Y	.4040	3-7/8	5-1/4
705SP-13/32	.4062	3-7/8	5-1/4
705SP-Z	.4130	3-7/8	5-1/4
705SP-27/64	.4219	3-15/16	5-3/8
705SP-7/16	.4375	4-1/16	5-1/2
705SP-29/64	.4531	4-3/16	5-5/8
705SP-15/32	.4688	4-5/16	5-3/4
705SP-31/64	.4844	4-3/8	5-7/8
705SP-1/2	.5000	4-1/2	6



**General Purpose Jobber Drills** List No. 705 - Steam Oxide Treated Straight Shank / 118° Point / HSS





**List No. 405\* - Bright Finish** Straight Shank / 118° Point / HSS



Description: Designed for general purpose drilling. Series 705 drills are surface treated with black oxide finish for abrasion resistance and improved coolant adherence.

Series 405 are often used in drilling non-ferrous materials such as aluminum, magnesium, brass and bronze.

Application: General purpose drill, used in all types of materials. Low carbon steels, alloyed steels, steel drop forgings and armor plate.

EDP No./	Decimal	Flute	Overall	EDP No./	Decimal	Flute	Overall
Diameter	Equivalent	Length	Length	Diameter	Equivalent	Length	Length
705-80	.0135	1/8	3/4	705-44	.0860	1-1/8	2-1/8
705-79	.0145	1/8	3/4	705-43	.0890	1-1/4	2-1/4
705-1/64	.0156	3/16	3/4	705-42	.0935	1-1/4	2-1/4
705-78	.0160	3/16	7/8	705-3/32	.0938	1-1/4	2-1/4
705-77	.0180	3/16	7/8	705-41	.0960	1-3/8	2-3/8
705-76	.0200	3/16	7/8	705-40	.0980	1-3/8	2-3/8
705-75	.0210	1/4	1	705-39	.0995	1-3/8	2-3/8
705-74	.0225	1/4	1	705-38	.1015	1-7/16	2-1/2
705-73	.0240	5/16	1-1/8	705-37	.1040	1-7/16	2-1/2
705-72	.0250	5/16	1-1/8	705-36	.1065	1-7/16	2-1/2
705-71	.0260	3/8	1-1/4	705-7/64	.1094	1-1/2	2-5/8
705-70	.0280	3/8	1-1/4	705-35	.1100	1-1/2	2-5/8
705-69	.0292	1/2	1-3/8	705-34	.1110	1-1/2	2-5/8
705-68	.0310	1/2	1-3/8	705-33	.1130	1-1/2	2-5/8
705-1/32	.0312	1/2	1-3/8	705-32	.1160	1-5/8	2-3/4
705-67	.0320	1/2	1-3/8	705-31	.1200	1-5/8	2-3/4
705-66	.0330	1/2	1-3/8	705-1/8	.1250	1-5/8	2-3/4
705-65	.0350	5/8	1-1/2	705-30	.1285	1-5/8	2-3/4
705-64	.0360	5/8	1-1/2	705-29	.1360	1-3/4	2-7/8
705-63	.0370	5/8	1-1/2	705-28	.1405	1-3/4	2-7/8
705-62	.0380	5/8	1-1/2	705-9/64	.1406	1-3/5	3-7/8
705-61	.0390	11/16	1-5/8	705-27	.1440	1-7/8	3
705-60	.0400	11/16	1-5/8	705-26	.1470	1-7/8	3
705-59	.0410	11/16	1-5/8	705-25	.1495	1-7/8	3
705-58	.0420	11/16	1-5/8	705-24	.1520	2	3-1/8
705-57	.0430	3/4	1-3/4	705-23	.1540	2	3-1/8
705-56	.0465	3/4	1-3/4	705-5/32	.1562	2	3-1/8
705-3/64	.0469	3/4	1-3/4	705-22	.1570	2	3-1/8
705-55	.0520	7/8	1-7/8	705-21	.1590	2-1/8	3-1/4
705-54	.0550	7/8	1-7/8	705-20	.1610	2-1/8	3-1/4
705-53	.0595	7/8	1-7/8	705-19	.1660	2-1/8	3-1/4
705-1/16	.0625	7/8	1-7/8	705-18	.1695	2-1/8	3-1/4
705-52	.0635	7/8	1-7/8	705-11/64	.1719	2-1/8	3-1/4
705-51	.0670	1	2	705-17	.1730	2-3/16	3-3/8
705-50	.0700	1	2	705-16	.1770	2-3/16	3-3/8
705-49	.0730	1	2	705-15	.1800	2-3/16	3-3/8
705-48	.0760	1	2	705-14	.1820	2-3/16	3-3/8
705-5/64	.0781	1	2	705-13	.1850	2-5/16	3-1/2
705-47	.0785	1	2	705-3/16	.1875	2-5/16	3-1/2
705-46	.0810	1-1/8	2-1/8	705-12	.1890	2-5/16	3-1/2
705-45	.0820	1-1/8	2-1/2	705-11	.1910	2-5/16	3-1/2

<sup>\*</sup>Please specify 405 (bright finish) when ordering

# CHAMPION)

## List No. 705 continued



List No. 405\* continued





EDP No./	Decimal	Flute	Overall	
Diameter	Equivalent	Length	Length	
705-10	.1935	2-7/16	3-5/8	
705-9	.1960	2-7/16	3-5/8	
705-8	.1990	2-7/16	3-5/8	
705-7	.2010	2-7/16	3-5/8	
705-13/64	.2031	2-7/16	3-5/8	
705-6	.2040	2-1/2	3-3/4	
705-5	.2055	2-1/2	3-3/4	
705-4	.2090	2-1/2	3-3/4	
705-3	.2130	2-1/2	3-3/4	
705-7/32	.2188	2-1/2	3-3/4	
705-2	.2210	2-5/8	3-7/8	
705-1	.2280	2-5/8	3-7/8	
705-A	.2340	2-5/8	3-7/8	
705-15/64	.2344	2-5/8	3-7/8	
705-B	.2380	2-3/4	4	
705-C	.2420	2-3/4	4	
705-D	.2460	2-3/4	4	
705-1/4E	.2500	2-3/4	4	
705-F	.2570	2-7/8	4-1/8	
705-G	.2610	2-7/8	4-1/8	
705-17/64	.2656	2-7/8	4-1/8	
705-H	.2660	2-7/8	4-1/8	
705-I	.2720	2-7/8	4-1/8	
705-J	.2770	2-7/8	4-1/8	
705-K	.2810	2-15/16	4-1/4	
705-9/32	.2812	2-15/16	4-1/4	
705-L	.2900	2-15/16	4-1/4	
705-M	.2950	3-1/16	4-3/8	
705-19/64	.2696	3-1/16	4-3/8	
705-N	.3020	3-1/16	4-3/8	
705-15/16	.3125	3-3/16	4-1/2	
705-0	.3160	3-3/16	4-1/2	
705-P	.3230	3-5/16	4-5/8	
705-21/64	.3281	3-5/16	4-5/8	
705-Q	.3320	3-7/16	4-3/4	
705-R	.3390	3-7/16	4-3/4	
705-11/32	.3438	3-7/16	4-3/4	
705-S	.3480	3-1/2	4-7/8	
705-T	.3580	3-1/2	4-7/8	
705-23/64	.3594	3-1/2	4-7/8	
705-U	.3680	3-5/8	5	
705-3/8	.3750	3-5/8	5	

EDP No./	Decimal	Flute	Overall
Diameter	Equivalent	Length	Length
705-V	.3770	3-5/8	5
705-W	.3860	3-3/4	5-1/8
705-25/64	.3906	3-3/4	5-1/8
705-X	.3970	3-3/4	5-1/8
705-Y	.4040	3-7/8	5-1/4
705-13/32	.4062	3-7/8	5-1/4
705-Z	.4130	3-7/8	5-1/4
705-27/64	.4219	3-15/16	5-3/8
705-7/16	.4375	4-1/16	5-1/2
705-29/64	.4531	4-3/16	5-5/8
705-15/32	.4688	4-5/16	5-3/4
705-31/64	.4844	4-3/8	5-7/8
705-1/2	.5000	4-1/2	6
705-33/64**	.5156	4-13/16	6-5/8
705-17/32**	.5312	4-13/16	6-5/8
705-35/64**	.5469	4-13/16	6-5/8
705-9/16**	.5625	4-13/16	6-5/8
705-37/64**	.5781	4-13/16	6-5/8
705-19/32**	.5938	5-3/16	7-1/8
705-39/64**	.6094	5-3/16	7-1/8
705-5/8**	.6250	5-3/16	7-1/8
705-41/64**	.6406	5-3/16	7-1/8
705-21/32**	.6562	5-3/16	7-1/8
705-43/64**	.6719	5-5/8	7-5/8
705-11/16**	.6875	5-5/8	7-5/8

<sup>\*\*</sup>Will not fit 1/2" capacity chucks.
\*\*Available in surface treated black finish only (#705).



<sup>\*</sup>Please specify 405 (bright finish) when ordering



## **General Purpose Jobber Drills**

List No. US5
Straight Shank / 118° Point /
Steam Oxide Treated / HSS

List No. USHD\*
135° Split Point

Description: Designed for general purpose drilling. Surface treated with black oxide for abrasion resistance and improved coolant adherence.

Application: Contractor series jobber drills are recommended for portable drilling of low to medium carbon steels, cast iron and wood.



EDP No./	Decimal	Flute	Overall	EDP No./	Decimal	Flute	Overall
Diameter	Equivalent	Length	Length	Diameter	Equivalent	Length	Length
US5-60	.0400	11/16	1-5/8	US5-20	.1610	2-1/8	3-1/4
US5-59	.0410	11/16	1-5/8	US5-19	.1660	2-1/8	3-1/4
US5-58	.0420	11/16	1-5/8	US5-18	.1695	2-1/8	3-1/4
US5-57	.0430	3/4	1-3/4	US5-11/64	.1719	2-1/8	3-1/4
US5-56	.0465	3/4	1-3/4	US5-17	.1730	2-3/16	3-3/8
US5-55	.0520	7/8	1-7/8	US5-16	.1770	2-3/16	3-3/8
US5-54	.0550	7/8	1-7/8	US5-15	.1800	2-3/16	3-3/8
US5-53	.0595	7/8	1-7/8	US5-14	.1820	2-3/16	3-3/8
US5-1/16	.0625	7/8	1-7/8	US5-13	.1850	2-5/16	3-1/2
US5-52	.0635	7/8	1-7/8	US5-3/16	.1875	2-5/16	3-1/2
US5-51	.0670	1	2	US5-12	.1890	2-5.16	3-1/2
US5-50	.0700	1	2	US5-11	.1910	2-5/16	3-1/2
US5-49	.0730	1	2	US5-10	.1935	2-7/16	3-5/8
US5-48	.0760	1	2	US5-9	.1960	2-7/16	3-5/8
US5-5/64	.0781	1	2	US5-8	.1990	2-7/16	3-5/8
US5-47	.0785	1	2	US5-7	.2010	2-7/16	3-5/8
US5-46	.0810	1-1/8	2-1/8	US5-13/64	.2031	2-7/16	3-5/8
US5-45	.0820	1-1/8	2-1/8	US5-6	.2040	2-1/2	3-3/4
US5-44	.0860	1-1/8	2-1/8	US5-5	.2055	2-1/2	3-3/4
US5-43	.0890	1-1/4	2-1/4	US5-4	.2090	2-1/2	3-3/4
US5-42	.0935	1-1/4	2-1/4	US5-3	.2130	2-1/2	3-3/4
US5-3/32	.0938	1-1/4	2-1/4	US5-7/32	.2188	2-1/2	3-3/4
US5-41	.0960	1-3/8	2-3/8	US5-2	.2210	2-5/8	3-7/8
US5-40	.0980	1-3/8	2-3/8	US5-1	.2280	2-5/8	3-7/8
US5-39	.0995	1-3/8	2-3/8	US5-A	.2340	2-5/8	3-7/8
US5-38	.1015	1-7/16	2-1/2	US5-15/64	.2344	2-5/8	3-7/8
US5-37	.1040	1-7/16	2-1/2	US5-B	.2380	2-3/4	4
US5-36	.1065	1-7/16	2-1/2	US5-C	.2420	2-3/4	4
US5-7/64	.1094	1-1/2	2-5/8	US5-D	.2460	2-3/4	4
US5-35	.1100	1-1/2	2-5/8	US5-1/4E	.2500	2-3/4	4
US5-34	.1110	1-1/2	2-5/8	US5-F	.2570	2-7/8	4-1/8
US5-33	.1130	1-1/2	2-5/8	US5-G	.2610	2-7/8	4-1/8
US5-32	.1160	1-5/8	2-3/4	US5-17/64	.2656	2-7/8	4-1/8
US5-31	.1200	1-5/8	2-3/4	US5-H	.2660	2-7/8	4-1/8
US5-1/8	.1250	1-5/8	2-3/4	US5-I	.2720	2-7/8	4-1/8
US5-30	.1285	1-5/8	2-3/4	US5-J	.2770	2-7/8	4-1/8
US5-29	.1360	1-3/4	2-7/8	US5-K	.2810	2-15/16	4-1/4
US5-28	.1405	1-3/4	2-7/8	US5-9/32	.2812	2-15/16	4-1/4
US5-9/64	.1406	1-3/4	2-7/8	US5-L	.2900	2-15/16	4-1/4
US5-27	.1440	1-7/8	3	US5-M	.2950	3-1/16	4-3/8
US5-26	.1470	1-7/8	3	US5-19/64	.2969	3-1/16	4-3/8
US5-25	.1495	1-7/8	3	US5-N	.3020	3-1/16	4-3/8
US5-24	.1520	2	3-1/8	US5-5/16	.3125	3-3/16	4-1/2
US5-23	.1540	2	3-1/8	US5-0	.3160	3-3/16	4-1/2
US5-5/32	.1562	2	3-1/8	US5-P	.3230	3-5/16	4-5/8
US5-22	.1570	2	3-1/8	US5-21/64	.3281	3-5/16	4-3/8
US5-21	.1590	2-1/8	3-1/4	US5-Q	.3320	3-7/16	4-3/4

# CHAMPION)

# List No. US5 / List No. USHD\* continued

EDP No./ Diameter	Decimal Equivalent	Flute Length	Overall Length
US5-R	.3390	3-7/16	4-3/4
US5-11/32	.3438	3-7/16	3-3/4
US5-S	.3480	3-1/2	4-7/8
US5-T	.3580	3-1/2	4-7/8
US5-23/64	.3594	3-1/2	4-7/8
US5-U	.3680	3-5/8	5
US5-3/8	.3750	3-5/8	5
US5-V	.3770	3-5/8	5
US5-W	.3860	3-3/4	5-1/8
US5-25/64	.3906	3-3/4	5-1/8

EDP No./ Diameter	Decimal Equivalent	Flute Length	Overall Length
US5-X	.3970	3-3/4	5-1/8
US5-Y	.4040	3-7/8	5-1/4
US5-13/32	.4062	3-7/8	5-1/4
US5-Z	.4130	3-7/8	5-1/4
US5-27/64	.4219	3-15/16	5-3/8
US5-7/16	.4375	4-1/16	5-1/2
US5-29/64	.4531	4-3/16	5-5/8
US5-15/32	.4688	4-5/16	5-3/4
US5-31/64	.4844	4-3/8	5-7/8
US5-1/2	.5000	4-1/2	6

<sup>\*</sup>Please specify USHD when ordering split point drills



### **Cobalt Jobber Drills** List No. 705C


Straight Shank / 135° Split Point / Type "J" Gold Oxide Finish / M42 Cobalt HSS





Description: Heavy duty web construction. Manufactured from heat resistant premium cobalt high speed steel. Cobalt drills can maintain their cutting ability at high temperatures and are extremely resistant.

Application: High tensile materials such as high-strength alloy steels, stainless steel, titanium, manganese, steel, armor plate and inconel.



EDP No./ Diameter	Decimal Equivalent	Flute Length	Overall Length
705C-80*	.0135	1/8	3/4
705C-79*	.0145	1/8	3/4
705C-1/64*	.0156	3/16	3/4
705C-78*	.0160	3/16	7/8
705C-77*	.0180	3/16	7/8
705C-76*	.0200	3/16	7/8
705C-75*	.0210	1/4	1
705C-74*	.0225	1/4	1
705C-73*	.0240	5/16	1-1/8
705C-72*	.0250	5/16	1-1/8
705C-71*	.0260	3/8	1-1/4
705C-70*	.0280	3/8	1-1/4
705C-69*	.0292	1/2	1-3/8
705C-68*	.0310	1/2	1-3/8
705C-1/32*	.0312	1/2	1-3/8
705C-67*	.0320	1/2	1-3/8
705C-66*	.0330	1/2	1-3/8
705C-65*	.0350	5/8	1-1/2
705C-64*	.0360	5/8	1-1/2
705C-63*	.0370	5/8	1-1/2
705C-62*	.0380	5/8	1-1/2

<sup>\*</sup> Sizes 53-80 are not split point



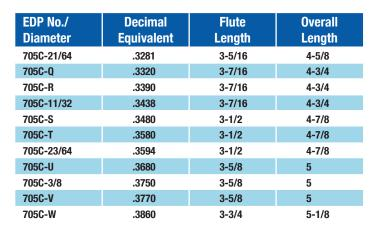




EDP No./	Decimal	Flute	Overall	EDP No./	Decimal	Flute	Overall
Diameter	Equivalent	Length	Length	Diameter	Equivalent	Length	Length
705C-61*	.0390	11/16	1-5/8	705C-22	.1570	2	3-1/8
705C-60*	.0400	11/16	1-5/8	705C-21	.1590	2-1/8	3-1/4
705C-59*	.0410	11/16	1-5/8	705C-20	.1610	2-1/8	3-1/4
705C-58*	.0420	11/16	1-5/8	705C-19	.1660	2-1/8	3-1/4
705C-57*	.0430	3/4	1-3/4	705C-18	.1695	2-1/8	3-1/4
705C-56*	.0465	3/4	1-3/4	705C-11/64	.1719	2-1/8	3-1/4
705C-3/64*	.0469	3/4	1-3/4	705C-17	.1730	2-3/16	3-3/8
705C-55*	.0520	7/8	1-7/8	705C-16	.1770	2-3/16	3-3/8
705C-54*	.0550	7/8	1-7/8	705C-15	.1800	2-3/16	3-3/8
705C-53*	.0595	7/8	1-7/8	705C-14	.1820	2-3/16	3-3/8
705C-1/16	.0625	7/8	1-7/8	705C-13	.1850	2-5/16	3-1/2
705C-52	.0635	7/8	1-7/8	705C-3/16	.1875	2-5/16	3-1/2
705C-51	.0670	1	2	705C-12	.1890	2-5/16	3-1/2
705C-50	.0700	1	2	705C-11	.1910	2-5/16	3-1/2
705C-49	.0730	1	2	705C-10	.1935	2-7/16	3-5/8
705C-48	.0760	1	2	705C-9	.1960	2-7/16	3-5/8
705C-5/64	.0781	1	2	705C-8	.1990	2-7/16	3-5/8
705C-47	.0785	1	2	705C-7	.2010	2-7/16	3-5/8
705C-46	.0810	1-1/8	2-1/8	705C-13/64	.2031	2-7/16	3-5/8
705C-45	.0820	1-1/8	2-1/8	705C-6	.2040	2-1/2	3-3/4
705C-44	.0860	1-1/8	2-1/8	705C-5	.2055	2-1/2	3-3/4
705C-43	.0890	1-1/4	2-1/4	705C-4	.2090	2-1/2	3-3/4
705C-42	.0935	1-1/4	2-1/4	705C-3	.2130	2-1/2	3-3/4
705C-3/32	.0938	1-1/4	2-1/4	705C-7/32	.2188	2-1/2	3-3/4
705C-41	.0960	1-3/8	2-3/8	705C-2	.2210	2-5/8	3-7/8
705C-40	.0980	1-3/8	2-3/8	705C-1	.2280	2-5/8	3-7/8
705C-39	.0995	1-3/8	2-3/8	705C-A	.2340	2-5/8	3-7/8
705C-38	.1015	1-7/16	2-1/2	705C-15/64	.2344	2-5/8	3-7/8
705C-37	.1040	1-7/16	2-1/2	705C-B	.2380	2-3/4	4
705C-36	.1065	1-7/16	2-1/2	705C-C	.2420	2-3/4	4
705C-7/64	.1094	1-1/2	2-5/8	705C-D	.2460	2-3/4	4
705C-35	.1100	1-1/2	2-5/8	705C-1/4E	.2500	2-3/4	4
705C-34	.1110	1-1/2	2-5/8	705C-F	.2570	2-7/8	4-1/8
705C-33	.1130	1-1/2	2-5/8	705C-G	.2610	2-7/8	4-1/8
705C-32	.1160	1-5/8	2-3/4	705C-17/64	.2656	2-7/8	4-1/8
705C-31	.1200	1-5/8	2-3/4	705C-H	.2660	2-7/8	4-1/8
705C-1/8	.1250	1-5/8	2-3/4	705C-I	.2720	2-7/8	4-1/8
705C-30	.1285	1-5/8	2-3/4	705C-J	.2770	2-7/8	4-1/8
705C-29	.1360	1-3/4	2-7/8	705C-K	.2810	2-15/16	4-1/4
705C-28	.1405	1-3/4	2-7/8	705C-9/32	.2812	2-15/16	4-1/4
705C-9/64	.1406	1-3/4	2-7/8	705C-L	.2900	2-15/16	4-1/4
705C-27	.1440	1-7/8	3	705C-M	.2950	3-1/16	4-3/8
705C-26	.1470	1-7/8	3	705C-19/64	.2969	3-1/16	4-3/8
705C-25	.1495	1-7/8	3	705C-N	.3020	3-1/16	4-3/8
705C-24	.1520	2	3-1/8	705C-5/16	.3125	3-3/16	4-1/2
705C-23	.1540	2	3-1/8	705C-0	.3160	3-3/16	4-1/2
705C-5/32	.1562	2	3-1/8	705C-P	.3230	3-5/16	4-5/8



## List No. 705C continued



EDP No./ Diameter	Decimal Equivalent	Flute Length	Overall Length
705C-25/64	.3906	3-3/4	5-1/8
705C-X	.3970	3-3/4	5-1/8
705C-Y	.4040	3-7/8	5-1/4
705C-13/32	.4602	3-7/8	5-1/4
705C-Z	.4130	3-7/8	5-1/4
705C-27/64	.4219	3-15/16	5-3/8
705C-7/16	.4375	4-1/16	5-1/2
705C-29/64	.4531	4-3/16	5-5/8
705C-15/32	.4688	4-5/16	5-3/4
705C-31/64	.4844	4-3/8	5-7/8
705C-1/2	.5000	4-1/2	6



### **Metric Jobber Drills** List No. XL8

Heavy Duty / 135° Split Point / Black & Bright Finish /HSS / NOMO® Surface Treatment



Description: Self-centering 135° split point eliminates the need for center punching or pilot hole drilling. Unique NOMO® treatment maximizes the number of holes per drill.

Application: For high performance portable and fixed drilling. Engineered for use in metalworking industries including machinery repair, steel erection, mining, construction, railway repair, utilities and dockyard maintenance.

EDP No./ Diameter	Decimal Equivalent	Flute Length	Overall Length
XL8-1.0	0.0394	11/16	1-5/8
XL8-1.25	0.0492	7/8	1-7/8
XL8-1.45	0.0571	7/8	1-7/8
XL8-1.5	0.0591	7/8	1-7/8
XL8-1.6	0.0630	7/8	1-7/8
XL8-1.75	0.0689	1	2
XL8-2.0	0.0787	1	2
XL8-2.05	0.0807	1-1/8	2-1/8
XL8-2.3	0.0906	1-1/4	2-1/4
XL8-2.5	0.0984	1-3/8	2-3/8
XL8-2.9	0.1142	1-5/8	2-3/4
XL8-3.0	0.1181	1-5/8	2-3/4
XL8-3.3	0.0787	1	2
XL8-3.5	0.1378	1-3/4	2-7/8
XL8-3.6	0.1417	1-7/8	3
XL8-3.7	0.1457	1-7/8	3
XL8-4.0	0.1575	2-1/8	3-1/4
XL8-4.2	0.1654	2-1/8	3-1/4
XL8-4.5	0.1772	2-3/16	3-3/8
XL8-5.0	0.1969	2-7/16	3-5/8
XL8-5.5	0.2165	2-1/2	3-3/4
XL8-6.0	0.2362	2-3/4	4

EDP No./	Decimal	Flute	Overall
Diameter	Equivalent	Length	Length
XL8-6.5	0.2559	2-7/8	4-1/8
XL8-6.7	0.2638	2-7/8	4-1/8
XL8-6.8	0.2677	2-7/8	4-1/8
XL8-7.0	0.2756	2-7/8	4-1/8
XL8-7.5	0.2953	3-1/16	4-3/8
XL8-8.0	0.3150	3-3/16	4-1/2
XL8-8.5	0.3346	3-7/16	4-3/4
XL8-8.7	0.3524	3-7/16	4-3/4
XL8-9.0	0.3543	3-1/2	4-7/8
XL8-9.5	0.3740	3-5/8	5
XL8-10.0	0.3937	3-3/4	5-1/8
XL8-10.2	0.4016	3-3/4	5-1/8
XL8-10.5	0.4134	3-7/8	5-1/4
XL8-10.8	0.4252	4-1/16	5-1/2
XL8-11.0	0.4331	4-1/16	5-1/2
XL8-11.5	0.4528	4-3/16	5-5/8
XL8-12.0	0.4724	4-3/8	5-7/8
XL8-12.5	0.4921	4-1/2	6
XL8-13.0	0.5118	4-1/2	6

Brute Platinum XL8 are available in cased sets. See page 135



# **Metric Jobber Drills** List No. 708 Straight Shank / 118° Point /

Steam Oxide Surface Treatment / HSS





Description: Designed for general purpose drilling. Surface treated with a black steam oxide finish for abrasion resistance and improved coolant adherence.

Application: For drilling portably and in fixed machinery. For drilling metric holes in machines commonly used in the printing, knitting, woodworking andmetal working industries.

EDP No./ Diameter	Decimal Equivalent	Flute Length	Overall Length	EDP No./ Diameter	Decimal Equivalent	Flute Length	Overall Length
70825	.0098	5/64	3/4	708-2.50	.0984	1-3/8	2-3/8
70830	.0118	3/32	3/4	708-2.60	.1024	1-7/16	2-1/2
70832	.0126	3/32	3/4	708-2.70	.1063	1-7/16	2-1/2
70835	.0138	1/8	3/4	708-2.80	.1102	1-1/2	2-5/8
70838	.0150	3/16	3/4	708-2.90	.1142	1-5/8	2-3/4
70840	.0157	3/16	3/4	708-3.00	.1181	1-5/8	2-3/4
70845	.0177	3/16	7/8	708-3.10	.1220	1-5/8	2-3/4
70850	.0197	3/16	7/8	708-3.20	.1260	1-5/8	2-3/4
70855	.0217	1/4	1	708-3.30	.1299	1-3/4	2-7/8
70860	.0236	5/16	1-1/8	708-3.40	.1339	1-3/4	2-7/8
70865	.0256	3/8	1-1/4	708-3.50	.1378	1-3/4	2-7/8
70870	.0276	3/8	1-1/4	708-3.60	.1417	1-7/8	3
70875	.0295	1/2	1-3/8	708-3.70	.1457	1-7/8	3
708-80	.0315	1/2	1-3/8	708-3.80	.1496	1-7/8	3
70885	.0335	5/8	1-1/2	708-3.90	.1535	2	3-1/8
70890	.0354	5/8	1-1/2	708-4.00	.1575	2-1/8	3-1/4
70895	.0374	5/8	1-1/2	708-4.10	.1614	2-1/8	3-1/4
708-1.00	.0394	11/16	1-5/8	708-4.20	.1654	2-1/8	3-1/4
7081.05	.0413	11/16	1-5/8	708-4.30	.1693	2-1/8	3-1/4
708-1.10	.0433	3/4	1-3/4	708-4.40	.1732	2-3/16	3-3/8
708-1.15	.0453	3/4	1-3/4	708-4.50	.1772	2-3/16	3-3/8
708-1.20	.0472	7/8	1-7/8	708-4.60	.1811	2-3/16	3-3/8
708-1.25	.0492	7/8	1-7/8	708-4.70	.1850	2-5/16	3-1/2
708-1.30	.0512	7/8	1-7/8	708-4.80	.1890	2-5/16	3-1/2
708-1.35	.0531	7/8	1-7/8	708-4.90	.1929	2-7/16	3-5/8
708-1.40	.0551	7/8	1-7/8	708-5.00	.1969	2-7/16	3-5/8
708-1.45	.0571	7/8	1-7/8	708-5.10	.2008	2-7/16	3-5/8
708-1.50	.0591	7/8	1-7/8	708-5.20	.2047	2-1/2	3-3/4
708-1.55	.0610	7/8	1-7/8	708-5.30	.2087	2-1/2	3-3/4
708-1.60	.0630	7/8	1-7/8	708-5.40	.2126	2-1/2	3-3/4
708-1.65	.0650	1	2	708-5.50	.2165	2-1/2	3-3/4
708-1.70	.0669	1	2	708-5.60	.2205	2-5/8	3-7/8
708-1.75	.0689	1	2	708-5.70	.2244	2-5/8	3-7/8
708-1.70	.0709	1	2	708-5.80	.2283	2-5/8	3-7/8
708-1.85	.0782	1	2	708-5.90	.2323	2-5/8	3-7/8
708-1.90	.0748	1	2	708-6.00	.2362	2-3/4	4
708-1.95	.0768	1	2	708-6.10	.2402	2-3/4	4
708-2.00	.0787	1	2	708-6.20	.2441	2-3/4	4
708-2.05	.0807	1-1/8	2-1/8	708-6.30	.2480	2-3/4	4
708-2.10	.0827	1-1/8	2-1/8	708-6.40	.2520	2-7/8	4-1/8
708-2.15	.0846	1-1/8	2-1/8	708-6.50	.2559	2-7/8	4-1/8
708-2.10	.0866	1-1/4	2-1/4	708-6.60	.2598	2-7/8	4-1/8
708-2.25	.0886	1-1/4	2-1/4	708-6.70	.2638	2-7/8	4-1/8
708-2.30	.0906	1-1/4	2-1/4	708-6.80	.2677	2-7/8	4-1/8
708-2.35	.0925	1-1/4	2-1/4	708-6.90	.2717	2-7/8	4-1/8
	いづとり	1-1/4	4-1/4	7 00-0.30	.2/1/	4-1/0	4-1/0
708-2.40	.0945	1-3/8	2-3/8	708-7.00	.2756	2-7/8	4-1/8

Note: Metric drills 13mm and larger will not fit into 1/2" drill chucks.





### **Metric Jobber Drills** List No. 708

Straight Shank / 118° Point /
Steam Oxide Surface Treatment / HSS





Description: Designed for general purpose drilling. Surface treated with a black steam oxide finish for abrasion resistance and improved coolant adherence.

Application: For drilling portably and in fixed machinery. For drilling metric holes in machines commonly used in the printing, knitting, woodworking andmetal working industries.

EDP No./	Decimal	Flute	Overall	EDP No./	Decimal	Flute	Overall
Diameter	Equivalent	Length	Length	Diameter	Equivalent	Length	Length
70825	.0098	5/64	3/4	708-2.50	.0984	1-3/8	2-3/8
70830	.0118	3/32	3/4	708-2.60	.1024	1-7/16	2-1/2
70832	.0126	3/32	3/4	708-2.70	.1063	1-7/16	2-1/2
70835	.0138	1/8	3/4	708-2.80	.1102	1-1/2	2-5/8
70840	.0157	3/16	3/4	708-2.90	.1142	1-5/8	2-3/4
70845	.0177	3/16	7/8	708-3.00	.1181	1-5/8	2-3/4
70850	.0197	3/16	7/8	708-3.10	.1220	1-5/8	2-3/4
70855	.0217	1/4	1	708-3.20	.1260	1-5/8	2-3/4
70860	.0236	5/16	1-1/8	708-3.30	.1299	1-3/4	2-7/8
70865	.0256	3/8	1-1/4	708-3.40	.1339	1-3/4	2-7/8
70870	.0276	3/8	1-1/4	708-3.50	.1378	1-3/4	2-7/8
70875	.0295	1/2	1-3/8	708-3.60	.1417	1-7/8	3
708-80	.0315	1/2	1-3/8	708-3.70	.1457	1-7/8	3
70885	.0335	5/8	1-1/2	708-3.80	.1496	1-7/8	3
70890	.0354	5/8	1-1/2	708-3.90	.1535	2	3-1/8
70895	.0374	5/8	1-1/2	708-4.00	.1575	2-1/8	3-1/4
708-1.00	.0394	11/16	1-5/8	708-4.10	.1614	2-1/8	3-1/4
7081.05	.0413	11/16	1-5/8	708-4.20	.1654	2-1/8	3-1/4
708-1.10	.0433	3/4	1-3/4	708-4.30	.1693	2-1/8	3-1/4
708-1.15	.0453	3/4	1-3/4	708-4.40	.1732	2-3/16	3-3/8
708-1.20	.0472	7/8	1-7/8	708-4.50	.1772	2-3/16	3-3/8
708-1.25	.0492	7/8	1-7/8	708-4.60	.1811	2-3/16	3-3/8
708-1.30	.0512	7/8	1-7/8	708-4.70	.1850	2-5/16	3-1/2
708-1.35	.0531	7/8	1-7/8	708-4.80	.1890	2-5/16	3-1/2
708-1.40	.0551	7/8	1-7/8	708-4.90	.1929	2-7/16	3-5/8
708-1.45	.0571	7/8	1-7/8	708-5.00	.1969	2-7/16	3-5/8
708-1.50	.0591	7/8	1-7/8	708-5.10	.2008	2-7/16	3-5/8
708-1.55	.0610	7/8	1-7/8	708-5.20	.2047	2-1/2	3-3/4
708-1.60	.0630	7/8	1-7/8	708-5.30	.2087	2-1/2	3-3/4
708-1.65	.0650	1	2	708-5.40	.2126	2-1/2	3-3/4
708-1.70	.0669	1	2	708-5.50	.2165	2-1/2	3-3/4
708-1.75	.0689	1	2	708-5.60	.2205	2-5/8	3-7/8
708-1.80	.0709	1	2	708-5.70	.2244	2-5/8	3-7/8
708-1.85	.0782	1	2	708-5.80	.2283	2-5/8	3-7/8
708-1.90	.0748	1	2	708-5.90	.2323	2-5/8	3-7/8
708-1.95	.0768	1	2	708-6.00	.2362	2-3/4	4
708-2.00	.0787	1	2	708-6.10	.2402	2-3/4	4
708-2.05	.0807	1-1/8	2-1/8	708-6.20	.2441	2-3/4	4
708-2.10	.0827	1-1/8	2-1/8	708-6.30	.2480	2-3/4	4
708-2.15	.0846	1-1/8	2-1/8	708-6.40	.2520	2-7/8	4-1/8
708-2.10	.0866	1-1/4	2-1/4	708-6.50	.2559	2-7/8	4-1/8
708-2.25	.0886	1-1/4	2-1/4	708-6.60	.2598	2-7/8	4-1/8
708-2.23	.0906	1-1/4	2-1/4	708-6.70	.2638	2-7/8	4-1/8
708-2.35	.0925	1-1/4	2-1/4	708-6.80	.2677	2-7/8	4-1/8
708-2.40	.0945	1-1/4	2-3/8	708-6.90	.2717	2-7/8	4-1/8
706-2.40 708-2.45	.0945	1-3/8	2-3/8	708-7.00	.2756	2-7/8	4-1/8
100-2.40	.0900	1-3/0	2-3/0	708-7.00 708-7.10	.2795	2-1/8	4-1/8 4-1/4

Note: Metric drills 13mm and larger will not fit into 1/2" drill chucks.





## List No. 708 continued

EDP No./	Decimal	Flute	Overall
Diameter	Equivalent	Length	Length
708-7.20	.2835	2-15/16	4-1/4
708-7.30	.2874	2-15/16	4-1/4
708-7.40	.2913	3-1/16	4-3/8
708-7.50	.2953	3-1/16	4-3/8
708-7.60	.2992	3-1/16	4-3/8
708-7.70	.3031	3-3/16	4-1/2
708-7.80	.3071	3-3/16	4-1/2
708-7.90	.3110	3-3/16	4-1/2
708-8.00	.3150	3-3/16	4-1/2
708-8.10	.3189	3-5/16	4-5/8
708-8.20	.3228	3-5/16	4-5/8
708-8.30	.3268	3-5/16	4-5/8
708-8.40	.3307	3-7/16	4-3/4
708-8.50	.3346	3-7/16	4-3/4
708-8.60	.3386	3-7/16	4-3/4
708-8.70	.3425	3-7/16	4-3/4
708-8.80	.3465	3-1/2	4-7/8
708-8.90	.3504	3-1/2	4-7/8
708-9.00	.3543	3-1/2	4-7/8
708-9.10	.3583	3-1/2	4-7/8
708-9.20	.3622	3-5/8	5
708-9.30	.3661	3-5/8	5
708-9.40	.3701	3-5/8	5

Diameter         Equivalent         Length         Length           708-9.50         .3740         3-5/8         5           708-9.60         .3780         3-3/4         5-1/8           708-9.70         .3819         3-3/4         5-1/8           708-9.80         .3858         3-3/4         5-1/8           708-9.90         .3898         3-3/4         5-1/8           708-10.00         .3937         3-3/4         5-1/8           708-10.20         .4016         3-3/4         5-1/8           708-10.50         .4134         3-7/8         5-1/4           708-10.50         .4134         3-7/8         5-1/4           708-10.80         .4252         4-1/16         5-1/2           708-11.00         .4331         4-1/16         5-1/2           708-11.20         .4409         4-1/16         5-1/2           708-11.50         .4528         4-3/16         5-5/8           708-11.80         .4646         4-3/8         5-3/4           708-12.20         .4803         4-3/8         5-7/8           708-12.50         .4921         4-1/2         6           708-12.80         .5039         4-1/2 <t< th=""><th>EDP No./</th><th>Decimal</th><th>Flute</th><th>Overall</th></t<>	EDP No./	Decimal	Flute	Overall
708-9.50         .3740         3-5/8         5           708-9.60         .3780         3-3/4         5-1/8           708-9.70         .3819         3-3/4         5-1/8           708-9.80         .3858         3-3/4         5-1/8           708-9.90         .3898         3-3/4         5-1/8           708-10.00         .3937         3-3/4         5-1/8           708-10.20         .4016         3-3/4         5-1/8           708-10.20         .4016         3-3/4         5-1/8           708-10.50         .4134         3-7/8         5-1/4           708-10.80         .4252         4-1/16         5-1/2           708-11.00         .4331         4-1/16         5-1/2           708-11.20         .4409         4-1/16         5-1/2           708-11.50         .4528         4-3/16         5-5/8           708-11.80         .4646         4-3/8         5-3/4           708-12.00         .4724         4-3/8         5-7/8           708-12.20         .4803         4-3/8         5-7/8           708-12.80         .5039         4-1/2         6           708-13.00*         .5118         4-1/2         6 </th <th></th> <th></th> <th></th> <th></th>				
708-9.60         .3780         3-3/4         5-1/8           708-9.70         .3819         3-3/4         5-1/8           708-9.80         .3858         3-3/4         5-1/8           708-9.90         .3898         3-3/4         5-1/8           708-10.00         .3937         3-3/4         5-1/8           708-10.20         .4016         3-3/4         5-1/8           708-10.20         .4016         3-3/4         5-1/8           708-10.50         .4134         3-7/8         5-1/4           708-10.80         .4252         4-1/16         5-1/2           708-11.00         .4331         4-1/16         5-1/2           708-11.20         .4409         4-1/16         5-1/2           708-11.50         .4528         4-3/16         5-5/8           708-11.80         .4646         4-3/8         5-3/4           708-12.00         .4724         4-3/8         5-7/8           708-12.20         .4803         4-3/8         5-7/8           708-12.80         .5039         4-1/2         6           708-13.00*         .5118         4-1/2         6           708-14.00*         .5512         4-13/16 <td< td=""><td>Diameter</td><td>Equivalent</td><td>Length</td><td>Length</td></td<>	Diameter	Equivalent	Length	Length
708-9.70         .3819         3-3/4         5-1/8           708-9.80         .3858         3-3/4         5-1/8           708-9.90         .3898         3-3/4         5-1/8           708-10.00         .3937         3-3/4         5-1/8           708-10.20         .4016         3-3/4         5-1/8           708-10.50         .4134         3-7/8         5-1/4           708-10.80         .4252         4-1/16         5-1/2           708-11.00         .4331         4-1/16         5-1/2           708-11.20         .4409         4-1/16         5-1/2           708-11.20         .4409         4-1/16         5-5/8           708-11.80         .4646         4-3/8         5-3/4           708-12.00         .4724         4-3/8         5-7/8           708-12.20         .4803         4-3/8         5-7/8           708-12.50         .4921         4-1/2         6           708-12.80         .5039         4-1/2         6           708-13.00*         .5118         4-1/2         6           708-14.00*         .5512         4-13/16         6-5/8           708-15.50*         .6102         5-3/16	708-9.50	.3740	3-5/8	5
708-9.80         .3858         3-3/4         5-1/8           708-9.90         .3898         3-3/4         5-1/8           708-10.00         .3937         3-3/4         5-1/8           708-10.20         .4016         3-3/4         5-1/8           708-10.50         .4134         3-7/8         5-1/4           708-10.80         .4252         4-1/16         5-1/2           708-11.00         .4331         4-1/16         5-1/2           708-11.20         .4409         4-1/16         5-1/2           708-11.50         .4528         4-3/16         5-5/8           708-11.80         .4646         4-3/8         5-3/4           708-12.00         .4724         4-3/8         5-7/8           708-12.20         .4803         4-3/8         5-7/8           708-12.50         .4921         4-1/2         6           708-12.80         .5039         4-1/2         6           708-13.00*         .5118         4-1/2         6           708-14.00*         .5512         4-13/16         6-5/8           708-15.50*         .6102         5-3/16         7-1/8	708-9.60	.3780	3-3/4	5-1/8
708-9.90         .3898         3-3/4         5-1/8           708-10.00         .3937         3-3/4         5-1/8           708-10.20         .4016         3-3/4         5-1/8           708-10.50         .4134         3-7/8         5-1/4           708-10.80         .4252         4-1/16         5-1/2           708-11.00         .4331         4-1/16         5-1/2           708-11.20         .4409         4-1/16         5-1/2           708-11.50         .4528         4-3/16         5-5/8           708-11.80         .4646         4-3/8         5-3/4           708-12.00         .4724         4-3/8         5-7/8           708-12.20         .4803         4-3/8         5-7/8           708-12.50         .4921         4-1/2         6           708-12.80         .5039         4-1/2         6           708-13.00*         .5118         4-1/2         6           708-14.00*         .5512         4-13/16         6-5/8           708-15.50*         .6102         5-3/16         7-1/8	708-9.70	.3819	3-3/4	5-1/8
708-10.00         .3937         3-3/4         5-1/8           708-10.20         .4016         3-3/4         5-1/8           708-10.50         .4134         3-7/8         5-1/4           708-10.80         .4252         4-1/16         5-1/2           708-11.00         .4331         4-1/16         5-1/2           708-11.20         .4409         4-1/16         5-1/2           708-11.50         .4528         4-3/16         5-5/8           708-11.80         .4646         4-3/8         5-3/4           708-12.00         .4724         4-3/8         5-7/8           708-12.20         .4803         4-3/8         5-7/8           708-12.50         .4921         4-1/2         6           708-12.80         .5039         4-1/2         6           708-13.00*         .5118         4-1/2         6           708-14.00*         .5512         4-13/16         6-5/8           708-15.50*         .6102         5-3/16         7-1/8	708-9.80	.3858	3-3/4	5-1/8
708-10.20         .4016         3-3/4         5-1/8           708-10.50         .4134         3-7/8         5-1/4           708-10.80         .4252         4-1/16         5-1/2           708-11.00         .4331         4-1/16         5-1/2           708-11.20         .4409         4-1/16         5-1/2           708-11.50         .4528         4-3/16         5-5/8           708-11.80         .4646         4-3/8         5-3/4           708-12.00         .4724         4-3/8         5-7/8           708-12.20         .4803         4-3/8         5-7/8           708-12.50         .4921         4-1/2         6           708-12.80         .5039         4-1/2         6           708-13.00*         .5118         4-1/2         6           708-14.00*         .5512         4-13/16         6-5/8           708-15.50*         .6102         5-3/16         7-1/8	708-9.90	.3898	3-3/4	5-1/8
708-10.50         .4134         3-7/8         5-1/4           708-10.80         .4252         4-1/16         5-1/2           708-11.00         .4331         4-1/16         5-1/2           708-11.20         .4409         4-1/16         5-1/2           708-11.50         .4528         4-3/16         5-5/8           708-11.80         .4646         4-3/8         5-3/4           708-12.00         .4724         4-3/8         5-7/8           708-12.20         .4803         4-3/8         5-7/8           708-12.50         .4921         4-1/2         6           708-12.80         .5039         4-1/2         6           708-13.00*         .5118         4-1/2         6           708-14.00*         .5512         4-13/16         6-5/8           708-15.50*         .6102         5-3/16         7-1/8	708-10.00	.3937	3-3/4	5-1/8
708-10.80         .4252         4-1/16         5-1/2           708-11.00         .4331         4-1/16         5-1/2           708-11.20         .4409         4-1/16         5-1/2           708-11.50         .4528         4-3/16         5-5/8           708-11.80         .4646         4-3/8         5-3/4           708-12.00         .4724         4-3/8         5-7/8           708-12.20         .4803         4-3/8         5-7/8           708-12.50         .4921         4-1/2         6           708-12.80         .5039         4-1/2         6           708-13.00*         .5118         4-1/2         6           708-14.00*         .5512         4-13/16         6-5/8           708-15.50*         .6102         5-3/16         7-1/8	708-10.20	.4016	3-3/4	5-1/8
708-11.00         .4331         4-1/16         5-1/2           708-11.20         .4409         4-1/16         5-1/2           708-11.50         .4528         4-3/16         5-5/8           708-11.80         .4646         4-3/8         5-3/4           708-12.00         .4724         4-3/8         5-7/8           708-12.20         .4803         4-3/8         5-7/8           708-12.50         .4921         4-1/2         6           708-12.80         .5039         4-1/2         6           708-13.00*         .5118         4-1/2         6           708-14.00*         .5512         4-13/16         6-5/8           708-15.50*         .6102         5-3/16         7-1/8	708-10.50	.4134	3-7/8	5-1/4
708-11.20       .4409       4-1/16       5-1/2         708-11.50       .4528       4-3/16       5-5/8         708-11.80       .4646       4-3/8       5-3/4         708-12.00       .4724       4-3/8       5-7/8         708-12.20       .4803       4-3/8       5-7/8         708-12.50       .4921       4-1/2       6         708-12.80       .5039       4-1/2       6         708-13.00*       .5118       4-1/2       6         708-14.00*       .5512       4-13/16       6-5/8         708-15.50*       .6102       5-3/16       7-1/8	708-10.80	.4252	4-1/16	5-1/2
708-11.50     .4528     4-3/16     5-5/8       708-11.80     .4646     4-3/8     5-3/4       708-12.00     .4724     4-3/8     5-7/8       708-12.20     .4803     4-3/8     5-7/8       708-12.50     .4921     4-1/2     6       708-12.80     .5039     4-1/2     6       708-13.00*     .5118     4-1/2     6       708-14.00*     .5512     4-13/16     6-5/8       708-15.50*     .6102     5-3/16     7-1/8	708-11.00	.4331	4-1/16	5-1/2
708-11.80	708-11.20	.4409	4-1/16	5-1/2
708-12.00     .4724     4-3/8     5-7/8       708-12.20     .4803     4-3/8     5-7/8       708-12.50     .4921     4-1/2     6       708-12.80     .5039     4-1/2     6       708-13.00*     .5118     4-1/2     6       708-14.00*     .5512     4-13/16     6-5/8       708-15.50*     .6102     5-3/16     7-1/8	708-11.50	.4528	4-3/16	5-5/8
708-12.20	708-11.80	.4646	4-3/8	5-3/4
708-12.50     .4921     4-1/2     6       708-12.80     .5039     4-1/2     6       708-13.00*     .5118     4-1/2     6       708-14.00*     .5512     4-13/16     6-5/8       708-15.50*     .6102     5-3/16     7-1/8	708-12.00	.4724	4-3/8	5-7/8
708-12.80 .5039 4-1/2 6 708-13.00* .5118 4-1/2 6 708-14.00* .5512 4-13/16 6-5/8 708-15.50* .6102 5-3/16 7-1/8	708-12.20	.4803	4-3/8	5-7/8
708-13.00*     .5118     4-1/2     6       708-14.00*     .5512     4-13/16     6-5/8       708-15.50*     .6102     5-3/16     7-1/8	708-12.50	.4921	4-1/2	6
708-14.00* .5512 4-13/16 6-5/8 708-15.50* .6102 5-3/16 7-1/8	708-12.80	.5039	4-1/2	6
708-15.50* .6102 5-3/16 7-1/8	708-13.00*	.5118	4-1/2	6
10102	708-14.00*	.5512	4-13/16	6-5/8
708-16.50* .6496 5-3/16 7-1/8	708-15.50*	.6102	5-3/16	7-1/8
	708-16.50*	.6496	5-3/16	7-1/8
708-17.50* .6890 5-5/8 7-5/8	708-17.50*	.6890	5-5/8	7-5/8

Note: Metric drills larger than 13mm will not fit into 1/2" drill chucks.



### BruteLube Cutting Fluid & Wax List No. XLUB

Description: Multi-purpose cutting and tapping fluid specially formulated to extend tool life and reduce chip welding. Provides a precision finish with closer tolerances on finished work. Complies with OSHA regulations and contains no 1,1,1 Trichloroethane. Formulated to cling to tools for a continuous shield against friction and heat.

**List No. XLUB-WAX**Description: Formulated to extend tool life, reduce chip welding and clings to the tool at any angle, including overhead operations. Continuous shield against friction and heat, reducing tool costs and work piece scrap. Provides a close tolerance precision finish. Effective on stainless steel, aluminum, and exotic alloys.

Improves cutting tool performance and tool life when drilling, reaming and threading. Apply directly to cutting tools and work piece surfaces.



EDP No.	Description
XLUB4	4 oz.
XLUB16	16 oz.
XLUB128	1 gallon
XLUB-WAX-2	2 oz.
XLUB-WAX-16	16 oz.
XLUB-STICK-16	16 oz.

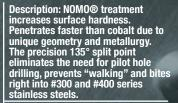
See pages 155-156 for BruteLube Material Safety Data Sheets



# **Left Hand Jobber Drills** List No. XL5LH

Straight Shank / 135° Split Point / Heavy Duty NOMO® Surface Treatment / HSS





Application: Portable drilling of stainless steel, titanium alloys and other hard to drill materials.


EDP No./ Diameter	Decimal Equivalent	Flute Length	Overall Length
XL5LH-5/64	.0781	1	2
XL5LH-7/64	.1094	1-1/2	2-5/8
XL5LH-5/32	.1562	2	3-1/8
XL5LH-1/4	.2500	2-3/4	4
XL5LH-19/64	.2969	3-1/16	4-3/8

Designed for use in left hand rotation multiple spindle, gear driven drilling heads, screw machine operations, lathes and any machinery with a left hand rotation.

Left hand drills are also commonly used for drilling out broken or frozen bolts.



All sizes available as part of an iPac screw extractor and left hand drill combination pack.





# **Left Hand Jobber Drills**

List No. 705LH

Straight Shank / 118° Point / Bright Finish / HSS





Description: For use in left hand rotation multiple spindle, gear driven drilling heads, screw machine operations and lathes.

EDP No./ Diameter	Decimal Equivalent	Flute Length	Overall Length	EDP No./ Diameter	Decimal Equivalent	Flute Length	Overall Length
705LH-1/16	.0625	7/8	1-7/8	705LH-19/64	.2969	3-1/16	4-3/8
705LH-5/64	.0781	1	2	705LH-5/16	.3125	3-3/16	4-1/2
705LH-3/32	.0938	1-1/4	2-1/4	705LH-21/64	.3281	3-5/16	4-5/8
705LH-7/64	.1094	1-1/2	2-5/8	705LH-11/32	.3438	3-7/16	4-3/4
705LH-1/8	.1250	1-5/8	2-3/4	705LH-23/64	.3594	3-1/2	4-7/8
705LH-9/64	.1406	1-3/4	2-7/8	705LH-3/8	.3750	3-5/8	5
705LH-5/32	.1562	2	3-1/8	705LH-25/64	.3906	3-3/4	5-1/8
705LH-11/64	.1719	2-1/8	3-1/4	705LH-13/32	.4062	3-7/8	5-1/4
705LH-3/16	.1875	2-5/16	3-1/2	705LH-27/64	.4219	3-15/16	5-3/8
705LH-13/64	.2031	2-7/16	3-5/8	705LH-7/16	.4375	4-1/16	5-1/2
705LH-7/32	.2188	2-1/2	3-3/4	705LH-29/64	.4531	4-3/16	5-5/8
705LH-15/64	.2344	2-5/8	3-7/8	705LH-15/32	.4688	4-5/16	5-3/4
705LH-1/4	.2500	2-3/4	4	705LH-31/64	.4844	4-3/8	5-7/8
705LH-17/64	.2656	2-7/8	4-1/8	705LH-1/2	.5000	4-1/2	6
705I H-9/32	2812	2-15/16	4-1/4				



### **Mechanics Length Drills** List No. XL28

Self Centering 135° Split Point / Flatted Shanks NOMO® Surface Treatment / HSS



Description: Strong, rigid overall length. Heavy duty 135° split point forself-centering and quick penetration. Heavy duty web geometry provides added rigidity. The three flatted shank design ensures positive grip in keyless drill chucks.

Application: Ideal for the aircraft industry. Used for the drilling of high tensile martensitic stainless steels, titanium alloys and hard steel.



XL28 red	HOOR O	voralle	math fo	r avtra c	tronath
ALZO ICU	шьси и	veranie		i caua s	испиш

EDP No./ Diameter	Decimal Equivalent	Flute Length	Overall Length
XL28-1/16**	.0625	7/8	1-7/8
XL28-5/64**	.0781	1	2
XL28-3/32**	.0938	1-1/4	2-1/4
XL28-7/64**	.1094	1-5/16	2-3/8
XL28-1/8**	.1250	1-7/16	2-1/2

Note: 3/16 - 1/2" have 3 flats; 3/8 -1/2" have 3/8" shanks

EDP No./	Decimal	Flute	Overall
Diameter	Equivalent	Length	Length
XL28-9/64**	.1406	1-9/16	2-5/8
XL28-5/32**	.1562	1-11/16	2-3/4
XL28-11/64*	.1719	1-13/16	2-7/8
XL28-3/16*	.1875	1-7/8	3
XL28-13/64*	.2031	1-15/16	3-1/8
XL28-7/32*	.2188	2	3-1/4
XL28-15/64*	.2344	2-1/16	3-3/8
XL28-1/4*	.2500	2	3-1/2
XL28-17/64*	.2656	2-1/8	3-5/8
XL28-9/32*	.2812	2-1/4	3-3/4
XL28-19/64*	.2969	2-3/8	3-7/8
XL28-5/16*	.3125	2-1/2	4
XL28-21/64*	.3281	2-9/16	4-1/16
XL28-11/32*	.3438	2-5/8	4-1/8
XL28-23/64*	.3594	2-11/16	4-3/16
XL28-3/8*	.3750	2-11/16	4-1/4
XL28-25/64*	.3906	2-3/4	4-5/16
XL28-13/32*	.4062	2-13/16	4-3/8
XL28-27/64*	.4219	2-7/8	4-7/16
XL28-7/16*	.4375	2-15/16	4-1/2
XL28-29/64*	.4531	3	4-5/8
XL28-15/32*	.4688	3-1/8	4-3/4
XL28-31/64*	.4844	3-1/4	4-7/8
XL28-1/2*	.5000	3-3/8	5



- \*\* Available in iPac twin pack
- \* Available in iPac



### **Mechanics Length Drills** List No. XM28

Self Centering 135° Split Point / 3-Flats Straight Shank / NOMO® Surface Treatment



Description: Strong, rigid overall length. Heavy duty 135° split point for self centering and quick penetration. Heavy duty web geometry provides added rigidity.

Application: Ideal for the aircraft industry. Used for the drilling of high tensile martensitic stainless steels, titanium alloys and hard steel.

EDP No./ Diameter	Decimal Equivalent	Flute Length	Overall Length
XM28-25/64	.3906	2-3/4	4-5/16
XM28-13/32	.4062	2-13/16	4-3/8
XM28-27/64	.4219	2-7/8	4-7/16
XM28-7/16	4375	2-15/16	4-1/2

EDP No./	Decimal	Flute	Overall
Diameter	Equivalent	Length	Length
XM28-29/64	.4531	3	4-5/8
XM28-15/32	.4688	3-1/8	4-3/4
XM28-31/64	.4844	3-1/4	4/7/8
XM28-1/2	.5000	3-3/8	5



### 3/8" Shank Drills List No. XL38


Heavy Duty / Black & Bright Finish / NOMO® Surface Treatment / 135° Split Point / HSS





Description: 135° self piloting split point to reduce drill "walking" when starting a hole, while the tapered web promotes faster penetration with less force. NOMO® treatment penetrates the surface of the drill, increasing hardness, durability and

Application: Steel erection, mining, heavy construction. Used in a wide range of manufacturing plants, vehicle, railway and dockyard maintenance. Drill stainless steel, titanium alloys and other hard to drill



EDP No./ Diameter	Decimal Equivalent	Flute Length	Overall Length
XL38-25/64	.3906	3-3/4	5-1/8
XL38-13/32	.4062	3-7/8	5-1/4
XL38-27/64	.4219	3-15/16	5-3/8
XL38-7/16	.4375	4-1/16	5-1/2
XL38-29/64	.4531	4-3/16	5-5/8
XL38-15/32	.4688	4-5/16	5-3/4
XL38-31/64	.4844	4-3/8	5-7/8
XL38-1/2	.5000	4-1/2	6



## Black Gold® 3/8" Shank Drills

List No. XG38 Heavy Duty / Black & Gold Surface Treatment / 135° Split Point / HSS





**Description: Outperforms ordinary** jobber drills by penetrating faster and lasting longer. Functional

and gold surface treatment holds lubricants for smoother drilling. Meets NAS 907B aircraft

Application: Ideal for 3/8" cordless drills.

EDP No./ Diameter	Decimal Equivalent	Flute Length	Overall Length
XG38-25/64	.3906	3-3/4	5-1/8
XG38-13/32	.4062	3-7/8	5-1/4
XG38-27/64	.4219	3-15/16	5-3/8
XG38-7/16	.4375	4-1/16	5-1/2
XG38-29/64	.4531	4-3/16	5-5/8
XG38-15/32	.4688	4-5/16	5-3/4
XG38-31/64	.4844	4-3/8	5-7/8
XG38-1/2	.5000	4-1/2	6

3/8" reduced shanks make these drills ideal for high performance

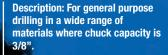
cordless drilling where the chuck capacity is limited to 3/8".





# **3/8" Shank Jobber Drills**List No. 738

118° Point / Black Oxide Treated / HSS



Application: Low carbon steels, steel drop forgings and grey cast iron

118°	

EDP No./ Diameter	Decimal Equivalent	Flute Length	Overall Length	EDP No./ Diameter	Decimal Equivalent	Flute Length	Overall Length
738-25/64	.3906	3-1/4	5-1/8	738-1/2	.5000	4-1/2	6
738-13/32	.4062	3-7/8	5-1/4	738-17/32	.5312	4-13/16	6-5/8
738-27/64	.4219	3-15/16	5-3/8	738-9/16	.5625	4-13/16	6-5/8
738-7/16	.4375	4-1/16	5-1/2	738-19/32	.5938	5-3/16	7-1/8
738-29/64	.4531	4-3/16	5-5/8	738-5/8	.6250	5-3/16	7-1/8
738-15/32	.4687	4-5/16	5-3/4	738-21/32	.6562	5-3/16	7-1/8
738-31/64	.4844	4-3/8	5-7/8	738-11/16	.6875	5-5/8	7-5/8



### 1/4" Shank Drills List No. CS14

118° Point / Intermediate Length / Black Oxide Treated / HSS



Description: Short rigid drill with 1/4" shank.

Application: Popular in the electrical trade. Ideal for sheet metal, mild steel, aluminum and wood.

1/4" reduced shanks are ideal for portable drilling of sheet metal and other thin materials where chuck capacity is limited.

EDP No./	Decimal	Flute	Overall
Diameter	Equivalent	Length	Length
CS14-9/32	.2812	1-5/8	4
CS14-5/16	.3125	2	4
CS14-3/8	.3750	2	4
CS14-7/16	.4375	2	4
CS14-1/2	.5000	2	4



# **Silver & Deming Drills** List No. XL12

1/2" Flatted Reduced Shanks / Heavy Duty / 118° Split Point / HSS



Description: Heavy duty split point for self centering and easy penetration. Suitable for portable drilling and drill presses where maximum chuck capacity is 1/2".

Application: Used extensively


maintenance departments, machine shops, body shops

EDP No./ Diameter	Decimal Equivalent	Flute Length	Overall Length
XL12-33/64	.5156	3-1/8	6
XL12-17/32	.5312	3-1/8	6
XL12-35/64	.5469	3-1/8	6
XL12-9/16	.5625	3-1/8	6
XL12-37/64	.5781	3-1/8	6
XL12-19/32	.5938	3-1/8	6
XL12-39/64	.6094	3-1/8	6
XL12-5/8	.6250	3-1/8	6
XL12-41/64	.6406	3-1/8	6
XL12-21/32	.6562	3-1/8	6
XL12-43/64	.6719	3-1/8	6
XL12-11/16	.6875	3-1/8	6
XL12-45/64	.7031	3-1/8	6



EDP No./	Decimal	Flute	Overall
Diameter	Equivalent	Length	Length
XL12-23/32	.7188	3-1/8	6
XL12-47/64	.7344	3-1/8	6
XL12-3/4	.7500	3-1/8	6
XL12-49/64	.7656	3-1/8	6
XL12-25/32	.7812	3-1/8	6
XL12-51/64	.7969	3-1/8	6
XL12-13/16	.8125	3-1/8	6
XL12-53/64	.8281	3-1/8	6
XL12-27/32	.8438	3-1/8	6
XL12-55/64	.8594	3-1/8	6
XL12-7/8	.8750	3-1/8	6
XL12-57/64	.8906	3-1/8	6
XL12-29/32	.9062	3-1/8	6
XL12-59/64	.9219	3-1/8	6
XL12-15/16	.9375	3-1/8	6
XL12-61/64	.9531	3-1/8	6
XL12-31/32	.9688	3-1/8	6
XL12-63/64	.9844	3-1/8	6
XL12-1	1.0000	3-1/8	6
XL12-1-1/16	1.0625	3-1/8	6
XL12-1-1/8	1.1250	3-1/8	6
XL12-1-3/16	1.1875	3-1/8	6
XL12-1-1/4	1.2500	3-1/8	6
XL12-1-5/16	1.3125	3-1/8	6
XL12-1-3/8	1.3750	3-1/8	6
XL12-1-1/2	1.5000	3-1/8	6

Note: Silver & Deming drills should not be used to enlarge holes.





# BlackGold® Silver & Deming Drills List No. XG12 Description durability.

118° Split Point / 1/2" Shank / 3 Flatted Shanks

Description: Superior strength and durability. Black and gold surface treatment holds lubricant for smoother drilling.

Application: Low carbon steels, alloyed steels, steel drop forgings, grey cast iron, titanium, stainless steel, nimonic alloys, manganese, spring steels and armor plate.



EDP No./	Decimal	Flute	Overall
Diameter	Equivalent	Length	Length
XG12-33/64	.5156	3-1/8	6
XG12-17/32	.5312	3-1/8	6
XG12-35/64	.5469	3-1/8	6
XG12-9/16	.5625	3-1/8	6
XG12-37/64	.5781	3-1/8	6
XG12-19/32	.5932	3-1/8	6
XG12-39/64	.6094	3-1/8	6
XG12-5/8	.6250	3-1/8	6
XG12-41/64	.6406	3-1/8	6
XG12-21/32	.6562	3-1/8	6
XG12-43/64	.6719	3-1/8	6
XG12-11/16	.6875	3-1/8	6
XG12-45/64	.7031	3-1/8	6
XG12-23/32	.7188	3-1/8	6
XG12-47/64	.7344	3-1/8	6
XG12-3/4	.7500	3-1/8	6
XG12-49/64	.7656	3-1/8	6
XG12-25/32	.7812	3-1/8	6
XG12-51/64	.7969	3-1/8	6
XG12-13/16	.8125	3-1/8	6

EDP No./ Diameter	Decimal Equivalent	Flute Length	Overall Length
XG12-53/64	.8281	3-1/8	6
XG12-27/32	.8438	3-1/8	6
XG12-55/64	.8594	3-1/8	6
XG12-7/8	.8750	3-1/8	6
XG12-57/64	.8906	3-1/8	6
XG12-29/32	.9062	3-1/8	6
XG12-59/64	.9219	3-1/8	6
XG12-15/16	.9375	3-1/8	6
XG12-61/64	.9531	3-1/8	6
XG12-31/32	.9688	3-1/8	6
XG12-63/64	.9844	3-1/8	6
XG12-1	1.0000	3-1/8	6
XG12-1-1/16	1.0625	3-1/8	6
XG12-1-1/8	1.1250	3-1/8	6
XG12-1-3/16	1.1875	3-1/8	6
XG12-1-1/4	1.2500	3-1/8	6
XG12-1-5/16	1.3125	3-1/8	6
XG12-1-3/8	1.3750	3-1/8	6
XG12-1-1/2	1.5000	3-1/8	6

# CHAMPION)

**Silver & Deming Drills** List No. 712

1/2" Shank / 118° Point / Black & Bright Finish / HSS



Description: Also known as prentice or blacksmith drills, these 1/2" shank drills have industrial quality metallurgy and geometry for portable and fixed spindle drilling. Popular in CNC applications.

Application: Used in maintenance departments, machine shops, body shops and garages. Note: S&D drills should not be used to enlarge holes. See SA80 reamer listing.

EDP No./ Diameter	Decimal Equivalent	Flute Length	Overall Length
712-33/64	.5156	3-1/8	6
712-17/32	.5312	3-1/8	6
712-35/64	.5469	3-1/8	6
712-9/16	.5625	3-1/8	6
712-37/64	.5781	3-1/8	6
712-19/32	.5938	3-1/8	6
712-39/64	.6094	3-1/8	6
712-5/8	.6250	3-1/8	6
712-41/64	.6406	3-1/8	6
712-21/32	.6562	3-1/8	6
712-43/64	.6719	3-1/8	6

EDP No./ Diameter	Decimal Equivalent	Flute Length	Overall Length
712-11/16	.6875	3-1/8	6
712-45/64	.7031	3-1/8	6
712-23/32	.7188	3-1/8	6
712-47/64	.7344	3-1/8	6
712-3/4	.7500	3-1/8	6
712-49/64	.7656	3-1/8	6
712-25/32	.7812	3-1/8	6
712-51/64	.7969	3-1/8	6
712-13/16	.8125	3-1/8	6
712-53/64	.8281	3-1/8	6
712-27/32	.8438	3-1/8	6



## List No. 712 continued

EDP No./	Decimal	Flute	Overall
Diameter	Equivalent	Length	Length
712-55/64	.8594	3-1/8	6
712-7/8	.8750	3-1/8	6
712-57/64	.8906	3-1/8	6
712-29/32	.9062	3-1/8	6
712-59/64	.9219	3-1/8	6
712-15/16	.9375	3-1/8	6
712-61/64	.9531	3-1/8	6
712-31/32	.9688	3-1/8	6
712-63/64	.9844	3-1/8	6
712-1	1.0000	3-1/8	6
712-1-1/64	1.0156	3-1/8	6
712-1-1/32	1.0312	3-1/8	6
712-1-3/64	1.0469	3-1/8	6
712-1-1/16	1.0625	3-1/8	6
712-1-5/64	1.0781	3-1/8	6
712-1-3/32	1.0938	3-1/8	6

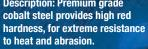
EDP No./ Diameter	Decimal Equivalent	Flute Length	Overall Length
712-1-7/64	1.1094	3-1/8	6
712-1-1/8	1.1250	3-1/8	6
712-1-9/64	1.1406	3-1/8	6
712-1-5/32	1.1562	3-1/8	6
712-1-11/64	1.1719	3-1/8	6
712-1-3/16	1.1875	3-1/8	6
712-1-13/64	1.2031	3-1/8	6
712-1-7/32	1.2188	3-1/8	6
712-1-15/64	1.2344	3-1/8	6
712-1-1/4	1.2500	3-1/8	6
712-1-9/32	1.2812	3-1/8	6
712-1-5/16	1.3125	3-1/8	6
712-1-3/8	1.3750	3-1/8	6
712-1-7/16	1.4375	3-1/8	6
712-1-1/2	1.5000	3-1/8	6

CHAMPION )

# Cobalt Heavy Duty Silver & Deming Drills Description: Premium grade Description: Premium grade

List No. 712CO
1/2" Shank / Heavy Duty / 118° Split Point /
Cobalt Steel / Gold Oxide Finish





Application: Designed to drill stainless, titanium and other tough heat generating materials.

EDP No./ Diameter	Decimal Equivalent	Flute Length	Overall Length
712CO-17/32	.5312	3-1/8	6
712CO-9/16	.5626	3-1/8	6
712CO-19/32	.5938	3-1/8	6
712CO-5/8	.6250	3-1/8	6
712CO-21/32	.6562	3-1/8	6
712CO-11/16	.6875	3-1/8	6
712C0-23/32	.7188	3-1/8	6
712CO-3/4	.7500	3-1/8	6
712C0-25/32	.7812	3-1/8	6
712CO-13/16	.8125	3-1/8	6
712C0-27/32	.8438	3-1/8	6
712C0-7/8	.8750	3-1/8	6

EDP No./ Diameter	Decimal Equivalent	Flute Length	Overall Length
712C0-29/32	.9062	3-1/8	6
712CO-15/16	.9375	3-1/8	6
712CO-31/32	.9688	3-1/8	6
712CO-1	1.000	3-1/8	6
712CO-1-1/16	1.0625	3-1/8	6
712CO-1-1/8	1.1250	3-1/8	6
712CO-1-3/16	1.1875	3-1/8	6
712CO-1-1/4	1.2500	3-1/8	6
712CO-1-5/16	1.3125	3-1/8	6
712CO-1-3/8	1.3750	3-1/8	6
712CO-1-7/16	1.4375	3-1/8	6
712CO-1-1/2	1.5000	3-1/8	6

Note: "S&D" drills should not be used to enlarge holes. See SA80 reamer listing on page 54 for enlarging larger holes.



# **Silver & Deming Drills**List No. US12

1/2" Shank / 118° Point / Black Finish / HSS



Description: "S&D" drills expand the range of 1/2" portable drill chucks.

Application: Ideal for drilling in both low and medium tensile strength materials

Note: "S&D" drills should not be used to enlarge holes. See SA80 reamer

EDP No./	Decimal	Flute	Overall
Diameter	Equivalent	Length	Length
US12-33/64	.5156	3-1/8	6
US12-17/32	.5312	3-1/8	6
US12-35/64	.5469	3-1/8	6
US12-9/16	.5625	3-1/8	6
US12-37/64	.5781	3-1/8	6
US12-19/32	.5938	3-1/8	6
US12-39/64	.6094	3-1/8	6
US12-5/8	.6250	3-1/8	6
US12-41/64	.6406	3-1/8	6
US12-21/32	.6562	3-1/8	6
US12-43/64	.6719	3-1/8	6
US12-11/16	.6875	3-1/8	6
US12-45/64	.7031	3-1/8	6
US12-23/32	.7188	3-1/8	6
US12-47/64	.7344	3-1/8	6
US12-3/4	.7500	3-1/8	6
US12-49/64	.7656	3-1/8	6
US12-25/32	.7812	3-1/8	6
US12-51/64	.7969	3-1/8	6
US12-13/16	.8125	3-1/8	6
US12-53/64	.8281	3-1/8	6

EDP No./ Diameter	Decimal Equivalent	Flute Length	Overall Length
US12-27/32	.8438	3-1/8	6
US12-55/64	.8594	3-1/8	6
US12-7/8	.8750	3-1/8	6
US12-57/64	.8906	3-1/8	6
US12-29/32	.9062	3-1/8	6
US12-59/64	.9219	3-1/8	6
US12-15/16	.9375	3-1/8	6
US12-61/64	.9531	3-1/8	6
US12-31/32	.9688	3-1/8	6
US12-63/64	.9844	3-1/8	6
US12-1	1.0000	3-1/8	6
US12-1-1/16	1.0625	3-1/8	6
US12-1-1/8	1.1250	3-1/8	6
US12-1-3/16	1.1875	3-1/8	6
US12-1-1/4	1.2500	3-1/8	6
US12-1-5/16	1.3125	3-1/8	6
US12-1-3/8	1.3750	3-1/8	6
US12-1-1/2	1.5000	3-1/8	6

# CHAMPION)

# **Cobalt Screw Machine Drills List No. 1705C**

Heavy Duty / 135° Split Point / Gold Oxide Fin-





Description: Heat-resistant premium cobalt high speed steel, often referred to as cobalt stub drills. For use in screw machine operations. The short flute and overall length increase their rigidity, resulting in better hole accuracy and extended tool life.

Application: High tensile materials

like stainless steel, titanium, manganese steel, armor plate

EDP No./ Diameter	Decimal Equivalent	Flute Length	Overall Length
1705C-60*	.0400	1/2	1-3/8
1705C-59*	.0410	1/2	1-3/8
1705C-58*	.0420	1/2	1-3/8
1705C-57*	.0430	1/2	1-3/8
1705C-56*	.0465	1/2	1-3/8
1705C-3/64*	.0469	1/2	1-3/8
1705C-55*	.0520	5/8	1-5/8
1705C-54*	.0550	5/8	1-5/8
1705C-53*	.0595	5/8	1-5/8
1705C-1/16	.0625	5/8	1-5/8
1705C-52	.0635	11/16	1-11/16

EDP No./	Decimal	Flute	Overall
Diameter	Equivalent	Length	Length
1705C-51	.0670	11/16	1-11/16
1705C-50	.0700	11/16	1-11/16
1705C-49	.0730	11/16	1-11/16
1705C-48	.0760	11/16	1-11/16
1705C-5/64	.0781	11/16	1-11/16
1705C-47	.0785	11/16	1-11/16
1705C-46	.0810	3/4	1-3/4
1705C-45	.0820	3/4	1-3/4
1705C-44	.0860	3/4	1-3/4
1705C-43	.0890	3/4	1-3/4
1705C-42	.0935	3/4	1-3/4



<sup>\*</sup> Sizes 53-60 are not split point





EDP No./	Decimal	Flute	Overall
Diameter	Equivalent	Length	Length
1705C-3/32	.0938	3/4	1-3/4
1705C-41	.0960	13/16	1-13/16
1705C-40	.0980	13/16	1-13/16
1705C-39	.0995	13/16	1-13/16
1705C-38	.1015	13/16	1-13/16
1705C-37	.1040	13/16	1-13/16
1705C-36	.1065	13/16	1-13/16
1705C-7/64	.1094	13/16	1-13/16
1705C-35	.1100	7/8	1-7/8
1705C-34	.1110	7/8	1-7/8
1705C-33	.1130	7/8	1-7/8
1705C-32	.1160	7/8	1-7/8
1705C-31	.1200	7/8	1-7/8
1705C-1/8	.1250	7/8	1-7/8
1705C-30	.1285	15/16	1-15/16
1705C-29	.1360	15/6	1-15/16
1705C-28	.1405	15/16	1-15/16
1705C-9/64	.1406	15/16	1-15/16
1705C-27	.1440	1	2-1/16
1705C-26	.1470	1	2-1/16
1705C-25	.1495	1	2-1/16
1705C-24	.1520	1	2-1/16
1705C-23	.1540	1	2-1/16
1705C-5/32	.1562	1	2-1/16
1705C-22	.1570	1-1/16	2-1/8
1705C-21	.1590	1-1/16	2-1/8
1705C-20	.1610	1-1/16	2-1/8
1705C-19	.1660	1-1/16	2-1/8
1705C-18	.1695	1-1/16	2-1/8
1705C-11/64	.1719	1-1/16	2-1/8
1705C-17	.1730	1-1/8	2-3/16
1705C-16	.1770	1-1/8	2-3/16
1705C-15	.1800	1-1/8	2-3/16
1705C-14	.1820	1-1/8	2-3/16
1705C-13	.1650	1-1/8	2-3/16
1705C-3/16	.1875	1-1/8	2-3/16
1705C-12	.1890	1-3/16	2-1/4
1705C-11	.1910	1-3/16	2-1/4
1705C-10	.1935	1-3/16	2-1/4
1705C-9	.1960	1-3/16	2-1/4
1705C-8	.1990	1-3/16	2-1/4
1705C-7	.2010	1-3/16	2-1/4
1705C-13/64	.2031	1-3/16	2-1/4
1705C-6	.2040	1-/4	2-3/8
1705C-5	.2055	1-1/4	2-3/8
1705C-4	.2090	1-1/4	2-3/8
1705C-3	.2130	1-1/4	2-3/8
	12.100	, .	2 0/3

EDP No./	Decimal	Flute	Overall
Diameter	Equivalent	Length	Length
1705C-7/32	.2188	3-1/8	2-3/8
1705C-2	.2210	1-5/16	2-7/16
1705C-1	.2280	1-5/16	2-7/16
1705C-A	.2340	1-5/16	2-7/16
1705C-15/64	.2344	1-5/16	2-7/16
1705C-B	.2380	1-3/8	2-1/10
1705C-C	.2420	1-3/8	2-1/2
1705C-D	.2460	1-3/8	1-1/2
1705C-1/4/E	.2500	1-7/16	2-5/8
1705C-F	.2570	1-7/16	2-5/8
1705C-G	.2610	1-7/16	2-5/8
1705C-17/64	.2656	1-7/16	2-5/8
1705C-H	.2660	1-1/2	2-11/16
1705C-I	.2720	1-1/2	2-11/16
1705C-J	.2770	1-1/2	2-11/16
1705C-K	.2810	1-1/2	2-11/16
1705C-R 1705C-9/32	.2812	1-1/2	2-11/16
1705C-L	.2900	1-9/16	2-3/4
1705C-M	.2950	1-9/16	2-3/4
1705C-W	.2969	1-9/16	2-3/4
1705C-19/04 1705C-N	.3020	1-5/8	2-3/4
1705C-N	.3125	1-5/8	2-13/16
1705C-9/16 1705C-0	10.120	1-5/6	2-15/16
	.3160		
1705C-P	.3230	1-11/16	2-15/16
1705C-21/64	.3281	1-11/16	2-15/16 3
1705C-Q	.3320	1-11/16	_
1705C-R	.3390	1-11/16	3
1705C-11/32	.3438	1-11/16	3
1705C-S	.3480	1-3/4	3-1/16
1705C-T	.3580	1-3/4	3-1/16
1705C-23/64	.3594	1-3/4	3-1/16
1705C-U	.3680	1-13/16	3-1/8
1705C-3/8	.3750	1-13/16	3-1/8
1705C-V	.3770	1-7/8	3-1/4
1705C-W	.3860	1-7/8	3-1/4
1705C-25/64	.3906	1-7/8	3-1/4
1705C-X	.3970	1-15/16	3-5/16
1705C-Y	.4040	1-15/16	3-5/16
1705C-13/32	.4062	1-15/16	3-5/16
1705C-Z	.4130	2	3-3/8
1705C-27/64	.4219	2	3-3/8
1705C-7/16	.4375	2-1/16	3-7/16
1705C-29/64	.4531	2-1/8	3-9/16
1705C-15/32	.4688	2-1/8	3-5/8
1705C-31/64	.4844	2-3/16	3-11/16
1705C-1/2	.5000	2-1/4	3-3/4

# CHAMPION)

## **Screw Machine Drills** List No. 1705

NAS 907-C / Heavy Duty / 135° Split Point/





Description: Referred to as "stub drills". The short flute and overall length increase their rigidity, resulting

in better hole accuracy and ex-

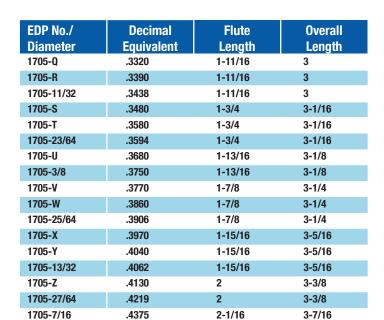
Application: Recommended for the drilling of sheet metal, stainless steel.

EDP No./	Decimal	Flute	Overall	EDP No./	Decimal	Flute	Overall
Diameter	Equivalent	Length	Length	Diameter	Equivalent	Length	Length
1705-60*	.0400	1/2	1-3/8	1705-21	.1590	1-1/16	2-1/8
1705-59*	.0410	1/2	1-3/8	1705-20	.1610	1-1/16	2-1/8
1705-58*	.0420	1/2	1-3/8	1705-19	.1660	1-1/16	2-1/8
1705-57*	.0430	1/2	1-3/8	1705-18	.1695	1-1/16	2-1/8
1705-56*	.0465	1/2	1-3/8	1705-11/64	.1719	1-1/16	2-1/8
1705-3/64*	.0469	1/2	1-3/8	1705-17	.1730	1-1/8	2-3/16
1705-55*	.0520	5/8	1-5/8	1705-16	.1770	1-1/8	2-3/16
1705-54*	.0550	5/8	1-5/8	1705-15	.1800	1-1/8	2-3/16
1705-53*	.0595	5/8	1-5/8	1705-14	.1820	1-1/8	2-3/16
1705-1/16	.0625	5/8	1-5/8	1705-13	.1850	1-1/8	2-3/16
1705-52	.0635	11/16	1-11/16	1705-3/16	.1875	1-1/8	2-3/16
1705-51	.0670	11/16	1-11/16	1705-12	.1890	1-3/16	2-1/4
1705-50	.0700	11/16	1-11/16	1705-11	.1910	1-3/16	2-1/4
1705-49	.0730	11/16	1-11/16	1705-10	.1935	1-3/16	2-1/4
1705-48	.0760	11/16	1-11/16	1705-9	.1960	1-3/16	2-1/4
1705-5/64	.0781	11/16	1-11/16	1705-8	.1990	1-3/16	2-1/4
1705-47	.0785	11/16	1-11/16	1705-7	.2010	1-3/16	2-1/4
1705-46	.0810	3/4	1-3/4	1705-13/64	.2031	1-3/16	2-1/4
1705-45	.0820	3/4	1-3/4	1705-6	.2040	1-1/4	2-3/8
1705-44	.0860	3/4	1-3/4	1705-5	.2055	1-1/4	2-3/8
1705-43	.0890	3/4	1-3/4	1705-4	.2090	1-1/4	2-3/8
1705-42	.0935	3/4	1-3/4	1705-3	.2130	1-1/4	2-3/8
1705-3/32	.0938	3/4	1-3/4	1705-7/32	.2188	1-1/4	2-3/8
1705-41	.0960	13/16	1-13/16	1705-2	.2210	1-5/16	2-7/16
1705-40	.0980	13/16	1-13/16	1705-1	.2280	1-5/16	2-7/16
1705-39	.0995	13/16	1-13/16	1705-A	.2340	1-5/16	2-7/16
1705-38	.1015	13/16	1-13/16	1705-15/64	.2344	1-5/16	2-7/16
1705-37	.1040	13/16	1-13/16	1705-B	.2380	1-3/8	2-1/2
1705-36	.1065	13/16	1-13/16	1705-C	.2420	1-3/8	2-1/2
1705-7/64	.1094	13/16	1-13/16	1705-D	.2460	1-3/8	2-1/2
1705-35	.1100	7/8	1-7/8	1705-1/4/E	.2500	1-7/16	2-1/2
1705-34	.1110	7/8	1-7/8	1705-F	.2570	1-7/16	2-1/2
1705-34	.1130	7/8	1-7/8	1705-G	.2610	1-7/16	2-5/8
1705-33							
	.1160	7/8	1-7/8	1705-17/64	.2656	1-7/16	2-5/8
1705-31	.1200	7/8	1-7/8	1705-H	.2660	1-1/2	2-11/16
1705-1/8	.1250	7/8	1-7/8	1705-I	.2720	1-1/2	2-11/16
1705-30	.1285	15/16	1-15/16	1705-J	.2770	1-1/2	2-11/16
1705-29	.1360	15/16	1-15/16	1705-K	.2810	1-1/2	2-11/16
1705-28	.1405	15/16	1-15/16	1705-9/32	.2812	1-1/2	2-11/16
1705-9/64	.1406	15/16	1-15/16	1705-L	.2900	1-9/16	2-3/4
1705-27	.1440	1	2-1/16	1705-M	.2950	1-9/16	2-3/4
1705-26	.1470	1	2-1/16	1705-19/64	.2969	1-9/16	2-3/4
1705-25	.1495	1	2-1/16	1705-N	.3020	1-5/8	2-13/16
1705-24	.1520	1	2-1/16	1705-5/16	.3125	1-5/8	2-13/16
1705-23	.1540	1	2-1/16	1705-0	.3160	1-11/16	2-15/16
1705-5/32	.1562	1	2-1/16	1705-P	.3230	1-11/16	2-15/16
1705-22	.1570	1-1/16	2-1/8	1705-21/64	.3281	1-11/16	2-15/16

<sup>\*</sup> Sizes 53-60 are not split point



## List No. 1705 continued




2-1/8

2-1/8

2-3/16

2-1/4





.4531

.4688

.4844

.5000

1705-29/64

1705-15/32

1705-31/64

1705-1/2

## **BruteLube Cutting Fluid & Wax** List No. XLUB

Description: Multi-purpose cutting and tapping fluid specially formulated to extend tool life and reduce chip welding. Provides a precision finish with closer tolerances on finished work. Complies with OSHA regulations and

#### **List No. XLUB-WAX**

3-9/16

3-5/8

3-3/4

3-11/16

Description: Formulated to extend tool life, reduce chip welding and clings to the tool at any angle, including overhead operations. Continuous shield against friction and heat, reducing tool costs and work piece scrap. Provides a close tolerance precision finish. Effective on stainless steel, aluminum, and exotic alloys.



EDP No.	Description
XLUB4	4 oz.
XLUB16	16 oz.
XLUB128	1 gallon
XLUB-WAX-2	2 oz.
XLUB-WAX-16	16 oz.
XLUB-STICK-16	16 oz.

See pages 155-156 for BruteLube Material Safety Data



## **Taper Shank Drills** List No. 702

118° Point / Standard Shank / Surface Treated / HSS

Description: For drilling a wide variety of materials where the driving machinery has a taper shank socket and/or arbor.

Application: Low to medium carbon steels, alloyed steels, steel drop forgings and grey cast iron




EDP No./	Decimal	Flute	Overall	Shank	EDP No./	Decimal	Flute	Overall	Shank
Diameter	Equivalent	Length	Length	No.	Diameter	Equivalent	Length	Length	No.
702-13/64	.2031	2-3/4	6	1	702-59/64	.9219	6-1/8	10-3/4	3
702-7/32	.2188	2-3/4	6	1	702-15/16	.9375	6-1/8	10-3/4	3
702-15/64	.2344	2-7/8	6-1/8	1	702-61/64	.9531	6-3/8	11	3
702-1/4	.2500	2-7/8	6-1/8	1	702-31/32	.9688	6-3/8	11	3
702-17/64	.2656	3	6-1/4	1	702-63/64	.9844	6-3/8	11	3
702-9/32	.2812	3	6-1/4	1	702-1	1.0000	6-3/8	11	3
702-5/16	.3125	3-1/8	6-3/8	1	702-1-1/64	1.0156	6-1/2	11-1/8	3
702-21/64	.3281	3-1/4	6-1/2	1	702-1-1/32	1.0312	6-1/2	11-1/8	3
702-11/32	.3438	3-1/4	6-1/2	1	702-1-3/64	1.0469	6-5/8	11-1/4	3
702-23/64	.3594	3-1/2	6-3/4	1	702-1-1/16	1.0625	6-5/8	11-1/4	3
702-3/8	.3750	3-1/2	6-3/4	1	702-1-5/64	1.0781	6-7/8	12-1/2	4
702-25/64	.3906	3-5/8	7	1	702-1-3/32	1.0938	6-7/8	12-1/2	4
702-13/32	.4062	3-5/8	7	1	702-1-7/64	1.1094	7-1/8	12-3/4	4
702-27/64	.4219	3-7/8	7-1/4	1	702-1-1/8	1.1250	7-1/8	12-3/4	4
702-7/16	.4375	3-7/8	7-1/4	1	702-1-9/64	1.1406	7-1/4	12-7/8	4
702-29/64	.4531	4-1/8	7-1/2	1	702-1-5/32	1.1562	7-1/4	12-7/8	4
702-15/32	.4688	4-1/8	7-1/2	1	702-1-11/64	1.1719	7-3/8	12	4
702-31/64	.4844	4-3/8	8-1/4	2	702-1-3/16	1.1875	7-3/8	12	4
702-1/2	.5000	4-3/8	8-1/4	2	702-1-13/64	1.2031	7-1/2	13-1/8	4
702-33/64	.5156	4-5/8	8-1/2	2	702-1-7/32	1.2188	7-1/2	13-1/8	4
702-17/32	.5312	4-5/8	8-1/2	2	702-1-15/64	1.2344	7-7/8	13-1/2	4
702-35/64	.5469	4-7/8	8-3/4	2	702-1-1/4	1.2500	7-7/8	13-1/2	4
702-9/16	.5625	4-7/8	8-3/4	2	702-1-17/64	1.2656	8-1/2	14-1/8	4
702-37/64	.5781	4-7/8	8-3/4	2	702-1-9/32	1.2812	8-1/2	14-1/8	4
702-19/32	.5938	4-7/8	8-3/4	2	702-1-19/64	1.2969	8-5/8	14-1/4	4
702-39/64	.6094	4-7/8	8-3/4	2	702-1-5/16	1.3125	8-5/8	14-1/4	4
702-5/8	.6250	4-7/8	8-3/4	2	702-1-21/64	1.3281	8-3/4	14-3/8	4
702-41/64	.6406	5-1/8	9	2	702-1-11/32	1.4348	8-3/4	14-3/8	4
702-21/32	.6562	5-1/8	9	2	702-1-23/64	1.3594	8-7/8	14-1/2	4
702-43/64	.6719	5-3/8	9-1/4	2	702-1-3/8	1.3750	8-7/8	14-1/2	4
702-11/16	.6875	5-3/8	9-1/4	2	702-1-25/64	1.3906	9	14-5/8	4
702-45/64	.7031	5-5/8	9-1/2	2	702-1-13/32	1.4062	9	14-5/8	4
702-23/32	.7188	5-5/8	9-1/2	2	702-1-27/64	1.4219	9-1/8	14-3/4	4
702-47/64	.7344	5-7/8	9-3/4	2	702-1-7/16	1.4375	9-1/8	14-3/4	4
702-3/4	.7500	5-7/8	9-3/4	2	702-1-29/64	1.4531	9-1/4	14-7/8	4
702-49/64	.7656	6	9-7/8	2	702-1-15/32	1.4688	9-1/4	14-7/8	4
702-25/32	.7812	6	9-7/8	2	702-1-31/64	1.4844	9-3/8	15	4
702-51/64	.7969	6-1/8	10-3/4	3	702-1-1/2	1.5000	9-3/8	15	4
702-13/16	.8125	6-1/8	10-3/4	3	702-1-17/32	1.5312	9-3/8	16-3/8	5
702-53/64	.8281	6-1/8	10-3/4	3	702-1-9/16	1.5625	9-5/8	16-5/8	5
702-27/32	.8438	6-1/8	10-3/4	3	702-1-19/32	1.5938	9-7/8	16-7/8	5
702-55/64	.8594	6-1/8	10-3/4	3	702-1-5/8	1.6250	10	17	5
702-7/8	.8750	6-1/8	10-3/4	3	702-1-21/32	1.6562	10-1/8	17-1/8	5
702-57/64	.8906	6-1/8	10-3/4	3	702-1-11/16	1.6875	10-1/8	17-1/8	5
702-29/32	.9062	6-1/8	10-3/4	3					



Decimal	Flute	Overall	Shank
Equivalent	Length	Length	No.
1.7188	10-1/8	17-1/8	5
1.7500	10-1/8	17-1/8	5
1.7812	10-1/8	17-1/8	5
1.8125	10-1/8	17-1/8	5
1.8438	10-1/8	17-1/8	5
1.8750	10-3/8	17-3/8	5
1.9062	10-3/8	17-3/8	5
1.9375	10-3/8	17-3/8	5
2.0000	10-3/8	17-3/8	5
2.0312	10-3/8	17-3/8	5
2.0625	10-1/4	17-3/8	5
2.0938	10-1/4	17-3/8	5
2.1250	10-1/4	17-3/8	5
2.1562	10-1/4	17-3/8	5
2.1875	10-1/4	17-3/8	5
2.1875	10-1/4	17-3/8	5
	Equivalent 1.7188 1.7500 1.7812 1.8125 1.8438 1.8750 1.9062 1.9375 2.0000 2.0312 2.0625 2.0938 2.1250 2.1562 2.1875	Equivalent         Length           1.7188         10-1/8           1.7500         10-1/8           1.7812         10-1/8           1.8125         10-1/8           1.8438         10-1/8           1.8750         10-3/8           1.9062         10-3/8           2.0375         10-3/8           2.0312         10-3/8           2.0625         10-1/4           2.1250         10-1/4           2.1562         10-1/4           2.1875         10-1/4	Equivalent         Length         Length           1.7188         10-1/8         17-1/8           1.7500         10-1/8         17-1/8           1.7812         10-1/8         17-1/8           1.8125         10-1/8         17-1/8           1.8438         10-1/8         17-1/8           1.8750         10-3/8         17-3/8           1.9062         10-3/8         17-3/8           2.0000         10-3/8         17-3/8           2.0312         10-3/8         17-3/8           2.0625         10-1/4         17-3/8           2.0938         10-1/4         17-3/8           2.1250         10-1/4         17-3/8           2.1562         10-1/4         17-3/8           2.1875         10-1/4         17-3/8

EDP No./	Decimal	Flute	Overall	Shank
Diameter	Equivalent	Length	Length	No.
702-2-7/32	2.2188	10-1/8	17-3/8	5
702-2-1/4	2.2500	10-1/8	17-3/8	5
702-2-5/16	2.3125	10-1/8	17-3/8	5
702-2-3/8	2.3750	10-1/8	17-3/8	5
702-2-7/16	2.4375	11-1/4	18-3/4	5
702-2-1/2	2.5000	11-1/4	18-3/4	5
702-2-9/16	2.5625	11-7/8	19-1/2	5
702-2-5/8	2.6250	11-7/8	19-1/3	5
702-2-11/16	2.6875	11-7/8	20-3/8	5
702-2-3/4	2.7500	12-3/4	20-3/8	5
702-2-13/16	2.8125	13-3/8	21-1/8	5
702-2-7/8	2.8750	13-3/8	21-1/8	5
702-2-15/16	2.9375	14	21-3/4	5
702-2-3	3.0000	14	21-3/4	5
702-3-1/8	3.1250	14-5/8	24-1/2	6
702-3-1/4	3.2500	15-1/2	25-1/2	6





**Taper Shank Reducing Sleeves**List No. S1

Description: Steel sleeves are used to adapt taper shank tools where the drill

shank is smaller than the machine

Application: Used with Taper Shank Drills #702.



EDP No.	Description	EDP No.	Description
\$1-1/2	#1 Hole/#2 Shank	S1-2/5	#2 Hole/#5 Shank
S1-1/3	#1 Hole/#3 Shank	\$1-3/4	#3 Hole/#4 Shank
S1-1/4	#1 Hole/#4 Shank	\$1-3/5	#3 Hole/#5 Shank
S1-1/5	#1 Hole/#5 Shank	\$1-4/5	#4 Hole/#5 Shank
\$1-2/3	#2 Hole/#3 Shank	\$1-4/6	#4 Hole/#6 Shank
\$1-2/4	#2 Hole/#4 Shank	S1-5/6	#5 Hole/#6 Shank

## (CHAMPION)

## Taper Shank Extension Sockets List No. S2 Des Shank Extension Sockets

Description: Used to adapt taper shank

tools where the drill shank is larger than the machine spindle hole. They can be used to extend the length of

Application: Used with Taper Shank Drills #702.



EDP No.	Description	EDP No.	Description
S2-1/2	#1 Hole/#2 Shank	S2-3/4	#3 Hole/#4 Shank
S2-1/3	#1 Hole/#3 Shank	S2-3/5	#3 Hole/#5 Shank
S2-1/4	#1 Hole/#4 Shank	S2-4/3	#4 Hole/#3 Shank
S2-1/5	#1 Hole/#5 Shank	S2-4/4	#4 Hole/#4 Shank
\$2-2/2	#2 Hole/#2 Shank	S2-4/5	#4 Hole/#5 Shank
\$2-2/3	#2 Hole/#3 Shank	S2-4/6	#4 Hole/#6 Shank
S2-2/4	#2 Hole/#4 Shank	S2-5/3	#5 Hole/#3 Shank
S2-2/5	#2 Hole/#5 Shank	S2-5/4	#5 Hole/#4 Shank
S2-3/2	#3 Hole/#2 Shank	\$2-5/5	#5 Hole/#5 Shank
\$2-3/3	#3 Hole/#3 Shank	S2-5/6	#5 Hole/#6 Shank

## CHAMPION)

## **Drill Drift Keys**List No. D1

**Multiple Use Ejection Keys** 



Application: Used with Taper Shank Drills #702

EDP No.	Length Inches	Fits Sockets and Sleeves
D1-1015	5	No. 1
D1-2026	6	No. 2
D1-3037	7	No. 3
D1-4068-1/2	8-1/2	No. 4,5,6

### **Twisted or broken**



Morse taper shanks are defined as self driving, that is they are designed and made to drive off the taper — not the tang.

The tang is for ejection purposes only. Tang failures are due to a bad fit between the shank and the socket — thus taking the drive off the taper and putting it on the tang.

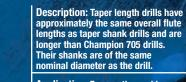




## **Taper Length Drills** List No. 704

118° Point / Straight Shank / HSS / Black Oxide





Application: Frequently used in lathes and screw machines. For low carbon steels, alloyed steels, steel drop forgings and grey cast iron

EDP No./	Decimal	Flute	Overall
Diameter	Equivalent	Length	Length
704-3/64	.0469	1-1/8	2-1/4
704-1/16	.0625	1-3/4	3
704-5/64	.0781	2	3-3/4
704-3/32	.0937	2-1/4	4-1/4
704-7/64	.1094	2-1/2	4-5/8
704-1/8	.1250	2-3/4	5-1/8
704-9/64	.1406	3	5-3/8
704-5/32	.1562	3	5-3/8
704-11/64	.1719	3-3/8	5-3/4
704-3/16	.1875	3-3/8	5-3/4
704-13/64	.2031	3-5/8	6
704-7/32	.2187	3-5/8	6
704-15/64	.2344	3-3/4	6-1/8
704-1/4	.2500	3-3/4	6-1/8
704-17/64	.2656	3-7/8	6-1/4
704-9/32	.2812	3-7/8	6-1/4
704-19/64	.2969	4	6-3/8
704-5/16	.3125	4	6-3/8
704-21/64	.3281	4-1/8	6-1/2
704-11/32	.3438	4-1/8	6-1/2
704-23/64	.3594	4-1/4	6-3/4
704-3/8	.3750	4-1/4	6-3/4
704-25/64	.3906	4-3/8	7
704-13/32	.4062	4-3/8	7
704-27/64	.4219	4-5/8	7-1/4
704-7/16	.4375	4-5/8	7-1/4
704-29/64	.4531	4-3/4	7-1/2
704-15/32	.4687	4-3/4	7-1/2
704-31/64	.4844	4-3/4	7-3/4
704-1/2	.5000	4-3/4	7-3/4
704-33/64	.5156	4-3/4	8
704-17/32	.5312	4-3/4	8
704-35/64	.5469	4-7/8	8-1/4
704-9/16	.5625	4-7/8	8-1/4
704-37/64	.5781	4-7/8	8-3/4
704-19/32	.5938	4-7/8	8-3/4
704-39/64	.6094	4-7/8	8-3/4
704-5/8	.6250	4-7/8	8-3/4
704-41/64	.6406	5-1/8	9
704-21/32	.6562	5-1/8	9
704-43/64	.6719	5-3/8	9-1/4
704-11/16	.6875	5-3/8	9-1/4
704-45/64	.7031	5-5/8	9-1/2
704-23/32	.7188	5-5/8	9-1/2
704-23/32	.7344	5-7/8	9-3/4
704-3/4	.7500	5-7/8	9-3/4
704-49/64	.7656	6	9-7/8
104-43/04	.7000	U	3-110

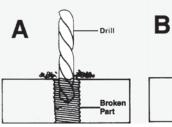
EDP No./	Decimal Flute Overal		
Diameter	Equivalent	Length	Length
704-25/32	.7812	6	9-7/8
704-51/64	.7969	6-1/8	10
704-13/16	.8125	6-1/8	10
704-53/64	.8281	6-1/8	10
704-27/32	.8438	6-1/8	10
704-55/64	.8594	6-1/8	10
704-7/8	.8750	6-1/8	10
704-57/64	.8906	6-1/8	10
704-29/32	.9062	6-1/8	10
704-59/64	.9219	6-1/8	10-3/4
704-15/16	.9375	6-1/8	10-3/4
704-61/64	.9531	6-3/8	11
704-31/32	.9688	6-3/8	11
704-63/64	.9844	6-3/8	11
704-1	1.0000	6-3/8	11
704-1-1/64	1.0156	6-1/2	11-1/8
704-1-1/32	1.0312	6-1/2	11-1/8
704-1-3/64	1.0469	6-5/8	11-1/4
704-1-1/16	1.0625	6-5/8	11-1/4
704-1-5/64	1.0781	6-7/8	11-1/2
704-1-3/32	1.0938	6-7/8	11-1/2
704-1-7/64	1.1094	7-1/8	11-3/4
704-1-1/8	1.1250	7-1/8	11-3/4
704-1-9/64	1.1406	7-1/4	11-7/8
704-1-5/32	1.1562	7-1/4	11-7/8
704-1-11/64	1.1719	7-3/8	12
704-1-3/16	1.1875	7-3/8	12
704-1-13/64	1.2031	7-1/2	12-1/8
704-1-7/32	1.2188	7-1/2	12-1/8
704-1-15/64	1.2344	7-7/8	12-1/2
704-1-1/4	1.2500	7-7/8	12-1/2
704-1-9/32	1.2812	8-1/2	14-1/8
704-1-5/16	1.3125	8-5/8	14-1/4
704-1-11/32	1.3438	8-3/4	14-3/8
704-1-3/8	1.3750	8-7/8	14-1/2
704-1-13/32	1.4062	9	14-5/8
704-1-7/16	1.4375	9-1/8	14-3/4
704-1-15/32	1.5625	9-1/4	14-7/8
704-1-1/2	1.5000	9-3/8	15
704-1-9/16	1.5625	9-5/8	15-1/4
704-1-5/8	1.6250	9-7/8	15-5/8
704-1-3/4	1.7500	10-1/2	16-1/4

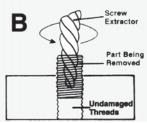


Description: For the removal of broken screws, studs, bolts or pipe fittings. The left hand rotation of the tapered flutes forces out almost any right hand threaded part. Penetrating oil can be helpful in removing rusty or corroded parts.

Sizes X1 thru X5 are available in an iPac combination pack with the relevant left hand XL5 drill bit.

X2 extractors are used by first hammering them into the broken bolt.





To remove a broken screw:

Drill a hole in the broken screw with the recommended diameter drill (fig. A).

Insert the proper screw extractor into the hole and start a counterclockwise (left-hand) rotation (fig. B).

Please specify X2 to order Straight Flute Screw Extractors

						1
EDP No./ Diameter	Diameter Small End	Diameter Large End	Overall Length	For Bolt Sizes	For Pipe Sizes	Drill Size
X1-1*/ X2-1	.054	5/32	2	3/16 to 1/4	<del>_</del>	5/64
X1-2*/ X2-2	.80	3/16	2-3/8	1/4 to 5/16	_	7/64
X1-3*/ X2-3	1/8	1/4	2-11/16	5/16 to 7/16	_	5/32
X1-4*/ X2-4	3/16	21/64	2-7/8	7/16 to 9/16	_	1/4
X1-5*/ X2-5	1/4	7/16	3-3/8	9/16 to 3/4	1/8, 1/4	19/64
X1-6 / X2-6	3/8	19/32	3-3/4	3/4 to 1-3/8	3/8	13/32
X1-7 / X2-7	1/2	3/4	4-1/8	1 to 1-3/8	1/2	17/32
X1-8	3/4	1	4-3/8	1-3/8 to 1-3/4	3/4	13/16
X1-9	1	1-9/32	4-5/8	1-3/4 to 2-1/8	1	1-1/16
X1-10	1-1/4	1-9/16	5	2-1/8 to 2-1/2	1-1/4	1-5/16
X1-11	1-1/2	1-7/8	5-5/8	2-1/2 to 3	1-1/2	1-9/16
X1-12	1-7/8	2-15/16	6-1/4	3 to 3-1/2	2	1-15/16

<sup>&#</sup>x27;\*' Combination X1/XL5LH ipac available

## **Combination Drill & Screw Extractors Sets**



EDP No./ Diameter	Includes
X1-XL5LH	XL5LH Drills 5/64, 7/64, 5/32, 1/4, 19/64
	and Screw Extractors #1-5
X1-705LH	705LH Drills 5/64, 7/64, 5/32, 1/4, 19/64
	and Screw Extractors #1-5

### **Screw Extractor Sets**





EDP No./ Diameter	Includes
X1-1-5	Screw Extractors #1-5
X1-1-6	Screw Extractors #1-6
X2-1-5	Straight Flute Extractors #1-5
X2-1-6	Straight Flute Extractors #1-6



## **18" Longboy Drills List No. 1800**







Drills 17/32" and larger will not fit into 1/2" chucks.

EDP No./ Size	Decimal Equivalent	Flute Length	Overall Length	EDP No./ Size	Decimal Equivalent	Flute Length	Overall Length
1800-3/16	.1875	13	18	1800-23/32	.7188	13	18
1800-7/32	.2188	13	18	1800-47/64	.7344	13	18
1800-1/4	.2500	13	18	1800-3/4	.7500	13	18
1800-9/32	.2812	13	18	1800-49/64	.7656	13	18
1800-5/16	.3125	13	18	1800-25/32	.7812	13	18
1800-11/32	.3438	13	18	1800-51/64	.7969	13	18
1800-3/8	.3750	13	18	1800-13/16	.8125	13	18
1800-13/32	.4062	13	18	1800-53/64	.8281	13	18
1800-7/16	.4375	13	18	1800-27/32	.8438	13	18
1800-15/32	.4688	13	18	1800-55/64	.8594	13	18
1800-1/2	.5000	13	18	1800-7/8	.8750	13	18
1800-17/32	.5312	13	18	1800-57/64	.8906	13	18
1800-9/16	.5625	13	18	1800-29/32	.9062	13	18
1800-5/8	.6250	13	18	1800-59/64	.9219	13	18
1800-41/64	.6406	13	18	1800-15/16	.9375	13	18
1800-21/32	.6562	13	18	1800-61/64	.9531	13	18
1800-43/64	.6719	13	18	1800-31/32	.9688	13	18
1800-11/16	.6875	13	18	1800-63/64	.9844	13	18
1800-45/64	.7031	13	18	1800-1	1.0000	13	18



1/2" Shank Longboy Drills List No. 1212

118° Point / Bright Finish / HSS





Application: Low carbon steels, alloyed steels, steel drop forgings, grey cast iron, wood.

EDP No./ Size	Decimal Equivalent	Flute Length	Overall Length
1212-17/32	.5312	9	12
1212-9/16	.5625	9	12
1212-5/8	.6250	9	12
1212-3/4	.7500	9	12
1212-7/8	.8750	9	12
1212-1	1.0000	9	12





## 12" Longboy Drills

**List No. 1200** 

118° Point / 9" Flute Length / Bright Finish / Straight Shank / HSS



Description: Designed for general purpose drilling in a wide range of materials in deep hole applications where a maximum 9" flute length is required.

required. Drills 17/32" and larger will not fit into 1/2" chucks.

Application: Low carbon steels, alloyed steels, steel drop forgings, grey cast iron, wood.

EDP No./ Size	Decimal Equivalent	Flute Length	Overall Length	EDP No./ Size	Decimal Equivalent	Flute Length	Overall Length
1200-1/8	.1250	9	12	1200-23/64	.3594	9	12
1200-9/64	.1406	9	12	1200-3/8	.3750	9	12
1200-5/32	.1562	9	12	1200-25/64	.3906	9	12
1200-11/64	.1719	9	12	1200-13/32	.4062	9	12
1200-3/16	.1875	9	12	1200-27/64	.4219	9	12
1200-13/64	.2031	9	12	1200-7/16	.4375	9	12
1200-7/32	.2187	9	12	1200-29/64	.4531	9	12
1200-15/64	.2344	9	12	1200-15/32	.4687	9	12
1200-1/4	.2500	9	12	1200-31/64	.4844	9	12
1200-17/64	.2656	9	12	1200-1/2	.5000	9	12
1200-9/32	.2812	9	12	1200-17/32	.5312	9	12
1200-19/64	.2969	9	12	1200-9/16	.5625	9	12
1200-5/16	.3125	9	12	1200-5/8	.6250	9	12
1200-21/64	.3281	9	12	1200-3/4	.7500	9	12
1200-11/32	.3437	9	12				



## **12" Aircraft Extension Drills**

**List No. 7012** 

135° Split Point / Black Oxide Treated / HSS
List No. CS12X\* 135° Split Point / Surface Treated



Description: Flute length is the same as a standard jobber drill. Single piece construction. Spring tempered shanks prevent permanent bending when drilling holes not in direct alignment.

Application: Designed for drilling holes in aircraft assembly work where long reach is needed.

EDP No./ Size	Decimal Equivalent	Flute Length	Overall Length	EDP No./ Size	Decimal Equivalent	Flute Length	Overall Length
7012-60	.0400	11/16	12	7012-46	.0810	1-1/8	12
7012-59	.0410	11/16	12	7012-45	.0820	1-1/8	12
7012-58	.0420	11/16	12	7012-44	.0860	1-1/8	12
7012-57	.0430	3/4	12	7012-43	.0890	1-1/4	12
7012-56	.0465	3/4	12	7012-42	.0935	1-1/4	12
7012-3/64	.0469	3/4	12	7012-3/32	.0938	1-1/4	12
7012-55	.0520	7/8	12	7012-41	.0960	1-3/8	12
7012-54	.0550	7/8	12	7012-40*	.0980	1-3/8	12
7012-53	.0595	7/8	12	7012-39	.0995	1-3/8	12
7012-1/16	.0625	7/8	12	7012-38	.1015	1-7/16	12
7012-52	.0635	7/8	12	7012-37	.1040	1-7/16	12
7012-51	.0670	1	12	7012-36	.1065	1-7/16	12
7012-50	.0700	1	12	7012-7/64	.1094	1-1/2	12
7012-49	.0730	1	12	7012-35	.1100	1-1/2	12
7012-48	.0760	1	12	7012-34	.1110	1-1/2	12
7012-5/64	.0781	1	12	7012-33	.1130	1-1/2	12
7012-47	.0785	1	12	7012-32	.1160	1-5/8	12

<sup>\*</sup>Please specify CS12X when ordering.





EDP No./	Decimal	Flute	Overall
Size	Equivalent	Length	Length
7012-31	.1200	1-5/8	12
7012-1/8*	.1250	1-5/8	12
7012-30*	.1285	1-5/8	12
7012-29*	.1360	1-3/4	12
7012-28	.1405	1-3/4	12
7012-9/64	.1406	1-3/4	12
7012-27	.1440	1-7/8	12
7012-26	.1470	1-7/8	12
7012-25	.1495	1-7/8	12
7012-24	.1520	2	12
7012-23	.1540	2	12
7012-5/32	.1562	2	12
7012-22	.1570	2	12
7012-21*	.1590	2-1/8	12
7012-20*	.1610	2-1/8	12
7012-19	.1660	2-1/8	12
7012-18	.1695	2-1/8	12
7012-11/64	.1719	2-1/8	12
7012-17	.1730	2-3/16	12
7012-16	.1770	2-3/16	12
7012-15	.1800	2-3/16	12
7012-14	.1820	2-3/16	12
7012-14	.1850	2-5/16	12
7012-13 7012-3/16*	.1875	2-5/16	12
7012-3716	.1890	2-5/16	12
7012-12 7012-11*	.1910	2-5/16	12
7012-10*	.1935	2-5/16	12
7012-9	.1960	2-7/16	12
7012-8	.1990	2-7/16	12
7012-7	.2010	2-7/16	12
7012-13/64	.2031	2-7/16	12
7012-6	.2040	2-1/2	12
7012-5	.2055	2-1/2	12
7012-4	.2090	2-1/2	12
7012-3	.2130	2-1/2	12
7012-7/32	.2188	2-1/2	12
7012-2	.2210	2-5/8	12
7012-1*	.2280	2-5/8	12
7012-15/64	.2344	2-5/8	12
7012-1/4*	.2500	2-3/4	12
7012-17/64	.2656	2-7/8	12
7012-9/32	.2812	2-15/16	12
7012-19/64	.2969	3-1/16	12
7012-5/16*	.3125	3-3/16	12
7012-21/64	.3281	3-5/16	12
7012-11/32	.3438	3-7/16	12
7012-23/64	.3594	3-1/2	12

EDP No./ Size	Decimal Equivalent	Flute Length	Overall Length
7012-3/8*	.3750	3-5/8	12
7012-25/64	.3906	3-3/4	12
7012-13/32	.4062	3-7/8	12
7012-27/64	.4219	3-15/16	12
7012-7/16*	.4375	4-1/16	12
7012-29/64	.4531	4-3/16	12
7012-15/32	.4688	4-5/16	12
7012-31/64	.4844	4-3/8	12
7012-1/2*	.5000	4-1/2	12





## **6" Aircraft Extension Drills**

List No. 7006

135° Split Point / Black Oxide Treated / HSS

List No. CS6X\* 135° Split Point / Surface Treated

Description: The flute length on these drills is the same as a standard jobber drill. Single piece construction.

Application: For drilling holes in "hard-to-reach" places, especially in aircraft assembly work.



EDP No./	Decimal	Flute	Overall	EDP No./	Decimal	Flute	Overall
Size	Equivalent	Length	Length	Size	Equivalent	Length	Length
7006-60	.0400	11/16	6	7006-21*	.1590	2-1/8	6
7006-59	.0410	11/16	6	7006-20*	.1610	2-1/8	6
7006-58	.0420	11/16	6	7006-19	.1660	2-1/8	6
7006-57	.0430	3/4	6	7006-18	.1695	2-1/8	6
7006-56	.0465	3/4	6	7006-11/64*	.1719	2-1/8	6
7006-3/64	.0469	3/4	6	7006-17	.1730	2-3/16	6
7006-55	.0520	7/8	6	7006-16	.1770	2-3/16	6
7006-54	.0550	7/8	6	7006-15	.1800	2-3/16	6
7006-53	.0595	7/8	6	7006-14	.1820	2-3/16	6
7006-1/16*	.0625	7/8	6	7006-13	.1850	2-5/16	6
7006-52	.0635	7/8	6	7006-3/16*	.1875	2-5/16	6
7006-51	.0670	1	6	7006-12	.1890	2-5/16	6
7006-50	.0700	1	6	7006-11*	.1910	2-5/16	6
7006-49	.0730	1	6	7006-10*	.1935	2-7/16	6
7006-48	.0760	1	6	7006-9	.1960	2-7/16	6
7006-5/64*	.0781	1	6	7006-8	.1990	2-7/16	6
7006-47	.0785	1	6	7006-7	.2010	2-7/16	6
7006-46	.0810	1-1/8	6	7006-13/64	.2031	2-7/16	6
7006-45	.0820	1-1/8	6	7006-6	.2040	2-1/2	6
7006-44	.0860	1-1/8	6	7006-5	.2055	2-1/2	6
7006-43	.0890	1-1/4	6	7006-4	.2090	2-1/2	6
7006-42	.0935	1-1/4	6	7006-3	.2130	2-1/2	6
7006-3/32*	.0938	1-1/4	6	7006-7/32*	.2188	2-1/2	6
7006-41	.0960	1-3/8	6	7006-2	.2210	2-5/8	6
7006-40*	.0980	1-3/8	6	7006-1*	.2280	2-5/8	6
7006-39	.0995	1-3/8	6	7006-A	.2340	2-5/8	6
7006-38	.1015	1-7/16	6	7006-15/64*	.2344	2-5/8	6
7006-37	.1040	1-7/16	6	7006-B	.2380	2-3/4	6
7006-37	.1065	1-7/16	6	7006-C	.2420	2-3/4	6
7006-30 7006-7/64*	.1094	1-1/10	6	7006-D	.2460	2-3/4	6
7006-7764° 7006-35	.1100	1-1/2	6	7006-1/4*	.2500	2-3/4	6
			-				-
7006-34	.1110	1-1/2	6	7006-E	.2500	2-3/4	6
7006-33	.1130	1-1/2	6	7006-F	.2570	2-7/8	6
7006-32	.1160	1-5/8	6	7006-9/32*	.2812	2-15/16	6
7006-31	.1200	1-5/8	6	7006-5/16*	.3125	3-3/16	6
7006-1/8*	.1250	1-5/8	6	7006-3/8*	.3750	3-5/8	6
7006-30*	.1285	1-5/8	6	la addition to	Havring OCOV -!	a aveilable	
7006-29*	.1360	1-3/4	6		llowing CS6X sizes are		
7006-28	.1405	1-3/4	6	CS6X-25/64	.3906	3-3/4	6
7006-9/64*	.1406	1-3/4	6	CS6X-13/32	.4062	3-7/8	6
7006-27	.1440	1-7/8	6	CS6X-27/64	.4219	3-15/16	6
7006-26	.1470	1-7/8	6	CS6X-7/16*	.4375	4-1/16	6
7006-25	.1495	1-7/8	6	CS6X-29/64	.4531	4-3/16	6
7006-24	.1520	2	6	CS6X-15/32	.4688	4-5/16	6
7006-23	.1540	2	6	CS6X-31/64	.4844	4-3/8	6
7006-5/32*	.1562	2	6	CS6X-1/2*	.5000	4-1/2	6

<sup>\*</sup>Please specify CS6X when ordering.



## **Hex Shank Multi Step Drills**List No. MSD-HEX

Titanium Nitride Coated / 1/4" Hex Shank / Split Point



Description: Graduated step design creates clean, accurate, bur free holes of multiple diameters in all sheet metals up to 1/8" thick. Self starting tip eliminates the needfor pilot hole drilling. Hex shank for quick fit use in portable power tools.

Application: Junction boxes, switch boxes, metal studs, electrical appliances, lighting fixtures, PVC, plexiglass and auto body repair.

## **An Entire Drill Set In One Drill**



- Titanium Nitride Coated for extended life and increased performance
- Cuts steel plate, stainless steel, sheet metal and tubing
- 1/4" Hex shank for use in QCD (quick change driver)
- Self starting, split-point bites right in, reduces walking
- Step size laser marked onto tool
- 2 flute design provides balanced, symmetrical and faster, cleaner holes
- Great in cordless impact drivers

Perfect for use in battery powered drills because they cut quickly with

low power consumption

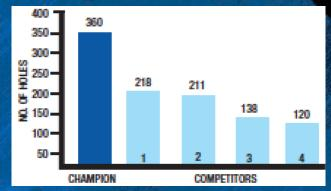


### **MSD-HEX Performance**

65% more holes than the nearest competitor

Life Testing performed on Champion MSD-Hex Drills versus four competitor products. Test parameters included:

> Fixed force of 50lbs 1/2" hole to be drilled Maximum time limit of 60 seconds allowed Maximum 360 holes per bit recorded



EDP No./ Diameter	Size Range
MSD-HEX-1	1/8-1/2 (13 Step)
MSD-HEX-3	1/4-3/4 (9 Step)
MSD-HEX-4	3/16-7/8 (12 Step)
MSD-HEX-13	1/4X1-1/8 (13 Step)
EDP No.	Contents
MSD-HEX-SET	MSD-HEX-1, MSD-HEX-3, MSD-HEX-4 & QCD
EDP No.	Contents
ELEC-KIT	MSD-HEX-13, CT3 hole cutters(7/8, 1-1/8,1-3/8) and QCD (Quick Change Driver)
EDP No.	Contents

#### 1/4" SHANK EXTENSIONS List No. OCD-EXT-6/12/24

EDP No.	Description
QCD-EXT-6*	6" Extension drive for 1/4" hex shank tools
QCD-EXT-12*	12" Extension drive for 1/4" hex shank tools
QCD-EXT-24*	24" Extension drive for 1/4" hex shank tools * Will only accomodate 1/4" shanks



- Industrial quality quick change driver extensions for 1/4" shank tools with hex shanks
- Designed for one-handed quick release
- Carbon steel manufacture for extended tool life
- Fits old and new 1/4" hex shanks with or without power groove



## **Multi Step Drills** List No. MSD

2 Flute / HSS / Split Point



Description: Graduated step design creates clean, accurate, bur free holes of multiple diameters in all sheet metals up to 1/8" thick. Self starting tip eliminates the need for pilot hole drilling, while the balanced double flute design provides less chattering.


Application: Junction boxes, switch boxes, metal studs, electrical appliances, lighting fixtures, PVC, plexiglass and auto body repair.


EDP No./ Diameter	No. of Steps	Size Range
MSD-1/2 x 1/8	13	1/8-1/2 x 32nds
MSD-1/2 x 3/16	6	3/16-1/2 x 16ths
MSD-7/8 x 1/4	9	single hole 7/8
MSD-3/4 x 1/4	9	1/4-3/4 x 16ths
MSD-7/8 x 3/16	12	3/16-7/8 x 16ths
MSD-1-1/8 x 7/16	12	7/16-1-1/8 x 16ths
MSD-3/8	1	single hole - 3/8
MSD-1/2	1	single hole - 1/2
MSD-1 x 9/16*	9	9/16-1 x 16ths
MSD-1-3/8 x 1/4	10	1/4-1-3/8 x 16ths
MSD-1-3/8 x 3/4	10	1/4-1-3/8 x 16ths
MSD-1-1/8 x 1/4	1	single hole - 1-1/8
MSD-1-1/2 x 1/4 *MSD-1 x 9/16 has no drill point	11	1/4-1-1/2 x 8ths

**EDP No. Contents** 

MSD-SET MSD-1/2 x 1/8, MSD-1/2 x 3/16, MSD-3/4 x 1/4







#### **CROSS REFERENCE:**

CHAMPION MSD	UNIBIT®	KLEIN®	VARIBIT®	BOSCH®	MK MORSE®
1/2X1/8	#1	59001	VB1	SDH1	ESD01
7/8X3/16	#4	590014	VB8	SDH2	ESD03
3/4X1/4	#3	59003	VB3	SDH3	ESD04
7/8X1/4	#11	59008	VB7	SDH5	ESD10
3/8	#12	59007	VB6	SDH12	ESD06
1/2	#10	59007	VB6	SDH8	ESD07
1X9/16	#20	59002	VB2	SDH7	ESD08
1/2X3/16	#2	59005	VB4	SDH6	ESD02
1-3/8X1/4	#5	59004	VB12		
1-1/8X1/4	#13	590011	VB11	SDH11	ESD05



### **Locksmith Drills** List No. CT705

**Carbide Tipped / Straight Flute** 

#### **Description & Application:**

For non-precision drilling of hardened steel and safes. Ideal for drilling and extracting broken hardened bolts, such as grade 5 and grade 8.

EDP No./ Diameter	Decimal Equivalent	Flute Length	Overall Length	EDP No./ Diameter	Decimal Equivalent	Flute Length	Overall Length
CT705-1/8	.1250	1-1/2	2-3/4	CT705-1/4X6	.2500	4-1/4	6
CT705-5/32	.1562	1-7/8	3	CT705-5/16X4	.3125	2-1/2	4
CT705-3/16	.1875	1-7/8	3	CT705-5/16X6	.3125	4-1/4	6
CT705-7/32	.2187	2-1/2	4	CT705-3/8X6	.3750	4	6
CT705-1/4X4	.2500	2-1/2	4	CT705-1/2X6	.5000	4	6



### **Die Drills** List No. CT605

Carbide Tipped /118° Point / Straight Flute



#### **Description & Application:**

For precision drilling of hardened steel and armor plate in the range of 48 to 65 Rockwell C. Drill body is reduced in size to prevent galling when drilling hard steels.

Use a constant flow of coolant and clear chips frequently. A light feed with steady pressure at 75-100 SFM (surface feed/minute) is recommended.

EDP No./ Diameter	Decimal Equivalent	Shank Diameter	Flute Length	Overall Length
CT605-3/16	.1875	11/64	1-1/2	3-1/2
CT605-7/32	.2188	13/64	1-3/4	3-3/4
CT605-1/4	.2500	7/32	2	4
CT605-9/32	.2812	1/4	2-1/4	4-1/4
CT605-5/16	.3125	9/32	2-1/2	4-1/2
CT605-11/32	.3438	5/16	2-3/4	4-3/4
CT605-3/8	.3750	11/32	3	5
CT605-13/32	.4062	3/8	3	5-1/4
CT605-7/16	.4375	13/32	3	5-1/2
CT605-15/32	.4688	7/16	3-1/4	5-3/4

EDP No./ Diameter	Decimal Equivalent	Shank Diameter	Flute Length	Overall Length
CT605-1/2	.5000	15/32	3-1/2	6
CT605-17/32	.5312	1/2	3-1/2	6
CT605-9/16	.5625	17/32	3-1/2	6
CT605-19/32	.5938	9/16	4	7
CT605-5/8	.6250	19/32	4	7
CT605-21/32	.6562	5/8	4-1/2	7-1/2
CT605-11/16	.6875	21/32	4-1/2	7-1/2
CT605-23/32	.7188	11/16	4-3/4	8
CT605-3/4	.7500	11/16	4-3/4	8-1/4



### Glass & Tile Drills List No. CT505

High Temperature Brazed Carbide Spear Point / Tool Steel Body



Description & Application:
Drill glass, tile, porcelain and
ceramic. Use constant flow of
coolant and clear chips frequently.
A light feed with steady pressure at
25 SFM (300 to 600 RPM) is
recommended.
Material should be beaked with

Material should be backed with wood or rubber for support during drill breakthrough. Avoid vibration and excessive stress. Keep drill sharp to eliminate excessive pressure.

EDP No./ Diameter	Decimal Equivalent	Flute Length	Overall Length	EDP No./ Diameter	Decimal Equivalent	Flute Length	Overall Length
CT505-1/8	.1250	7/64	2-1/2	CT505-7/16	.4375	3/8	3-1/2
CT505-3/16	.1875	5/32	2-1/2	CT505-1/2	.5000	7/16	3-1/2
CT505-1/4	.2500	7/32	2-1/2	CT505-9/16	.5625	1/2	4
CT505-5/16	.3123	1/4	2-3/4	CT505-5/8	.6250	9/16	4
CT505-3/8	.3750	5/16	3-1/8				



## Carbide Tipped Jobber Drills List No. 705CT

Non-Ferrous Applications / 118° Drill Point

**Description & Application:** 

For drilling cast iron, cast steel, bronze, hard copper, aluminum and other hard and abrasive nonferrous materials.

Not recommended for use in steel.



EDP No./ Diameter	Decimal Equivalent	Flute Length	Overall Length
705CT-1/8	.1250	1-5/8	2-3/4
705CT-9/64	.1406	1-3/4	2-7/8
705CT-5/32	.1562	2	3-1/8
705CT-11/64	.1719	2-1/8	3-1/4
705CT-3/16	.1875	2-5/16	3-1/2
705CT-13/64	.2031	2-7/16	3-5/8
705CT-7/32	.2188	2-1/2	3-3/4
705CT-15/64	.2344	2-5/8	3-7/8
705CT-1/4	.2500	2-3/4	4
705CT-17/64	.2656	2-7/8	4-1/8
705CT-9/32	.2812	2-15/16	4-1/4
705CT-19/64	.2969	3-1/16	4-3/8
705CT-5/16	.3125	3-3/16	4-1/2

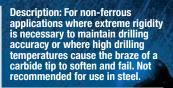
EDP No./ Diameter	Decimal Equivalent	Flute Length	Overall Length
705CT-21/64	.3281	3-5/16	4-5/8
705CT-11/32	.3438	3-7/16	4-3/4
705CT-23/64	.3594	3-1/2	4-7/8
705CT-3/8	.3750	3-5/8	5
705CT-25/64	.3906	3-3/4	5-1/8
705CT-13/32	.4062	3-7/8	5-1/4
705CT-27/64	.4219	3-15/16	5-3/8
705CT-7/16	.4375	4-1/16	5-1/2
705CT-29/64	.4531	4-3/16	5-5/8
705CT-15/32	.4688	4-5/16	5-3/4
705CT-31/64	.4844	4-3/8	5-7/8
705CT-1/2	.5000	4-1/2	6



Solid Carbide Drills List No. 105

118° Drill Point





Application: Cast iron, aluminum, copper, plastics, bronze and other abrasive materials.

EDP No./ Diameter	Flute Length	Overall Length
105-1/32	1/2	1-1/4
105-3/64	3/4	1-1/2
105-1/16	3/4	1-1/2
105-5/64	7/8	1-3/4
105-3/32	1	2
105-7/64	1-1/4	2-1/4
105-1/8	1-1/4	2-1/4
105-9/64	1-3/8	2-1/2
105-5/32	1-3/8	2-1/2
105-11/64	1-5/8	2-3/4
105-3/16	1-5/8	2-3/4
105-13/64	1-3/4	3
105-7/32	1-3/4	3
105-15/64	2	3-1/4
105-1/4	2	3-1/4
105-17/64	2-1/8	3-1/2
105-9/32	2-1/8	3-1/2

EDP No./ Diameter	Flute Length	Overall Length
105-19/64	2-3/8	3-3/4
105-5/16	2-3/8	3-3/4
105-21/64	2-1/2	4
105-11/32	2-1/2	4
105-23/64	2-3/4	4-1/4
105-3/8	2-3/4	4-1/4
105-25/64	2-7/8	4-1/2
105-13/32	2-7/8	4-1/2
105-27/64	2-7/8	4-1/2
105-7/16	2-7/8	4-1/2
105-29/64	3	4-3/4
105-15/32	3	4-3/4
105-31/64	3	4-3/4
105-1/2	3	4-3/4



### **Double End Sheeter Drills List No. 1805**

135° Split Point / Black Steam Oxide Surface Treated / HSS

**Description: For drilling sheet** metal. The split point insures proper centering and easy penetration, while the short flute and overall length provide rigidity.

Application: Metal building erection, automobile and truck manufacturing and auto body





EDP No./ Diameter	Decimal Equivalent	Flute Length	Overall Length
1805-30	.1285	1/2	2
1805-7/64	.1093	1/2	2
1805-1/8	.1250	1/2	2
1805-9/64	.1406	1/2	2
1805-5/32	.1562	1/2	2

EDP No./ Diameter	Decimal Equivalent	Flute Length	Overall Length
1805-3/16	.1875	1/2	2
1805-7/32	.2187	1/2	2
1805-1/4	.2500	1/2	2



## **Corrugated Construction Drills**

**List No. 2005** 

135° Split Point / Black & Bright Finish/ HSS





Description: 135° split point and short high helix flute design for self centering, easy penetration and efficient chip removal.

Application: For use in the erection and assembly of corrugated metal buildings.

EDP No./ Diameter	Decimal Equivalent	Flute Length	Overall Length	EDP No./ Diameter	Decimal Equivalent	Flute Length	Overall Length
2005-1X2-1/4	.2280	1-5/16	2-1/4	2005-1X4-1/2	.2280	1-5/16	4-1/2
2005-1X3	.2280	1-5/16	3	2005-1X6	.2280	1-5/16	6



### **Pilot Drill for Hole Saws** List No. 705-Pilot

118° Spilt Point / Bright Finish / HSS





Description: Triple slab 1/4" pilot drills feature a self centering 118° split point to fit most styles of hole saw arbors. Notches ground into the shank allow adjustment for varying depth hole saws.

**Application: Used with hole** saws.

EDP No./ Diameter	Decimal Equivalent	Flute Length	Overall Length
705-Pilot	.2500	1-5/16	4
705-Pilot-iPac	.2500	1-5/16	4



## **Drill Gauge Plates**

**High Quality Hardened Steel/ Stain Resistant** 



Description: High quality hardened steel, stain resistant, satin, chrome finish.

Application: Offers a quick and accurate method of checking drill and rod sizes.

EDP No.	Description
G60	1 - 60
G29	1/16 - 1/2 x 64ths
G26	A - Z
GM57	1.0 - 5.9mm
GM30	1.5 - 12.5mm





## **BruteLube Cutting Fluid & Wax** List No. XLUB

Description: Multi-purpose cutting and tapping fluid specially formulated to extend tool life and reduce chip welding. Provides a precision finish with closer tolerances on finished work. Complies with OSHA regulations and contains no 1,1,1 Trichloroethane. Formulated to cling to tools for a continuous shield against friction and heat.

### List No. XLUB-WAX

Description: Formulated to extend tool life, reduce chip welding and clings to the tool at any angle, including overhead operations. Continuous shield against friction and heat, reducing tool costs and work piece scrap. Provides a close tolerance precision finish. Effective on stainless steel, aluminum, and exotic alloys.



EDP No.	Description
XLUB4	4 oz.
XLUB16	16 oz.
XLUB128	1 gallon
XLUB-WAX-2	2 oz.
XLUB-WAX-16	16 oz.
XLUB-STICK-16	16 oz.

See pages 163-164 for BruteLube Material Safety Data Sheets



### **Hex Shank Bridge Reamers** List No. XL86

Left Hand Spiral Flute / Right Hand Cut / HSS / Heavy Duty



Description: Use in rotary impact sockets, high helix is faster & chips less than standard helix in impact wrench applications. Shank diameter for each reamer matches socket

Application: Aligning & enlarging holes in heavy duty structural steel applications

EDP No./ Diameter	Point Diameter	Flute Length	Overall Length	Hex Dia.
XL86-11/16	11/32	5-3/4	9-3/16	1-1/16
XL86-13/16	35/64	6-3/8	9-3/4	1-1/4
XL86-15/16	11/16	7	10-13/16	1-7/16
XL86-1-1/16	13/16	7	10-15/16	1-5/8
XL86-1-3/16	57/64	7	10-31/32	1-13/16
XL86-1-5/16	1-1/16	7	11-5/16	2
XL86-1-3/8	1-1/16	7-3/8	10	2
XL86-1-7/16	1-1/8	7-3/8	10	2
XL86-1-1/2	1-1-3/16	7-3/8	10	2
XL86-1-9/16	1-1/4	7-3/8	10	2
XL86-1-5/8	1-5/16	7-1/2	13	2

- Designed for aligning and enlarging holes in heavy duty structural steel bridge and ship building
- Hex shank is engineered to enable use in impact sockets for pneumatic and electric power tools
- Heavy duty reaming of irregular and misaligned holes
- Operator can use same power tool for reaming and driving the structural bolts





## **Hex Shank Magnetic Bridge Reamers**

List No. XL86M

Left Hand Spiral Flute / Right Hand Cut / HSS / Heavy



Description: Use in rotary impact sockets, high helix is faster & chips less than standard helix in impact wrench applications. Shank diameter for each reamer matches socket

for each reamer matches socket size

Application: Angliling & enarging the holes in heavy duty structural steel applications

EDP No./ Diameter	Point Diameter	Flute Length	Overall Length	Hex Dia.
XL86M-11/16	11/32	5-3/4	9-3/16	1-1/16
XL86M-13/16	35/64	6-3/8	9-3/4	1-1/4
XL86M-15/16	11/16	7	10-13/16	1-7/16
XL86M-1-1/16	13/16	7	10-15/16	1-5/8
XI 86M-1-3/16	57/64	7	10-31/32	1-13/16

- 2 Embedded Magnets To Secure Reamer In Socket For Safety
- Align, enlarge, de-bur holes in structural steel, including stainless steel and tough alloys
- Spiral flute for ejecting chips forward and away from the operator
- For use in electric and pneumatic tools and sockets



### **Hex Shank Car Reamers** List No. HX80

Straight Flute / Right Hand Cut / HSS



List No. HX82 Left Hand Spiral Flute / Right Hand Cut / HSS



Description: Short length for use in tight areas.

Application: For use in electric and pneumatic tools & sockets.

**Description: Spiral flute for** ejecting chips forward and away from the operator. Short length for use in tight areas.

**Application: For use in** electric and pneumatic tools & sockets.

EDP No./	Point	Flute	Overall	Hex	EDP No./	Point	Flute	Overall	Hex
Diameter	Diameter	Length	Length	Dia.	Diameter	Diameter	Length	Length	Dia.
HX80-11/16	11/32	5-3/16	7	1-1/16	HX82-11/16	11/32	5-3/16	7	1-1/16
HX80-13/16	35/64	5-3/16	7	1-1/4	HX82-13/16	35/64	5-3/16	7	1-1/4
HX80-15/16	11/16	5-3/16	7	1-7/16	HX82-15/16	11/16	5-3/16	7	1-7/16
HX80-1-1/16	13/16	5-3/16	7	1-5/8	HX82-1-1/16	13/16	5-3/16	7	1-5/8
HX80-1-3/16	57/64	5-3/16	7	1-13/16	HX82-1-3/16	57/64	5-3/16	7	1-13/16

Hex shank sizes are the same size as the required nut



## **Hex Shank Magnetic Car Reamers**

List No. HX82M

Left Hand Spiral Flute / Right Hand Cut / HSS / Magnetic Shank



**Description: Short length for** use in tight areas.

Application: For use in electric and pneumatic tools & sockets.

EDP No./ Diameter	Point Diameter	Flute Length	Overall Length	Hex Dia.
HX82M-11/16	11/32	5-3/16	7	1-1/16
HX82M-13/16	35/64	5-3/16	7	1-1/4
HX82M-15/16	11/16	5-3/16	7	1-7/16
HX82M-1-1/16	13/16	5-3/16	7	1-5/8
HX82M-1-3/16	57/64	5-3/16	7	1-13/16

- Align, enlarge, de-bur holes in structural steel, including stainless steel and tough alloys
  - Used in rotary impact sockets, high helix cuts faster and chips less than standard helix in impact wrench applications

• 2 Embedded Magnets To Secure Reamer In Socket For Safety

 Shank diameter for each reamer matches socket size for bolt which will be driven

Hex shank sizes are the same size as the required nut







### **Maintenance Reamers** List No. SA80

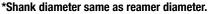
1/2" Straight Shank\* / Left Hand Helix / Right Hand Cut / Collar Stop / HSS



Description: Enlarge and align existing holes. Effortlessly fits into small holes.

Application: Used in steel erection, automotive, truck & trailer manufacturing and repair. Quickly aligns structural steel. Cuts stainless steel & tough alloys. Deburs welded & punched holes. Ideal for maintenance & repair. Reduce cutting speeds and feeds when cutting aluminum.

EDP No./	Decimal	No. of	Point	Flute	Overall
Diameter	Equivalent	Flutes	Diameter	Length	Length
SA80-5/16*	.3125	4	.176	3	4-3/4
SA80-3/8*	.3750	4	.188	3	5
SA80-7/16*	.4375	4	.218	3-1/4	5-1/4
SA80-1/2	.5000	5	.230	3-15/16	5-15/16
SA80-9/16	.5625	5	.2925	3-15/16	5-15/16
SA80-5/8	.6250	5	.259	4-1/2	6-9/16
SA80652	.6520	5	.293	4-3/4	6-9/16
SA80-11/16	.6875	5	.3125	4-1/2	6-9/16
SA80-3/4	.7500	5	.453	4-15/16	7
SA80776	.7760	5	.461	5-3/16	7
SA80-13/16	.8125	5	.5155	4-15/16	7
SA80-7/8	.8750	5	.580	5-3/16	7-1/4
SA80-15/16	.9375	5	.6425	5-3/16	7-1/4
SA80-1	1.0000	5	.708	5-3/16	7-1/4
SA80-1-1/16	1.0625	5	.753	5-7/16	7-1/4
SA80-1-1/8**	1.1250	5	.810	5-7/16	7-1/4
SA80-1-1/4**	1.2500	5	.930	5-11/16	7-1/2
SA80-1-3/8**	1.3750	5	.930	5-11/16	7-1/2
SA80-1-1/2**	1.5000	5	1.185	5-11/16	7-1/2



\*\*3/4" flatted shank

Sizes .652 and .776 are specifically for shoulder bolts used on truck frames.





## **Bridge Reamers**List No. 982

Taper Shank / Left Hand Spiral Flute / Right Hand Cut /



Description: Cut with a shearing action, sending chips forward and generally give superior hole quality and bind less than the straight flute design. Can be used in RB65 and RB65E magnetic drill presses.

Application: Bridge building, erection and ship building industries. Not for use with regular hand drills - used

EDP No./ Diameter	Point Diameter	Overal Length	Flute Length	Shank No.	EDP No./ Diameter	Point Diameter	Overal Length	Flute Length	Shank No.
982-7/16	1/4	8-1/4	4-3/8	2	982-1-1/16	3/4	12	7-3/8	3
982-1/2	9/32	9	5-1/8	2	982-1-1/8	13/16	12	7-3/8	3
982-9/16	11/32	9	5-1/8	2	982-1-3/16	7/8	12	7-3/8	3
982-5/8	3/8	10	6-1/8	2	982-1-1/4	15/16	13	7-3/8	4
982-11/16	25/64	11-3/4	7-1/8	3	982-1-5/16	1	13	7-3/8	4
982-3/4	7/16	12	7-3/8	3	982-1-3/8	1-1/16	13	7-3/8	4
982-13/16	1/2	12	7-3/8	3	982-1-7/16	1-1/8	13	7-3/8	4
982-7/8	9/16	12	7-3/8	3	982-1-1/2	1-3/16	13	7-3/8	4
982-15/16	5/8	12	7-3/8	3	982-1-9/16	1-1/4	13	7-3/8	4
982-1	13/16	12	7-3/8	3	982-1-5/8	1-5/16	14-3/8	7-1/2	4



### **Bridge Reamers** List No. 980

Taper Shank / Straight Flute / Right Hand Cut / HSS

Description: Engineered for heavy duty use in the reaming of off size, misshapen or misaligned holes in structural steel. Easy to hand regrind

and when bound in the hole are easy to dislodge. Can be used in RB65E

Application: Bridge building, steel erection and ship building indus-

EDP No./ Diameter	Point Diameter	Overall Length	Flute Length	Shank No.	EDP No./ Diameter	Point Diameter	Overall Length	Flute Length	Shank No.
980-7/16	1/4	8-1/4	4-3/8	2	980-15/16	5/8	12	7-3/8	3
980-1/2	9/32	9	5-1/8	2	980-1	11/16	12	7-3/8	3
980-9/16	11/32	9	5-1/8	2	980-1-1/16	3/4	12	7-3/8	3
980-5/8	3/8	10	6-1/8	2	980-1-1/8	13/16	12	7-3/8	3
980-11/16	25/64	11-3/4	7-1/8	3	980-1-3/16	7/8	12	7-3/8	3
980-3/4	7/16	12	7-3/8	3	980-1-1/4	15/16	13	7-3/8	4
980-13/16	1/2	12	7-3/8	3	980-1-5/16	1	13	7-3/8	4
980-7/8	9/16	12	7-3/8	3					

## CHAMPION)

## **Taper Pin Reamers List No. 776**

Straight Flute / Square Drive / HSS



List No. 778
Slow Spiral / Square Drive / HSS



List No. 777
Fast Spiral / Round Shank / HSS

Description: Taper pin hand reamers have a square shank for use by hand

in tap and reamer wrenches.
These reamers have a taper of 1/4"

Application: Often used as "mini" bridge reamers or for deburring the back of holes. The straight flute draws the chips back toward the power source. Used to ream holes by hand into which standard taper pins will fit.

Description: These reamers have a taper of 1/4" per foot, and are used to

ream holes by machine into which

Application: Same as other taper pin reamers but at higher production rates.

No. 776	No. 777	No. 778	Nominal	Diameter	Flute	Overall
Straight Flute	Fast Spiral	Slow Spiral	Small End	Large End	Length	Length
776-7/0	777-7/0	778-7/0	.0497	.0666	13/16	1-13/16
776-6/0	777-6/0	778-6/0	.0611	.0806	15/16	1-15/16
776-5/0	777-5/0	778-5/0	.0719	.0966	1-3/16	2-3/16
776-4/0	777-4/0	778-4/0	.0869	.1142	1-5/16	2-5/16
776-3/0	777-3/0	778-3/0	.1029	.1302	1-5/16	2-5/16
776-2/0	777-2/0	778-2/0	.1137	.1462	1-9/16	2-9/16
776-0	777-0	778-0	.1287	.1638	1-11/16	2-15/16
776-1	777-1	778-1	.1447	.1798	1-11/16	2-15/16
776-2	777-2	778-2	.1605	.2008	1-15/16	3-3/16
776-3	777-3	778-3	.1813	.2294	2-5/16	3-11/16
776-4	777-4	778-4	.2071	.2604	2-9/16	4-1/16
776-5	777-5	778-5	.2409	.2994	2-13/16	4-5/16
776-6	777-6	778-6	.2773	.3540	3-11/16	5-7/16
776-7	777-7	778-7	.3297	.4220	4-7/16	6-5/16
776-8	777-8	778-8	.3971	.5050	5-3/16	7-3/16
776-9	777-9	778-9	.4805	.6066	6-1/16	8-5/16
776-10	777-10	778-10	.5799	.7216	6-13/16	9-5/16




## Carbide Tipped Hole Cutters List No. CT3



Description: Three carbide tips, pilot drill and ejector spring. Features a 1/4" hex shank for use in impact drivers and cordless electric drills

Application: For drilling sheet metal up to 1/8" thick. Ideal for the electrical, HVAC, and sheet metal trades.



#### 1 Special tungsten carbide teeth

- Excellent wear and heat resistance
- Cuts stainless steel and tough alloys

#### 2 One piece construction

- · No assembly required
- Stable accurate drilling

#### 3 Ejector spring (Standard)

• Ejects the slug, thus saving time

#### 4 Safety collar stop

 Prevents over penetration for safer, faster operation.





#### **Applications**

- Junction / Switch Boxes
- Metal Studs
- Electrical Appliances
- Lighting Fixtures
- Auto Body Repair
- Truck / Trailer Frames
- Ductile Pipe

The CT3 CARBIDE TIPPED HOLE CUTTER is the ideal solution for drilling holes in sheet metal when using cordless drills

- Perfect for use in battery powered drills because they cut quickly and use very little power
- Engineered for cutting thin materials up to 1/8" with fast, clean cuts everytime
- Cut stainless steel, sheet metal and tubing
- 1/4" Hex Shank for use in impact drivers, cordless electric drills and QCD (quick-change driver)
- See page 141 of the sets section for the full range of CT3 plastic cased sets

## Up to 150 holes with each cutter in Stainless Steel

EDP No./ Size	EDP No./ Size
CT3-5/8	CT3-1-1/16
CT3-11/16	CT3-1-1/8
CT3-3/4	CT3-1-3/16
CT3-13/16	CT3-1-1/4
CT3-7/8	CT3-1-5/16
CT3-15/16	CT3-1-3/8
CT3-1	

EDP No./ Size	Description
CT3-PILOT	Pilot Drill (1-9/16" OAL)
CT3-SCREW	Screw for CT3 Hole Cutter
CT3-SPRING	Spring for CT3 Hole Cutter
EDP No./ Size	Contents
ELEC-KIT	MSD-HEX-13, CT3-7/8, CT3-1-1/8, CT3-1-3/8 and OCD


CHAMPION List No. CT5

## **Carbide Tipped Hole Cutters**



**Description: Carbide tipped hole** cutter features ultra hard tungsten carbide teeth, pilot drill and ejector

Application: For cutting steel plate, iron, aluminum, copper, cast iron, stainless steel, FRP and plastics up to 3/16" thick. Ideal for electrical, mechanical and HVAC contractors.



- Cut longer and faster than holesaws and twist drills, increasing productivity on the job
- Perfect portable tool for the professional electrician, plumber, mechanic and contractor
- Better than bi-metal holesaws
- For cutting steel plate, iron, aluminum, copper, cast iron, stainless steel, FRP (i.e fiberglass) and
- 9/16" to 2-5/8" have 3/8" shank, 2-3/4" to 5" have 1/2" shank
  See page 141 of the sets section for the full range of CT5 plastic cased sets

EDP No./	EDP No./	EDP No./	EDP No./
Size	Size	Size	Size
CT5-9/16	CT5-1-3/8	CT5-2-1/4	CT5-3-1/4
CT5-5/8	CT5-1-7/16	CT5-2-5/16	CT5-3-3/8
CT5-11/16	CT5-1-1/2	CT5-2-3/8	CT5-3-1/2
CT5-3/4	CT5-1-9/16	CT5-2-7/16	CT5-3-5/8
CT5-13/16	CT5-1-5/8	CT5-2-1/2	CT5-3-3/4
CT5-7/8	CT5-1-11/16	CT5-2-9/16	CT5-3-7/8
CT5-15/16	CT5-1-3/4	CT5-2-5/8	CT5-4
CT5-1	CT5-1-13/16	CT5-2-11/16	CT5-4-1/8
CT5-1-1/16	CT5-1-7/8	CT5-2-3/4	CT5-4-1/4
CT5-1-1/8	CT5-1-15/16	CT5-2-13/16	CT5-4-3/8
CT5-1-3/16	CT5-2	CT5-2-7/8	CT5-4-1/2
CT5-1-7/32	CT5-2-1/16	CT5-2-15/16	CT5-4-3/4
CT5-1-1/4	CT5-2-1/8	CT5-3	CT5-5
CT5-1-5/16	CT5-2-3/16	CT5-3-1/8	

#### 1 Special tungsten carbide teeth with carbide tip pocket

- Excellent wear and heat resistance
- Cuts stainless steel and tough alloysTip pocket for quicker chip extraction

#### 2 One piece construction

- No assembly requiredStable accurate drilling
- 3 Strong, heat resistant ejector spring
- . Ejects the slug saving time
- 4 Stepped pilot drill
- · Reduces tip impact

#### 5 Safety collar stop

 Prevents over penetration for safer, faster operation.

#### **Applications**

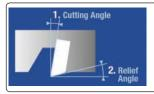
- Junction / Switch Boxes
- Metal Studs
- Appliances
- Auto Body Repair
- Truck Body Repair

#### SPEED RECOMMENDATIONS

Steel	Stainless Steel
700 - 1000	300 - 700
500 - 800	200 - 450
300 - 600	175 - 315
200 - 500	120 - 225
200 - 400	95 - 195
150 - 300	80 - 150
100 - 200	60 - 120
	700 - 1000 500 - 800 300 - 600 200 - 500 200 - 400 150 - 300

\* Sizes 9/16 thru 2-9/16 have 3/8" (10mm) shanks \* Sizes 2-5/8 thru 5 have 1/2" (13mm) shanks

EDP No./ Size	Description
CT5-PILOT	Pilot Drill (1-7/8" OAL)
CT5CO-PILOT	Cobalt Pilot Drill for stainless steel
CT5-SCREW	Screw for CT5 Hole Cutter
CT5-SPRING	Spring for CT5 Hole Cutter
CT5-PILOT-TCT	CarbideTipped Pilot Drill for abrasive materials



#### **Smooth Cutting Geometry**

Champion hole cutters are made with ultra-hard tungsten carbide teeth for cutting stainless and tough alloys. Relief angle permits discharge of metal chips for smooth cutting.





### **Carbide Tipped Hole Cutters List No. CT7**




**Description: Carbide tipped hole** cutter features special ultra hard tungsten carbide triple edge cutting system, pilot drill and ejector spring.

Application: For cutting steel plate, stainless steel, iron, aluminium, copper, cast iron, FRP and plastics up to 1"thick.

The perfect, portable tool for the professional electrician, plumber, merchanic and general contractor.







- 1 Special tungsten carbide teeth
- Excellent wear and heat resistance
- Cuts stainless steel and tough alloys

#### 2 One piece construction

- No assembly required
- Stable accurate drilling
- 3 Ejector Spring
- . Ejects the slug saving time

#### 4 Safety collar stop

 Prevents over penetration for safer, faster operation.

- Junction / Switch Boxes
- Metal Studs

**Applications** 

- Appliances
- Auto Body Repair
- Truck / Trailer Frames
- Ductile Pipe

- Cut longer and faster than holesaws and twist drills, increasing productivity on the job
- Perfect portable tool for the professional electrician, plumber, mechanic and contractor
- Better than bi-metal holesaws
- For cutting steel plate, iron, aluminum, copper, cast iron, stainless steel, FRP (i.e fiberglass) and plastics up to 1" thick
- 9/16" to 3" have 3/8" shank, 3-1/4" to 4-1/2" have 1/2" shank
- See page 141 of the sets section for the full range of CT7 plastic cased sets

EDP No./	EDP No./
Size	Size
CT7-9/16	CT7-1-13/16
CT7-5/8	CT7-1-7/8
CT7-11/16	CT7-1-15/16
CT7-3/4	CT7-2
CT7-13/16	CT7-2-1/8
CT7-7/8	CT7-2-1/4
CT7-15/16	CT7-2-3/8
CT7-1	CT7-2-1/2
CT7-1-1/16	CT7-2-9/16
CT7-1-1/8	CT7-2-5/8
CT7-1-3/16	CT7-2-3/4
CT7-1-1/4	CT7-2-7/8
CT7-1-5/16	CT7-3
CT7-1-3/8	CT7-3-1/4
CT7-1-7/16	CT7-3-1/2
CT7-1-1/2	CT7-3-5/8
CT7-1-9/16	CT7-4
CT7-1-5/8	CT7-4-1/8
CT7-1-11/16	CT7-4-1/4
CT7-1-3/4	CT7-4-1/2

EDP No./ Size	Description
CT7-PILOT	Pilot Drill (2-7/8" OAL)
CT7CO-PILOT	Cobalt Pilot Drill for stainless steel
CT7-SCREW	Screw for CT7 Hole Cutter
CT7-SPRING	Spring for CT7 Hole Cutter
CT7-PILOT-TCT	Carbide Tipped Pilot Drill for abrasive materials

## **Triple Edge Cutting System 2** Center 3 Inside Outside Champion CT7 hole cutters feature two sets of three cutting blades, each with different geometries. This unique system balances the cutting forces

enabling rapid, smooth drilling with better control.

SPEED RECOMMENDATIONS			
Diameter	Steel	Stainless Steel	
9/16 to 13/16	700 - 1000	300 - 700	
7/8 to 1-3/16	500 - 800	200 - 450	
1-1/4 to 1-9/16	300 - 600	175 - 315	
1-5/8 to 2	200 - 500	120 - 225	
2-1/16 to 2-3/8	200 - 400	95 - 195	
2-7/16 to 3	150 - 300	80 - 150	
3-1/16 to 6	100 - 200	60 - 120	

CHAMPION)

### **Carbide Tipped Hole Cutters List No. CT9**



Description: 2" depth of cut hole cutter features special ultra hard tungsten carbide triple edge cutting system, pilot drill and ejector spring.

**Application: Recommended for** drilling steel door lockset holes where extra cutting depth is required.





- 1 Special tungsten carbide teeth
- Excellent wear and heat resistance
- Cuts stainless steel and tough alloys

#### 2 One piece construction

- · No assembly required
- Stable accurate drilling

#### 3 Extra length tool body

. For extra length of cutting

## **Triple Edge Cutting System**



CT9 hole cutters feature triple-cutting geometry for ooth, fast cutting. The unique geometry delivers rapid chip removal and better control.

#### THE CHOICE FOR DRILLING LOCKSET AND DEADBOLT HOLES IN STEEL DOORS

- 2" depth for drilling thick materials
- 3/8" shanks
- 2-1/8" designed for door knob, 1-1/2" designed for dead bolt
- See page 141 of the sets section for the full range of CT9 plastic cased sets

EDP No./ Size	Shank Diameter
CT9-1-1/2	3/8
CT9-2-1/8	3/8

EDP No. / Size	Description
CT9-PILOT	Pilot Drill (4" OAL)
CT9-SCREW	Screw for CT9 Hole Cutter

## CHAMPION)

## **Carbide Tipped Hole Cutter Accessories**

### CT-EXT Hole Cutter Extensions **List No. CT-EXT**

- Extend CT5 and CT7 hole cutters by 4"
- Precision machined tool steel
- Will extend the reach of all 3/8" and 1/2" shank tools

## QCD Quick-Change Driver

#### List No. OCD

- Dual 1/4" and 3/8" drill and drive chuck
- 3/8" tools lock into position 1 / 1/4" tools lock into position 2
- Industrial quality with minimal runout (wobble)
- Fits all accessory types, all brands
- Fits old and new hex shanks with or without power groove

### **QCD-EXT Quick-Change Driver Extensions**

#### List No. OCD-EXT

- Industrial quality quick change extensions for 1/4" shank tools
- Designed for one-handed guick release
- Carbon steel manufacture for extended tool life
- Fits old and new 1/4" hex shanks with or without power groove



EDP No./ Size	Description
CT-EXT-3/8	5" x 3/8" shank extension for 3/8" shank CT5/CT7 cutters
CT-FXT-1/2	5" x 1/2" shank extension for 1/2" shank CT5/CT7 cutters



EDP No./ Size	Description
QCD	Quick Change Driver for 1/4" and 3/8" hex shank tools

EDP No./ Size	Description
QCD-EXT-6*	6" Extension drive for 1/4" hex shank tools
QCD-EXT-12*	12" Extension drive for 1/4" hex shank tools
QCD-EXT-24*	24" Extension drive for 1/4" hex shank tools

\* Will only accommodate 1/4" hex shanks





## **Sheet Metal Cutters**List No. SMC

**High Speed Steel / Surface Treated** 





Description: High speed steel cutters for fast cutting in sheet metal

Application: Drill perfect, bur free holes in sheet metal, plate materials and plastics in two depth of cut options (1/4" and 1/2").

Ideal for electrical / conduit, automotive frame and bodywork, PDR (paintless dent repair) and HVAC industries.











### **SMC CUTTERS**

- Fast cutting sheet metal cutters.
- Bur free holes in sheet metal, plate materials and plastics up to 1/2" thick.
- Surface treated high speed steel.
- 2 depth of cut options 1/4" and 1/2".
- Full range of pilots and arbors available.

1/4" Depth of Cut - 3/8-24 Thread - Use With Arbor SMC-ARBOR-1	1/2" Depth of Cut - 1/2-20 Thread - Use With Arbor SMC-ARBOR-2
EDP No. / Size	EDP No. / Size
SMC-1/4	SMC-13/16
SMC-5/16	SMC-7/8
SMC-3/8	SMC-15/16
SMC-7/16	SMC-1
SMC-1/2	SMC-1-1/16
SMC-9/16	SMC-1-1/8
SMC-5/8	SMC-1-3/16
SMC-3/4	SMC-1-1/4
	SMC-1-3/8
	SMC-1-1/2

SMC Cutter Speeds			
Size	STEEL	STAINLESS STEEL	ALUMINUM
1/4 to 1/2	500-900 RPM	350-800 RPM	1250-2500 RPM
9/16 to 13/16	300-500 RPM	250-350 RPM	750-1200 RPM
7/8 to 1-1/8	250-300 RPM	170-250 RPM	550-700 RPM
1-3/16 to 1-1/2	150-250 RPM	120-180 RPM	400-550 RPM

## **Sheet Metal Cutters - X-PAC**List No. SMC-XPAC

Description: Fully Assembled SMC-Cutter, SMC-ARBOR-1, SMC-PILOT-1 and SMC-WASHER-1

#### **EDP No. / Size**

SMC-XPAC-1/4 SMC-XPAC-5/16 SMC-XPAC-3/8

### **ARBORS**

EDP No./ Size	Description
SMC-ARBOR-1	Arbor for sizes 1/4" thru 3/4"
SMC-ARBOR-2	Arbor for sizes 13/16" thru 1-1/2"

## **PILOTS**

EDP No./ Size	Description		
SMC-PILOT-1	Pilot for sizes 1/4" thru 3/4"		
SMC-PILOT-2	Pilot for sizes 13/16" thru 1-1/2"		

(CHAMPION)

## **Sheet Metal Cutter Sets** & Accessories





Description: Produces fast, bur-free holes. Used mostly in hand held portable drills but can be used in a drill press.

Application: Sheet metal, plate materials and plastics up to 1/2" thick. Ideal for electrical/conduit, automotive frame and bodywork, PDR (paintless dent repair) and HVAC.

EDP No./ Size

Contents

13 Piece set contains SMC Sizes 1/4, 5/16, 3/8, 1/2, 9/16, 5/8 & 3/4, Arbor, Pilot, Hex Key, Small & Large Washer and Center Punch

SMC-SET-2


SMC-SET-1

12 Piece set contains SMC sizes 7/8, 1, 1-1/8, 1-1/4, 1-3/8 & 1-1/2, Arbor, Pilot, 1 Hex Washer, 1 Center Punch and 2 Hex Keys









## **ACCESSORIES**

EDP No./ Size	Description
SMC-HEX-3.0M	Hex Key for use with SMC-ARBOR-2
SMC-HEX-4.0M	Hex Key for use with SMC-ARBOR-1 and 2
SMC-PUNCH	Punch for use with SMC-ARBOR-1 and 2
SMC-WASHER-1	Washer for use with SMC-ARBOR-1
SMC-WASHER-2	Washer for use with SMC-ARBOR-1
SMC-WASHER-HEX	Washer for use with SMC-ARBOR-2

EDP No./ Size	Description
SMC-SPRING	Spring for use with SMC-ARBOR-1 and 2
SMC-M6-SCREW	Screw for use with SMC-ARBOR-2 and SMC-HEX-3.0M
SMC-M8-SCREW	Screw for use with SMC-ARBOR-1 and 2 and SMC-HEX-4.0M
SMC-BALL	Ball for use with SMC-ARBOR-1



Description: Carbide burs are one of the most versatile metal working tools. Used in virtually every industry,burs are used in mold and pattern making, die sinking, tool making and

Application: Used widely in the automotive, aerospace, foundry, power station and engineering industries.

#### THE QUALITY TO MEET THE MOST DEMANDING JOBS

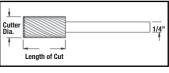
Manufactured from C2 tungsten carbide, Champion Carbide Burs are precision machine ground using diamond wheels and automated machinery. Standard 1/4" shanks unless specified differently, producing consistent geometry, sharp cutting edges and vibration free performance. Most Champion double cut Carbide Burs are Titanium Nitride Coated for superior surface finish and long life. Ferrous burs are for cutting steel alloys such as stainless steel, cast iron etc., Non-Ferrous Burs are for cutting aluminium & other non-ferrous materials. Miniature, Non-Ferrous & Long Burs are not Titanium Nitride Coated.

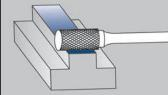
### **SA** Cylinder Shape

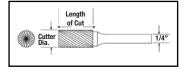






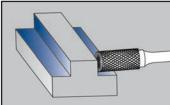






**USE FOR INTERIOR** 

**CONTOURING WORK** 



**USE FOR DEBURRING** 

Cutter I	Cutter Details		List / EDP No.	
Cutter Diameter	Length of Cut	Double Cut	Non Ferrous	Long Series
1/8	1/2	SA11	-	-
1/8	5/8	SA12	-	-
5/32	5/8	SA13	-	-
3/16	5/8	SA14	-	-
1/4	5/8	SA1***	-	-
1/4	1	SA1L	-	-
1/4	3/4	-	SA1NF	-
1/4	1/2	-	-	SA1-L6*
5/16	3/4	SA2	-	-
3/8	3/4	SA3***	SA3NF	SA3-L6*
3/8	1	SA3L	-	-
3/8	1-1/2	SA3X	-	-
7/16	1	SA4	-	-
1/2	1	SA5***	SA5NF	SA5-L6*
5/8	1	SA6	SA6NF	-
3/4	1/2	SA15	-	-
3/4	3/4	SA16	-	-
3/4	1	SA7	SA7NF	-
3/4	1	-	SA7NF-3/8**	-
7/8	1	SA8	-	-
1	1	SA9	-	-

Cutter Details		List / EDP No.		
Cutter Diameter	Length of Cut	Double Cut	Non Ferrous	Long Series
1/8	1/2	SB11	-	-
1/8	5/8	SB12	-	-
5/32	5/8	SB13	-	-
3/16	5/8	SB14	-	-
1/4	5/8	SB1***	-	-
1/4	1	SB1L	-	-
5/16	3/4	SB2	-	-
3/8	3/4	SB3***	-	-
3/8	1	SB3L	-	-
3/8	1-1/2	SB3X	-	-
7/16	1	SB4	-	-
1/2	1	SB5***	-	-
5/8	1	SB6***	-	-
3/4	1/2	SB15	-	-
3/4	3/4	SB16	-	-
3/4	1	SB7***	-	-
7/8	1	SB8	-	-
1	1	SB9	-	-

- \* 6" overall length
- \*\* 3/8" shank



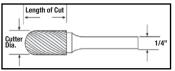
<sup>\*\*\*</sup> Available without Titanium Nitride Coating. Specify U (uncoated) when ordering. Example, USA1

# CHAMPION Carbide Burs Cont'd



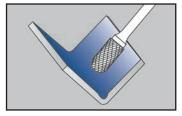
## **SC** Cylinder Radius End





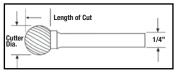
USE FOR SURFACE MILLING/ CONTOURING





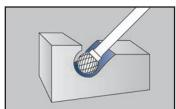
## **SD** Ball Shape





USE FOR CONTOURING / HOLE DEBURRING / MILLING





		List / EDP No.		
Cutter Diameter	Length of Cut	Double Cut	Non Ferrous	Long Series
1/8	1/2	SC11***	-	-
1/8	5/8	SC12	-	-
5/32	5/8	SC13	-	-
3/16	5/8	SC14	-	-
1/4	5/8	SC1***	-	-
1/4	1	SC1L	-	-
1/4	1/2	-	-	SC1-L6*
1/4	3/4	-	SC1NF	-
5/16	3/4	SC2	-	-
3/8	3/4	SC3***	SC3NF	SC3-L6*
3/8	1	SC3L	-	-
3/8	1-1/2	SC3X	-	-
7/16	1	SC4	-	-
1/2	1	SC5***	SC5NF	SC5-L6*
5/8	1	SC6	SC6NF	-
3/4	1/2	SC15	-	-
3/4	3/4	SC16	-	-
3/4	1	SC7***	SC7NF	-
3/4	1	-	SC7NF-3/8**	-
1	1	SC9	-	-

<sup>\* 6&</sup>quot; overall length

Cutter Details		List / EDP No.		
Cutter Diameter	Length of Cut	Double Cut	Non Ferrous	Long Series
1/8	3/32	SD11	-	-
3/16	1/8	SD14***	-	-
1/4	7/32	SD1***	SD1NF	SD1-L6*
5/16	1/4	SD2***	-	-
3/8	5/16	SD3***	SD3NF	SD3-L6*
7/16	3/8	SD4	-	-
1/2	7/16	SD5***	SD5NF	-
5/8	9/16	SD6	SD6NF	-
3/4	11/16	SD7***	SD7NF	-
3/4	11/16	-	SD7NF-3/8**	-
1	15/16	SD9	_	_





<sup>\*\* 3/8&</sup>quot; shank

<sup>\*\*\*</sup> Available without Titanium Nitride Coating. Specify U (uncoated) when ordering. Example, USA1

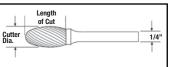


## **Carbide Burs Cont'd**



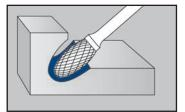
## **SE** Oval Shape





**USE FOR CONTOURING** 





Cutter Details		List / EDP No.		
Cutter Diameter	Length of Cut	Double Cut	Non Ferrous	Long Series
3/16	5/16	SE11	-	-
1/4	3/8	SE1***	-	SE1-L6*
3/8	5/8	SE3***	SE3NF	SE3-L6*
1/2	7/8	SE5***	SE5NF	SE5-L6*
5/8	1	SE6***	SE6NF	-
3/4	1	SE7	SE7NF	-
3/4	1	-	SE7NF-3/8**	-

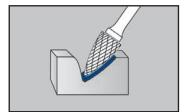
## **SF** Tree Shape Radius End





USE FOR WORK ON NARROW CONTOURS

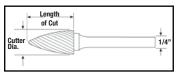




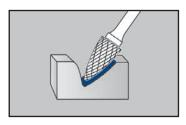
Cutter Details			List / EDP No.		
Cutter Diameter	Length of Cut	Double Cut	Non Ferrous	Long Series	
1/8	1/2	SF11	-	-	
1/4	3/4	SF1***	SF1NF	-	
1/4	1/2	-	-	SF1-L6*	
3/8	3/4	SF3***	SF3-NF	SF3-L6*	
7/16	1	SF4	-	-	
1/2	3/4	SF13	-	-	
1/2	1	SF5***	SF5-NF	SF5-L6*	
5/8	1	SF6	SF6-NF	-	
3/4	1	SF7	-	-	
3/4	1-1/4	SF14	SF14-NF	-	
3/4	1-1/4	-	SF14NF-3/8**	-	
3/4	1-1/2	SF15	-	-	

## **SG** Tree Shape





USE FOR NARROW CONTOURS & MILLING



Cutter Details			List / EDP No.		
Cutter Diameter	Length of Cut	Double Cut	Non Ferrous	Long Series	
1/4	5/8	SG1***	-	-	
1/4	1/2	-	-	SG1-L6*	
5/16	3/4	SG2	-	-	
3/8	3/4	SG3***	-	SG3-L6*	
1/2	3/4	SG13***	-	-	
1/2	1	SG5***	-	SG5-L6*	
5/8	1	SG6	-	-	
3/4	1	SG7	-	-	
3/4	1-1/2	SG15	-	-	

- \* 6" overall length
- \*\* 3/8" shank
- \*\*\* Available without Titanium Nitride Coating. Specify U (uncoated) when ordering. Example, USA1

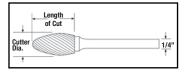


# CHAMPION Carbide Burs Cont'd

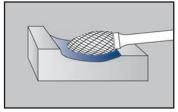


## **SH** Flame Shape





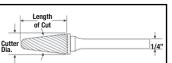
**USE FOR CONTOURING** 



Cutter Details		List / EDP No.		
Cutter Diameter	Length of Cut	Double Cut	Non Ferrous	Long Series
1/4	5/8	SH1***	-	-
5/16	3/4	SH2	-	SH2-L6
1/2	1-1/4	SH5***	-	SH5-L6
5/8	1-7/16	SH6	-	-
3/4	1-5/8	SH7***	_	-

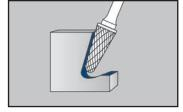
## **SL14° Taper Radius End**





USE FOR NARROW CONTOURS / SURFACE MACHINING

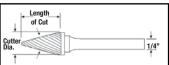




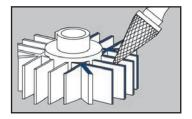
Cutter	Details	List / EDP No.		
Cutter Diameter	Length of Cut	Double Cut	Non Ferrous	Long Series
1/4	5/8	SL1***	-	SL1-L6
5/16	7/8	SL2	-	-
3/8	1-1/16	SL3***	SL3-NF	SL3-L6
1/2	1-1/8	SL4***	SL4-N4	SL4-L6
5/8	1-3/16	SL5	SL5-NF	-
5/8	1-5/16	SL6	SL6-NF	-
3/4	1-1/2	SL7	SL7-NF	-
3/4	1-1/2	-	SL7NF-3/8	-

## **SM** Cone Shape





USE FOR NARROW CONTOURS / SURFACE MACHINING



Cutter Details			List / E	DP No.
Cutter Diameter	Length of Cut	Included Angle	Double Cut	Non Ferrous
1/4	1/2	22°	SM1	-
1/4	3/4	14°	SM2***	-
1/4	1	10°	SM3***	-
3/8	5/8	28°	SM4**	-
1/2	7/8	28°	SM5***	-
5/8	1	31°	SM6	-

- \* 6" overall length
- \*\* 3/8" shank
- \*\*\* Available without Titanium Nitride Coating. Specify U (uncoated) when ordering. Example, USA1



## **Carbide Burs Cont'd**

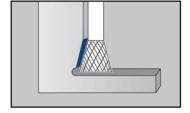


## **SN** Inverted Cone Shape









EDGE MACHINING FROM THE REAR IN HARD TO REACH AREAS

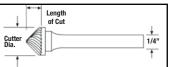
#### List / EDP No. **CUTTER DETAILS** Cutter Included Length Non Diameter of Cut Angle **Ferrous** 1/4 5/16 10° SN1\*\*\* 3/8 3/8 13° SN2 1/2 SN4\*\*\* 1/2 28° 5/8 3/4 18° SN6 3/4 5/8 30° SN7

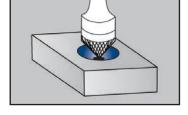
\*\*\* Available without Titanium Nitride Coating. Specify US (uncoated) when ordering.

## **SK** 90° Cone Shape







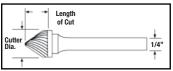


MACHINING OF ACUTE ANGLE AREAS / COUNTERSINKING

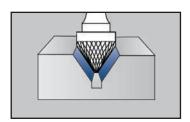
#### List / EDP No. **CUTTER DETAILS** Cutter **Double** Length Diameter of Cut Cut 1/4 1/8 SK1 3/8 3/16 SK3 1/2 1/4 SK5 5/8 5/16 SK6 3/4 3/8 SK7 1/2 SK9

## **SJ** 60° Cone Shape





MACHINING OF ACUTE ANGLE AREAS / COUNTERSINKING



CUTTER	List / EDP No.	
Cutter Diameter	Length of Cut	Double Cut
1/4	3/16	SJ1
3/8	5/16	SJ3
1/2	7/16	SJ5
5/8	9/16	SJ6
3/4	11/16	SJ7
1	15/16	SJ9

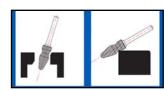


## **Radius Burs**



Description: Multi-purpose burs for a wide range of metal removal jobs. Exclusive inverted curve hugs edges. Use to round sharp edges when subsequent painting of material is required.

Application: Use on a wide variety of materials including titanium, bronze, stainless steel, cast iron, brass and more.

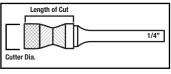


#### **The Inverted Versatile Bur**

- Unique inverted curve ideal for creating a smooth radius on sharp corners
- Unique guide system for ease of control on sharp edges
- Special tooth geometry for smooth cutting action using all faces and rapid material removal
- The highest quality sintered tungsten carbide and CNC machining for consistent quality

CUTTER DETAILS						
Bur Type and List No.	Cutter Diameter	Length of Cut				
SB5RA 1/2" 1"						
SC5RA	1/2"	1"				
SF5RA	1/2"	1-1/4"				









## **Miniature Burs**



Description: Miniature Burs have 1/8" shank diameter and 1-1/2" overall length

Application: Miniature burs are ideal for engraving and use in Dremel like power tools (often called pencil grinders).

	Cutter Details		List / EDP No.
Cut Style	Cutter Diameter	Length of Cut	Double Cut
	1/16	1/4	SA41
CA	3/32	7/16	SA42
SA	1/8	9/16	SA43
	1/4	1/2	SA51
<u> </u>	1/8	9/16	SB-43 End Cut Only
SB	1/8	Double Ended	SB-43 End Cut Only
	1/4	3/16	SB51
00	3/32	7/16	SC41
SC	1/8	9/16	SC42
	1/4	1/2	SC51
	3/32	3/32	SD41
SD	1/8	1/8	SD42
	1/4	7/32	SD51
CE	1/8	7/32	SE41
SE	1/4	3/8	SE51
	1/8	1/4	SF41
SF	1/8	1/2	SF42
	1/4	1/2	SF51

	List / EDP No.		
Cut Style	Cutter Diameter	Length of Cut	Double Cut
	1/8	1/4	SG41
	1/8	5/16	SG42
SG	1/8	3/8	SG43
OG	1/8	1/2	SG44
	1/4	1/2	SG51
СП	1/8	1/4	SH41
SH			
CI	1/8	3/32	SJ42
SJ SK			
CV	1/8	1/16	SK42
<u>on</u>			
SL	1/8	3/8	SL41
<u> </u>	1/4	1/2	SL42
	1/8	11/32	SM41
SM	1/8	7/16	SM42
<b>SIVI</b>	1/8	5/8	SM43
	1/4	1/2	SM51
	3/32	1/8	SN41
SN	1/8	3/16	SN42
	1/4	1/4	SN51



## Fiberglass Routers - Carbide



Description: Solid carbide fiberglass routers.

Application: Use to shape, cut or remove excess material in fiberglass, plastics and other non-metallic materials. Ideally suited for the production of fiberglass circuit boards and in the boating, aerospace and RV Industries.

List / EDP No.	Cutter Diameter	Shank Diameter	Flute Length	Overall Length
FGR-1	1/16	1/8	3/16	1-1/2
FGR-1-1	3/32	1/8	3/8	1-1/2
FGR-2	1/8	1/8	1/2	1-1/2
FGR-3	3/16	3/16	5/8	2
FGR-4	3/16	1/4	5/8	2
FGR-5	1/4	1/4	3/4	2
FGR-6	1/4	1/4	3/4	2-1/2
FGR-6-1	1/4	1/4	1	3
FGR-7	5/16	5/16	1	2-1/2
FGR-8	3/8	3/8	1	2-1/2
FGR-9	1/2	1/2	1	3

Please specify FGR-A (No End Cut), FGR-B (Bur End), FGR-C (End Mill Cut) or FGR-D (Drill End) when ordering. Ordering Example: FGR-A-6-1.





### **Square Tool Bits**

**Square Turning Tools High Speed / Cobalt** 

### **Brazed Carbide Tool Bits**

Single Point Turning Tools Straight / Lead Angle / Square Nose / Pointed Nose / Threading / Cut Off



Square Tool Bits					
Size	Overall Length	Size	Overall Length		
1/8*	2-1/2	5/8*	4-1/2		
3/16*	2-1/2	3/4*	5		
1/4*	2-1/2	7/8*	6		
5/16*	2-1/2	1*	7		
3/8*	3	1-1/4*	8		
1/2*	4				

<sup>\*</sup> Please specify 515 or 516 when ordering.

Square Tool Bits High Speed List No.515\*

High Speed Steel / 10° Bevel

**Description:** Premium grade of high speed steel for long life and high performance.

**Application:** Heavy duty machining of hard and tough materials

Square Tool Bits Cobalt

**List No.516\*** 

M35 5% Cobalt / 10° Bevel

**Description:** M35 cobalt steel for greater wear resistance.

Application: Heavy duty machining of hard and tough materials.

Grade 883 /	Grade 370 /	Sh	ank Dimension		Grad
EDP No.	EDP No.	Width	Height	Length	EDP
Straight Tu	ning Tools - List	No.AR			Stra
For turning to so			AR		For fa
AR4-883	AR4-370	1/4	1/4	2	AL4-8
AR5-883	AR5-370	5/16	5/16	2-1/4	AL5-8
AR6-883	AR6-370	3/8	3/8	2-1/2	AL6-8
AR7-883	AR7-370	7/16	7/16	3	AL7-8
AR8-883	AR8-370	1/2	1/2	3-1/2	AL8-
AR10-883	AR10-370	5/8	5/8	4	AL10
AR12-883	AR12-370	3/4	3/4	4-1/2	AL12
AR16-883	AR16-370	1	1	7	AL16
AR20-883	AR20-370	1-1/4	1-1/4	8	
AR44-883	AR44-370	1/2	1/2	9	
Strainht An	gle Turning Tools	- Liet No RR			Lea
	g where square should		BR		For r
or rough turnin	y where square should	er is not required	Dit.		1011
3R4-883	BR4-370	1/4	1/4	2	BL4-
BR5-883	BR5-370	5/16	5/16	2-1/4	BL5-
BR6-883	BR6-370	3/8	3/8	2-1/2	BL6-
BR7-883	BR7-370	7/16	7/16	3	BL7-
BR8-883	BR8-370	1/2	1/2	3-1/2	BL8-
		5/8	5/8	4	BL10
BR10-883	BK10-370				
	BR10-370 BR12-370			-	BL12
3R12-883	BR12-370	3/4	3/4	4-1/2	
3R12-883 3R16-883				-	BL16
3R12-883 3R16-883 3R20-883	BR12-370 BR16-370 BR20-370	3/4 1 1-1/4	3/4 1 1-1/4	4-1/2 7 8	BL16 BL20
3R12-883 3R16-883 3R20-883 Straight No	BR12-370 BR16-370	3/4 1 1-1/4	3/4 1	4-1/2 7 8	BL16 BL20
BR12-883 BR16-883 BR20-883 Straight No For chamfering	BR12-370 BR16-370 BR20-370 Se Tools - List No	3/4 1 1-1/4	3/4 1 1-1/4	4-1/2 7 8	Poi For u
BR12-883 BR16-883 BR20-883 Straight No For chamfering C4-883	BR12-370 BR16-370 BR20-370	3/4 1 1-1/4	3/4 1 1-1/4	4-1/2 7 8	Poi For u
BR12-883 BR16-883 BR20-883 Straight No For chamfering C4-883 C5-883	BR12-370 BR16-370 BR20-370 Se Tools - List No	3/4 1 1-1/4 D.C	3/4 1 1-1/4	4-1/2 7 8	Poi For u
BR12-883 BR16-883 BR20-883 Straight No For chamfering C4-883 C5-883 C6-883	BR12-370 BR16-370 BR20-370 Se Tools - List No C4-370 C5-370 C6-370	3/4 1 1-1/4 D.C	3/4 1 1-1/4 1-1/4 5/16 3/8	4-1/2 7 8	Poi For u
8R12-883 3R16-883 3R20-883 Straight No For chamfering 24-883 25-883 26-883 27-882	BR12-370 BR16-370 BR20-370 Se Tools - List No C4-370 C5-370 C6-370 C7-370	3/4 1 1-1/4 0.C	3/4 1 1-1/4 1-1/4 5/16 3/8 7/16	4-1/2 7 8	Poi For u D4-8: D5-8: D6-8: D7-8:
BR12-883 BR16-883 BR20-883 Straight No For chamfering C4-883 C5-883 C6-883 C7-882 C8-883	BR12-370 BR16-370 BR20-370 Se Tools - List No C4-370 C5-370 C6-370 C7-370 C8-370	3/4 1 1-1/4 0.C 1/4 5/16 3/8 7/16 1/2	3/4 1 1-1/4 1-1/4 5/16 3/8 7/16 1/2	4-1/2 7 8	Poi For u D4-8 D5-8 D6-8 D7-8 D8-8
Straight No For chamfering 24-883 25-883 26-883 27-882 28-883 210-883	BR12-370 BR16-370 BR20-370 Se Tools - List No C4-370 C5-370 C6-370 C7-370 C8-370 C10-370	3/4 1 1-1/4 0.C	3/4 1 1-1/4 1-1/4 5/16 3/8 7/16	4-1/2 7 8 8 2 2-1/4 2-1/2 3 3-1/2	Poi For u D4-8 D5-8 D6-8 D7-8 D10-1
Straight No For chamfering C4-883 C5-883 C6-883 C7-882 C8-883 C10-883 C12-883	BR12-370 BR16-370 BR20-370 Se Tools - List No C4-370 C5-370 C6-370 C7-370 C8-370	3/4 1 1-1/4 D.C 1/4 5/16 3/8 7/16 1/2 5/8	3/4 1 1-1/4 1-1/4 5/16 3/8 7/16 1/2 5/8	2 2-1/4 2-1/2 3 3-1/2 4	Poi For u D4-8: D5-8: D6-8: D7-8: D8-8: D10-: D12-:
Straight No For chamfering 24-883 25-883 25-883 27-882 28-883 210-883 212-883 216-883	BR12-370 BR16-370 BR20-370 Se Tools - List No C4-370 C5-370 C6-370 C7-370 C8-370 C10-370 C12-370	3/4 1 1-1/4 D.C 1/4 5/16 3/8 7/16 1/2 5/8 3/4	3/4 1 1-1/4 1-1/4 5/16 3/8 7/16 1/2 5/8 3/4	2 2-1/4 2-1/2 3 3-1/2 4 4-1/2	Poi For u D4-8: D5-8: D6-8: D7-8: D8-8: D10-: D12-:
Straight No For chamfering 24-883 25-883 25-883 25-883 27-882 28-883 210-883 210-883 220-883	BR12-370 BR16-370 BR20-370 Se Tools - List No C5-370 C6-370 C7-370 C8-370 C10-370 C12-370 C16-370	3/4 1 1-1/4 0.C 1/4 5/16 3/8 7/16 1/2 5/8 3/4	3/4 1 1-1/4 1-1/4 5/16 3/8 7/16 1/2 5/8 3/4	4-1/2 7 8 2 2-1/4 2-1/2 3 3-1/2 4 4-1/2 7	Poi For u D4-8 D5-8 D6-8 D7-8 D10-1 D12-1 D16-1
Straight No For chamfering 24-883 25-883 26-883 27-882 28-883 210-883 212-883 210-883 220-883 244-883	BR12-370 BR16-370 BR20-370 Se Tools - List No C4-370 C5-370 C6-370 C7-370 C10-370 C12-370 C16-370 C20-370	3/4 1 1-1/4 0.C 1/4 5/16 3/8 7/16 1/2 5/8 3/4 1	3/4 1 1-1/4 1-1/4 5/16 3/8 7/16 1/2 5/8 3/4 1 1-1/4	4-1/2 7 8 2 2-1/4 2-1/2 3 3-1/2 4 4-1/2 7	Poi For u D4-8 D5-8 D6-8 D7-8 D10-1 D12-1 D16-1
Straight No For chamfering  24-883 25-883 26-883 27-882 28-883 210-883 212-883 216-883 244-883 244-883	BR12-370 BR16-370 BR20-370 Se Tools - List No C5-370 C6-370 C7-370 C8-370 C10-370 C12-370 C16-370 C20-370 C44-370	3/4 1 1-1/4 D.C 1/4 5/16 3/8 7/16 1/2 5/8 3/4 1 1-1/4 1/2	3/4 1 1-1/4 1-1/4 5/16 3/8 7/16 1/2 5/8 3/4 1 1-1/4	4-1/2 7 8 2 2-1/4 2-1/2 3 3-1/2 4 4-1/2 7	Poil For u  D4-8: D5-8: D6-8: D7-8: D10-: D16-:
Straight No For chamfering  24-883 25-883 25-883 26-883 27-882 28-883 212-883 212-883 214-883 27-883 27-883 28-883 29-883 29-883 20-883	BR12-370 BR16-370 BR20-370  Se Tools - List No.  C4-370 C5-370 C6-370 C7-370 C10-370 C10-370 C10-370 C20-370 C44-370  Tools - List No.E reading 30° chamfering,	3/4 1 1-1/4 D.C 1/4 5/16 3/8 7/16 1/2 5/8 3/4 1 1-1/4 1/2	3/4 1 1-1/4 1-1/4 5/16 3/8 7/16 1/2 5/8 3/4 1 1-1/4 1/2	4-1/2 7 8 2 2-1/4 2-1/2 3 3-1/2 4 4-1/2 7	Poil For u  D4-8: D5-8: D6-8: D10-1 D12-1 D16-1  Braz List Desc
Straight No For chamfering  24-883 25-883 26-883 27-882 28-883 212-883 212-883 214-883 244-883 25-883 264-883 264-883 264-883	BR12-370 BR16-370 BR20-370  Se Tools - List No.  C4-370 C5-370 C6-370 C7-370 C10-370 C10-370 C10-370 C20-370 C44-370  Tools - List No.E reading 30° chamfering,	3/4 1 1-1/4 D.C 1/4 5/16 3/8 7/16 1/2 5/8 3/4 1 1-1/4 1/2	3/4 1 1-1/4 1-1/4 5/16 3/8 7/16 1/2 5/8 3/4 1 1-1/4 1/2	4-1/2 7 8 2 2-1/4 2-1/2 3 3-1/2 4 4-1/2 7	Poil For u  D4-8: D5-8: D6-8: D10-1 D12-1 D16-1  Braz List Descequii
Straight No For chamfering  24-883 25-883 26-883 27-882 28-883 212-883 212-883 214-883 27-883 27-883 28-883 29-883 20-883	BR12-370 BR16-370 BR20-370  Se Tools - List No.  C4-370 C5-370 C6-370 C7-370 C10-370 C12-370 C16-370 C20-370 C20-370 C44-370  Tools - List No.E reading 30° chamfering, dercutting	3/4 1 1-1/4 D.C 1/4 5/16 3/8 7/16 1/2 5/8 3/4 1 1-1/4	3/4 1 1-1/4 1-1/4 5/16 3/8 7/16 1/2 5/8 3/4 1 1-1/4 1/2	2 2-1/4 2-1/2 3 3-1/2 4 4-1/2 7 8 9	Poil For u  D4-8 D5-8 D7-8 D10-1 D12-1 D16-1  Braz List Descequii Appl
Straight No For chamfering C4-883 C5-883 C5-883 C6-883 C10-883 C10-883 C10-883 C10-883 C10-883 C10-883 C71-883	BR12-370 BR16-370 BR20-370  Se Tools - List No.  C4-370 C5-370 C6-370 C7-370 C10-370 C12-370 C10-370 C20-370 C44-370  Tools - List No.E reading 30° chamfering, dercutting E4-370	3/4 1 1-1/4 0.C 1/4 5/16 3/8 7/16 1/2 5/8 3/4 1 1-1/4 1/2	3/4 1 1-1/4 1-1/4 5/16 3/8 7/16 1/2 5/8 3/4 1 1-1/4 1/2	2 2-1/4 2-1/2 3 3-1/2 4 4-1/2 7 8 9	Poil For u  D4-88 D5-88 D7-88 D8-88 D10-1-1 D12-1 D16-1  Braz List Descequit Appl turni
Straight No For chamfering  C4-883 C5-883 C6-883 C12-883 C10-883 C12-883 C10-883 C12-883 C14-883 C44-883  C44-883  C55-883 C66-883	BR12-370 BR16-370 BR20-370  Se Tools - List No.  C4-370 C5-370 C6-370 C7-370 C10-370 C12-370 C12-370 C16-370 C20-370 C44-370  Fools - List No.E reading 30° chamfering, dercutting E4-370 E5-370	3/4 1 1-1/4 D.C 1/4 5/16 3/8 7/16 1/2 5/8 3/4 1 1-1/4 1/2	3/4 1 1-1/4 1-1/4 5/16 3/8 7/16 1/2 5/8 3/4 1 1-1/4 1/2	4-1/2 7 8 2 2-1/4 2-1/2 3 3-1/2 4 4-1/2 7 8 9	Poil For u  D4-88 D5-88 D7-88 D7-88 D10-4 D12-4 D16-4  Braz List Desceequir Appl turni as bi
For chamfering  C4-883 C5-883 C6-883 C7-882 C8-883 C10-883 C12-883 C16-883 C20-883 C244-883	BR12-370 BR16-370 BR20-370  Se Tools - List No.  C4-370 C5-370 C6-370 C7-370 C10-370 C12-370 C16-370 C20-370 C44-370  Fools - List No.E reading 30° chamfering, dercutting E4-370 E5-370 E6-370 E6-370	3/4 1 1-1/4 D.C 1/4 5/16 3/8 7/16 1/2 5/8 3/4 1 1-1/4 1/2	3/4 1 1-1/4 1-1/4 5/16 3/8 7/16 1/2 5/8 3/4 1 1-1/4 1/2	2 2-1/4 2-1/2 3 3-1/2 4 4-1/2 7 8 9	Poil For u  D4-8i D5-8i D6-8i D7-8i D10-1 D12-1 D16-6  Braz List Desceequi Appl turni as bi cast
Straight No For chamfering  C4-883 C5-883 C6-883 C7-882 C8-883 C10-883 C10-883 C12-883 C44-883 C44-883 C44-883 C5-883 C44-883 C5-883 C66-883 C66-883 C7-883 C7-883 C7-883	BR12-370 BR16-370 BR20-370  See Tools - List No.  C4-370 C5-370 C6-370 C7-370 C10-370 C12-370 C16-370 C20-370 C44-370  Fools - List No.E reading 30° chamfering, dercutting E4-370 E5-370 E6-370 E7-370 E6-370 E7-370	3/4 1 1-1/4 D.C 1/4 5/16 3/8 7/16 1/2 5/8 3/4 1 1-1/4 1/2	3/4 1 1-1/4 1-1/4 5/16 3/8 7/16 1/2 5/8 3/4 1 1-1/4 1/2  1/4 5/16 3/8 7/16	4-1/2 7 8 2 2-1/4 2-1/2 3 3-1/2 4 4-1/2 7 8 9	Poil For u  D4-88 D5-88 D7-88 D7-88 D10-4 D12-4 D16-4  Braz List Desceequir Appl turni as bi

Square 7	Tool Bits				
	Grade 883 /	Grade 370 /	S	hank Dimension	
ength	EDP No.	EDP No.	Width	Height	Length
	Straight Turn For facing to squa	i <b>ng Tools - Lis</b> re shoulder	t No.AL	AL	
2	AL4-883	AL4-370	1/4	1/4	2
2-1/4	AL5-883	AL5-370	5/16	5/16	2-1/4
2-1/2	AL6-883	AL6-370	3/8	3/8	2-1/2
3	AL7-883	AL7-370	7/16	7/16	3
3-1/2	AL8-883	AL8-370	1/2	1/2	3-1/2
4	AL10-883	AL10-370	5/8	5/8	4
4-1/2	AL12-883	AL12-370	3/4	3/4	4-1/2
7	AL16-883	AL16-370	1	1	7
8		AL20-370	1-1/4	1-1/4	8
9		urning Tools - where square should		BL	A NAZA
2	BL4-883	BL4-370	1/4	1/4	2
2-1/4	BL5-883	BL5-370	5/16	5/16	2-1/4
2-1/2	BL6-883	BL6-370	3/8	3/8	2-1/2
3	BL7-883	BL7-370	7/16	7/16	3
3-1/2	BL8-883	BL8-370	1/2	1/2	3-1/2
4	BL10-883	BL10-370	5/8	5/8	4

Pointed Nose For undercutting a	Tools - List N and chamfering	o.D	D	17-2LF
D4-883	D4-370	1/4	1/4	2
D5-883	D5-370	5/16	5/16	2-1/4
D6-883	D6-370	3/8	3/8	2-1/2
D7-883	D7-370	7/16	7/16	3
D8-883	D8-370	1/2	1/2	3-1/2
D10-883	D10-370	5/8	5/8	4
D12-883	D12-370	3/4	3/4	4-1/2
D16-883	D16-370	1	1	7
D10-000	D10-070	•		•

3/4

#### Brazed Carbide Tool Bits List No.883\*\*

Description: Series 883 is equivalent to C2 grade.

Description: Series 370 is equivalent to C6 grade.

List No.370\*\*

**Brazed Carbide Tool Bits** 

3/4

Application: Commonly used for turning non-ferrous materials suchApplication: For use on steel. as brass & aluminum as well as cast iron.

BL12-370

BL16-370

BL20-370



<sup>\*\*</sup> Please specify 883 / 370 when ordering.



## **Single Flute Countersinks** List No. XL801


**High Hook / HSS** 



Description: Self centering and good for non-rigid machining set up. Also able to countersink a wide range of hole sizes with one tool size.

Application: For use in a portable drill, drill press or Bridgeport type machine

		EDP No./Diameter			Shank	Overall
60°	<b>82</b> °	90°	100°	120°	Diameter	Length
XL801-1/4X60	XL801-1/4X82	XL801-1/4X90	XL801-1/4X100	XL801-1/4X120	1/4	1-1/2
XL801-3/8X60	XL801-3/8X82	XL801-3/8X90	XL801-3/8X100	XL801-3/8X120	1/4	1-3/4
XL801-1/2X60	XL801-1/2X82	XL801-1/2X90	XL801-1/2X100	XL801-1/2X120	3/8	2
XL801-5/8X60	XL801-5/8X82	XL801-5/8X90	XL801-5/8X100	XL801-5/8X120	3/8	2-1/4
XL801-3/4X60	XL801-3/4X82	XL801-3/4X90	XL801-3/4X100	XL801-3/4X120	1/2	2-5/8
XL801-1X60	XL801-1X82	XL801-1X90	XL801-1X100	XL801-1X120	1/2	2-3/4
XL801-1-1/4X60	XL801-1-1/4X82	XL801-1-1/4X90	XL801-1-1/4X100	XL801-1-1/4X120	1/2	2-3/4
XL801-1-1/2X60	XL801-1-1/2X82	XL801-1-1/2X90	XL801-1-1/2X100	XL801-1-1/2X120	3/4	2-7/8
XL801-2X60	XL801-2X82	XL801-2X90	XL801-2X100	XL801-2X120	3/4	3-1/4



If angle is not specified - 82° will be supplied.





## **Four Flute Machine Countersinks**

List No. 800



Description: Countersink, chamfer or debur existing holes. Additional shank length for use in screw machines and turret lathes.

Application: For machine countersinking and chamfering a variety of steels and alloys.

EDP No./Diameter			Shank	Overall
60°	82°	90°	Diameter	Length
800-1/2X60	800-1/2X82	800-1/2X90	1/2	3-7/8
800-5/8X60	800-5/8X82	800-5/8X90	1/2	4
800-3/4X60	800-3/4X82	800-3/4X90	1/2	4-1/8
800-7/8X60	800-7/8X82	800-7/8X90	1/2	4-1/4
800-1X60	800-1X82	800-1X90	1/2	4-3/8



## **Three Flute Countersinks**List No. 799

HSS



Description: Designed for chatter-free performance (smooth finish) in both portable power tools and drill presses.

Application: For machine countersinking and chamfering a variety of steels and alloys.

EDP No./Diameter				Shank	Overall	
60°	<b>82</b> °	90°	100°	120°	Diameter	Length
799-1/4X60	799-1/4X82	799-1/4X90	799-1/4X100	799-1/4X120	1/4	1-7/16
799-3/8X60	799-3/8X82	799-3/8X90	799-3/8X100	799-3/8X120	1/4	1-21/32
799-1/2X60	799-1/2X82	799-1/2X90	799-1/2X100	799-1/2X120	1/4	1-27/32
799-5/8X60	799-5/8X82	799-5/8X90	799-5/8X100	799-5/8X120	3/8	2-3/32
799-3/4X60	799-3/4X82	799-3/4X90	799-3/4X100	799-3/4X120	1/2	2-13/32
799-1X60	799-1X82	799-1X90	799-1X100	799-1X120	1/2	2-13/16



## **Large Four Flute Countersinks**

List No. 799L

HSS



Description: For the countersinking of large diameter holes.
Good for mild steel and use in standard portable hand held drills.

Application: For machine countersinking and chamfering a variety of steels and alloys.

EDP No./Diameter			Shank	Overall
60°	<b>82</b> °	90°	Diameter	Length
799L-1-1/4X60	799L-1-1/4X82	799L-1-1/4X90	1/2	2-1/8
799L-1-1/2X60	779L-1-1/2X82	799L-1-1/4X90	3/4	2-3/8
799L-1-3/4X60	799L1-3/4X82	799L-1-3/4X90	3/4	2-5/8
799L-2X60	799L-2X82	799L-2X90	3/4	2-7/8

CHAMPION)

## **Combined Drill and Countersinks**

**List No. 798** 

Plain Style / 60° included angle / HSS



Description: Often referred to as center drills.

Application: Designed for drilling the center holes in the ends of material that will be held on machine center.

Most common style used.

EDP No./ Diameter	Body Diameter	Drill Diameter	Drill Length	Overall Length
798-00	1/8	.025	.030	1-1/8
798-0	1/8	1/32	.038	1-1/8
798-1	1/8	3/64	3/64	1-1/4
798-2	3/16	5/64	5/64	1-7/8
798-3	1/4	7/64	7/64	2

EDP No./	Body	Drill	Drill	Overall
Diameter	Diameter	Diameter	Length	Length
798-4	5/16	1/8	1/8	2-1/8
798-5	7/16	3/16	3/16	2-3/4
798-6	1/2	7/32	7/32	3
798-7	5/8	1/4	1/4	3-1/4
798-8	3/4	5/16	5/16	3-1/2



### **Carbide Combined Drill and Countersinks**

**List No. 198** 

Plain Style / 60° included angle / Solid Carbide

Description: Often referred to as center drills.

Application: Designed for drilling the center holes in the ends of material that will be held on machine center. Most common style used.





EDP No./ Size	Body Diameter	Drill Diameter	Overall Length
198-1	1/8	3/64	1-1/4
198-2	3/16	5/64	1-7/8
198-3	1/4	7/64	2

EDP No./	Body	Drill	Overall
Size	Diameter	Diameter	Length
198-4	5/16	1/8	2-1/8
198-5	7/16	3/16	2-3/4
198-6	1/2	7/32	3



### **Zero Flute Countersinks** (Deburring Tools)

List No. CSK

82° Piloted / HSS



cutting edge for fast stock removal, free-cutting, easily sharpened.

Application: Ideal for use in portable applications and materials, including metal, plastic, wood & aluminum. Ideal for glass, window and door frame installations.



Champion's high speed steel zero flute countersinks (deburring tools) offer superior quality, unique designs and outstanding performance, yielding excellent workpiece finish.

These tools can be easily sharpened by use of a small mounted grinding wheel inserted in the hole.

EDP No./	Screw	Shank	Overall	Body	Pilot
Size	Size	Diameter	Length	Diameter	Diameter
CSK8-1	1/4	3/8	2	33/64	1/4
CSK8-2	1/4	3/8	2	33/64	17/64
CSK10-1	5/16	3/8	2-3/16	41/64	5/16
CSK10-2	5/16	3/8	2-3/16	41/64	21/64
CSK12-1	3/8	1/2	2-5/8	49/64	3/8
CSK12-2	3/8	1/2	2-5/8	49/64	25/64
CSK14-1	7/16	1/2	2-3/4	53/64	7/16
CSK14-2	7/16	1/2	2-3/4	53/64	29/64
CSK16-1	1/2	1/2	2-13/16	15/16	1/2
CSK16-2	1/2	1/2	2-13/16	15/16	33/64



### **Zero Flute Countersinks** (Deburring Tools)

List No. CSK

82° Pilotless / Round Shank / HSS



**Description: Chatterless finish,** singlecutting edge for fast stock removal, free-cutting, easily sharpened.

Application: Ideal for use in portable applications and materials, including metal, plastic, wood & aluminum. Ideal for the glass and window design industry. Windows & door frames, store front installers &

EDP No./ Size	Diameter of Cut	Shank Diameter	Overall Length	Body Diameter
CSK3S	.073 to 15/64	1/4	1-3/4	1/4
CSK18	3/16 to 17/32	1/4	1-7/8	9/16
CSK26	.307 to 25/32	1/2	2-5/8	13/16
CSK26A	.307 to 25/32	1/4	2-1/16	13/16
CSK36	.431 to 7/8	1/2	2-13/16	1-1/8
CSK48	1/2 to 1-15/32	1/2	3-1/2	1-1/2

EDP No./ Size	Screw Size	Shank Diameter	Overall Length	Body Diameter
CSK5S	No. 4, 5	1/4	1-1/2	17/64
CSK6S	No. 6	1/4	1-1/2	19/64
CSK8S	No. 8	1/4	1-5/8	11/32
CSK10S	No. 10	1/4	1-5/8	25/64



### **Zero Flute Countersinks (Deburring Tools)**

List No. CSK-SH

1/4" Hex Shank / HSS



Description: Chatterless finish, single cutting edge for fast stock removal, free-cutting, easily sharpened.

Application: Ideal for use in portable applications and materials, including metal, plastic, wood & aluminum. Ideal for the glass and window design industry. Windows & door frames, store front installers & glaziers

EDP No./	Screw	Shank	Overall	Body	EDP No./	Screw	Shank	Overall	Body
Size	Size	Diameter	Length	Diameter	Size	Size	Diameter	Length	Diameter
CSK-3SH	No. 2,3,4	Hex	1-27/32	1/4	CSK-18SH	No. 10,12,14	Hex	2-5/16	9/16
CSK-8SH	No. 5.6.8	Hex	2	11/32					



### **Zero Flute Countersinks** List No. CSKA

100° / HSS



Description: Chatterless finish, single cutting edge for fast stock removal, free-cutting, easily sharpened.

Application: Used in a wide variety of materials, including metal, plastic and wood. Ideal for the glass and window design industry.

EDP No./ Size	Diameter of Cut	Shank Diameter	Overall Length	Body Diameter
CSKA8	3/32 TO 1/4	1/4	1-1/2	17/64
CSKA14	1/8 TO 27/64	1/4	1-11/16	7/16
CSKA18	3/16 TO 35/64	1/4	1-7/8	9/16



### **Zero Flute Countersinks** List No. DBK

90° / HSS



Description: Chatterless finish, single cutting edge for fast stock removal, free-cutting, easily sharpened.

Application: Use in a wide variety of materials, including metal, plastic and wood. Ideal for the glass and window design industry.

EDP No./ Size	Diameter of Cut	Shank Diameter	Overall Length	Body Diameter
DBK4*	1/64 TO 11/64	3/16	1-1/2	NA
DBK6*	1/16 TO 11/64	3/16	1-1/2	NA
DBK8*	1/8 TO 15/64	1/4	1-3/4	NA
DBK14	5/32 TO 13/32	1/4	1-11/16	7/16
DBK18	3/16 TO 17/32	1/4	1-7/8	9/16
DBK26	5/16 TO 25/32	1/2	2-19/32	13/16
DBK26A	5/16 TO 25/32	1/4	2-1/32	13/16
DBK36	9/16 TO 1-3/32	1/2	2-13/16	1-1/8
DBK48	1/2 TO 1-15/32	1/2	3-1/2	1-1/2

<sup>\*</sup> Double ended





### **Combination Drill & Taps**List No. DT22 | List No. DT22M

2 Flute / 118° Point / HSS | Metric Drills & Taps



in a single operation. No center drilling or punching required.



List No. DT22T
Titanium Nitride Coated



- Ideal for use in Multi-Spindle heads with reversing capability and in RotoBrute<sup>™</sup> variable speed/reverse magnetic drills when used with tapping heads
- Tapered neck design reduces drill & tap breakage
- 118° Split point permits holes and threads to be cut at high speeds
- Produces a class 2B fit. No special holders or collets required

EDP No./	Overall	Drill	Drill	Тор
Diameter	Length	Length	Diameter	Length
DT22-4-40	1-7/8	1/4	.0910	3/8
DT22-4-48	1-7/8	1/4	.0945	3/8
DT22-5-40	1-15/16	9/32	.1040	13/32
DT22-5-44	1-15/16	9/32	.1060	13/32
DT22-6-32	2	5/16	.1115	7/16
DT22-6-40	2	5/16	.1170	7/16
DT22-8-32	2-1/8	3/8	.1375	1/2
DT22-8-36	2-1/8	3/8	.1405	1/2
DT22-10-24	2-3/8	13/32	.1545	5/8
DT22-10-32	2-3/8	13/32	.1635	5/8
DT22-12-24	2-3/8	15/32	.1805	21/32
DT22-12-28	2-3/8	15/32	.1860	21/32
DT22-1/4-20	2-1/2	17/32	.2080	25/32
DT22-1/4-28	2-1/2	17/32	.2220	25/32
DT22-5/16-18	2-27/32	11/16	.2660	15/16
DT22-5/16-24	2-27/32	11/16	.2770	15/16
DT22-3/8-16	3-3/8	13/16	.3225	1-1/16
DT22-3/8-24	3-3/8	13/16	.3395	1-1/16
DT22-7/16-14	3-3/4	1	.3770	1-1/4
DT22-7/16-20	3-3/4	1	.3955	1-1/4
DT22-1/2-13	4-1/16	1-1/8	.4350	1-3/8
DT22-1/2-20	4-1/16	1-1/8	.4580	1-3/8

EDP No./ Diameter	Overall Length	Drill Length	Drill Diameter	Top Length
DT22M-3X.5	1-5/16	9/32	.1015	3/16
DT22M-3.5X.6	2	5/16	.1178	3/16
DT22M-4X.7	2-1/8	3/8	.1340	1/4
DT22M-4.5X7.5	2-3/8	13/32	.1520	5/8
DT22M-5X.8	2-3/8	13/32	.1700	1/4
DT22M-6X1	2-1/2	17/32	.2030	5/16
DT22M-7X1	2-27/32	11/16	.2420	15/16
DT22M-8X1.25	2-27/32	11/16	.2730	15/16
DT22M-10X1.5	3.3/8	13/16	.3440	15/16
DT22M-12X1.75	4-1/16	1-1/8	.4140	1-1/16



### **Combination Drill & Taps List No. DT22HEX - DT22HEXM**

2 Flute / 135° Split Point / HSS / Black & Gold / Hex Shank



Description: Hex Shank, split point combination drill and tap available in standard and metric sizes

Application: Create holes and tap in a single operation. No center drilling or punching required, hex shank makes it ideally suited to cordless

- Create the hole and thread in a single operation. No center drilling or punching required
- Its tapered neck design significantly reduces drill & tap breakage
- A 135° split point permits hole and thread to be cut at high speeds
- . Available in standard, metric, and machine screw tap sizes
- · Superior strength and durability provided by high molybdenum, high speed steel
- . Functional black and gold surface treatment holds lubricant for smoother drilling
- 1/4" and 11/32" Hex shank can be used in QCD (Quick Change Driver)

EDP No./ Diameter	Drill Diameter	Drill Length (inches)	Overall Length (inches)	Thread Length (inches)
DT22HEX-6-32*	7/64	5/16	2-5/16	7/16
DT22HEX-8-32*	29	5/16	2-1/2	1/2
DT22HEX-10-24*	25	5/16	2-1/2	5/8
DT22HEX-10-32*	21	5/16	2-1/2	5/8
DT22HEX-12-24*	17	3/8	2-3/8	11/16
DT22HEX-1/4-20*	6	7/16	2-7/8	3/4
DT22HEX-1/4-28*	3	7/16	2-7/8	3/4
DT22HEX-5/16-18*	G	1/2	3-1/4	15/16
DT22HEX-5/16-24*	I	1/2	3-1/4	15/16
DT22HEX-3/8-16**	5/16	3/4	3-1/2	1-1/16
DT22HEX-3/8-24**	Q	3/4	3-1/2	1-1/16
DT22HEX-7/16-14**	U	3/4	3-7/8	1-1/4
DT22HEX-7/16-20**	25/64	3/4	3-7/8	1-1/4
DT22HEX-1/2-13**	27/64	1	4	1-3/8
DT22HEX-1/2-20**	29/64	1	4	1-3/8

	BOSCH. COMPACT 14.4V
US LOCK	io
The same of the sa	

EDP No./ Diameter	Drill Diameter	Drill Length (inches)	Overall Length (inches)	Thread Length (inches)
DT22HEX-M4X.7*	30	5/16	2-7/16	1/2
DT22HEX-M5X.8*	19	3/8	2-1/2	9/16
DT22HEX-M6X1*	9	3/8	2-3/4	11/16
DT22HEX-M8X1.25*	17/64	1/2	3-1/8	7/8
DT22HEX-M10X1.5**	Q	3/4	3-1/4	15/16
DT22HEX-M12X1.75*	Y	7/8	3-5/8	1-1/16

- \* 1/4" Hex Shank
- \*\* 11/32" Hex Shank

DT22HEX is ideal for the following industries:

- Electrical
- Maintenance
- Industrial
- Automotive

DT22HEX is ideal for the following materials:

- Aluminum
- Steel / Stainless Steel
- Bronze / Brass
- Cast Iron
- Zinc

\* 1/4" Hex Shank \*\* 11/32" Hex Shank





## TAPPER

Power Tapper List No. XLT

Description: Thread holes in seconds.

Tap accurate threads every time. Eliminate tap misalignment. Eliminate tap breakage.

#### **Application:**

Engineered for heavy duty use on-site or in the shop. Popular applications include, architectural glass and metal work, steel fabrication, fleet maintenance, railway passis duty the maintenance. repair, elevator maintenance, door and hardware fabrication/installation.

Designed for high production tapping with high-speed steel taps. Features include: automatic reverse and pivoting tap collet for fast, trouble-free alignment. Especially productive when hundreds of holes need to be threaded. The XLT Tapper is easy to use, powerful and lightweight. Controlled speeds allow operator to thread perfect holes every time. With safety in mind, the tapper was designed with a built-in-safety clutch, reducing injuries in the field. Fits all standard square shank taps from #10 to 9/16" in steel, and #10 to 5/8" in aluminum.

### **Tap More Holes • Save More Time • Create Precise Threads**





- Adjustable depth-stop controls threading depth . Pivoting tap collet for trouble-free tap alignment
  - . Spindle clutch for safer jam-free tapping

#### Includes:

- Carrying Case Side Handle Depth Gauge 4mm Hex Key

### **High Performance**

- Tap 10x Faster Than Hand Tapping
- Less Tap Breakage Increases **Productivity**
- Powerful 450 Watt Motor

### **High Tech**

- Automatic Reversing Action
- Consistent Speed Control
- . Built-in pivoting tap collet

### **Easy To Use & Safe**

- Built-In Safety Clutch
- Lightweight: 6 lbs
- . Unique Gearbox Design For
- **Precise Torque Control**
- Depth Stop

### **High Capacity**

- Fits standard square shank taps
- Steel (ferrous materials) #10 up to 9/16" (14mm)
- Aluminum (non-ferrous materials) #10 up to 5/8" (16mm)



## **Spiral Point Taps**List No. XL22

pac


Plug Style / Three Flute / Heavy Duty / Surface Treated



Description: Spiral point taps eject chips forward. Necked design for deeper, more trouble free tapping. Freer coolant flow tocutting edges. Heavier core for less breakage. Three flutes for 50 % less toothload. Promotes faster tapping and extended tool life. Good for stainless steel.

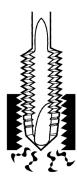
Application: Recommended for all through-hole applications. Used on low through high carbon steel, alloyed steels, steel drop forgings, grey cast iron, titanium, stainless steel, nimonic alloys, manganese, spring steels

EDP No./	Н	No. of	Length of	Overall
Size	Limits	Flutes	Thread	Length
XL22-4-40	H2	3	9/16	2
XL22-6-32	Н3	3	11/16	2
XL22-6-40	H2	3	11/16	2
XL22-8-32	Н3	3	3/4	2-1/8
XL22-8-36	H2	3	3/4	2-1/8
XL22-10-24	Н3	3	7/8	2-3/8
XL22-10-32	Н3	3	7/8	2-3/8
XL22-12-24	Н3	3	15/16	2-3/8
XL22-12-28	Н3	3	15/16	2-3/8
XL22-1/4-20	Н3	3	1	2-1/2
XL22-1/4-28	Н3	3	1	2-1/2
XL22-5/16-18	Н3	3	1-1/8	2-3/4
XL22-5/16-24	Н3	3	1-1/8	2-3/4
XL22-3/8-16	Н3	3	1-1/4	2-15/16
XL22-3/8-24	Н3	3	1-1/4	2-15/16
XL22-7/16-14	Н3	3	1-7/16	3-5/32
XL22-7/16-20	Н3	3	1-7/16	3-5/32
XL22-1/2-13	Н3	3	1-21/32	3-3/8
XL22-1/2-20	Н3	3	1-21/32	3-3/8
XL22-5/8-11	Н3	3	1-13/16	3-13/16
XL22-5/8-18	Н3	3	1-13/16	3-13/16
XL22-3/4-10	Н3	3	2	4-1/4
XL22-3/4-16	Н3	3	2	4-1/4





Available in iPac



Commonly referred to as "gun taps", spiral point quickly shears and ejects chips ahead of the tap. They are recommended for tapping stainless steel and tough alloys.



### **Metric Spiral Point Taps** List No. XL22M

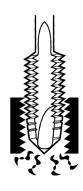
Plug Style / Three Flute / Heavy Duty / Surface Treated



Description: Spiral point taps eject chips forward. Necked design for deeper, more trouble free tapping. Freer coolant flow tocutting edges. Heavier core for less breakage. Three flutes for 50% less tooth load. Promotes faster tapping and extended tool life. Good for stainless steel.

Application: Recommended for all through-hole applications. Used on low through high carbon steel, alloyed steels, steel drop forgings, grey cast iron, titanium, stainless steel, nimonic alloys, manganese, spring steels

EDP No./ Size	D Limits	No. of Flutes	Length of Thread	Overall Length
XL22M-2.5x.45	D3	2	1/2	1-13/16
XL22M-3x.5	D3	2	5/8	1-15/16
XL22M-3.5x.6	D4	2	11/16	2
XL22M-4x.7	D4	3	3/4	2-1/8
XL22M-5x.8	D4	3	7/8	2-3/8
XL22M-6x1	D5	3	1	2-1/2
XL22M-8x1.25	D5	3	1-1/8	2-23/32
XL22M-10x1.5	D6	3	1-1/4	2-15/16
XL22M-12x1.75	D6	3	1-21/32	3-3/8
XL22M-14x2	D7	3	1-21/32	3-19/32
XL22M-16x2	D7	3	1-13/16	3-13/16



Commonly referred to as "gun taps", spiral point quickly shears and ejects chips ahead of the tap. They are recommended for tapping stainless steel and tough alloys.



### **Spiral Point Taps Titanium Nitride Coated**

List No. XL22T

Plug Style / Three Flute / Heavy Duty



Description: Titanium Nitride surface treatment for longer tap life and less breakage. Three flute design reduces torque while the neck promotes coolant flow to the cutting edges. TiN coating gives increased surface hardness, increased durability and high lubricity.

Application: Permits tapping of high tensile martensitic stainless steels and titanium alloys at high speeds.

EDP No./ Size	H Limits	No. of Flutes	Length of Thread	Overall Length	EDP No./ Size	H Limits	No. of Flutes	Length of Thread	Overall Length
XL22T-4-40	H2	3	9/16	2	XL22T-5/16-24	Н3	3	1-1/8	2-3/4
XL22T-6-32	Н3	3	11/16	2	XL22T-3/8-16	Н3	3	1-1/4	2-15/16
XL22T-6-40	H2	3	11/16	2	XL22T-3/8-24	Н3	3	1-1/4	2-15/16
XL22T-8-32	Н3	3	3/4	2-1/8	XL22T-7/16-14	Н3	3	1-7/16	3-5/32
XL22T-8-36	H2	3	3/4	2-1/8	XL22T-7/16-20	Н3	3	1-7/16	3-5/32
XL22T-10-24	Н3	3	7/8	2-3/8	XL22T-1/2-13	Н3	3	1-21/32	3-3/8
XL22T-10-32	Н3	3	7/8	2-3/8	XL22T-1/2-20	Н3	3	1-21/32	3-3/8
XL22T-12-24	Н3	3	15/16	2-3/8	XL22T-5/8-11	Н3	3	1-13/16	3-13/16
XL22T-12-28	Н3	3	15/16	2-3/8	XL22T-5/8-18	Н3	3	1-13/16	3-13/16
XL22T-1/4-20	Н3	3	1	2-1/2	XL22T-3/4-10	Н3	3	2	4-1/4
XL22T-1/4-28	Н3	3	1	2-1/2	XL22T-3/4-16	Н3	3	2	4-1/4
XL22T-5/16-18	Н3	3	1-1/8	2-3/4					



### Spiral Point Taps List No.321 | Li

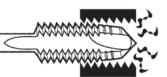
Plug Style / Standard "H" Limits **HSS** 

List No. 321M **Metric Hand Taps / HSS Plug Style / Ground Threads**  **Description: Spiral point taps cut** with a shearing action that shoots the chips ahead of the tap.

Application: For tapping of "through holes" or deep blind holes where a shoulder exists for chips to collect.



Spiral point quickly shears and ejects chips ahead of the tap.



EDP No./	Н	No. of	Length of	Overall
Size	Limits	Flutes	Thread	
		•		Length
321-0-80	H1	2	5/16	1-5/8
321-1-64	H1	2	3/8	1-11/16
321-1-72	H1	2	3/8	1-11/16
321-2-56	H2	2	7/16	1-3/4
321-2-64	H2	2	7/16	1-3/4
321-3-48	H2	2	1/2	1-13/16
321-3-56	H2	2	1/2	1-13/16
321-4-36	H2	2	9/16	1-7/8
321-4-40	H2	2	9/16	1-7/8
321-4-48	H2	2	9/16	1-7/8
321-5-40	H2	2	5/8	1-15/16
321-5-44	H2	2	5/8	1-15/16
321-6-32	H2	2	11/16	2
321-6-40	H2	2	11/16	2
321-8-32	H2	2	3/4	2-1/8
321-8-36	H2	2	3/4	2-1/8
321-10-24	Н3	2	7/8	2-3/8
321-10-32	Н3	2	7/8	2-3/8
321-12-24	Н3	2	15/16	2-3/8
321-12-28	Н3	2	15/16	2-3/8
321-1/4-20	Н3	2	1	2-1/2
321-1/4-28	Н3	2	1	2-1/2
321-5/16-18	Н3	2	1-1/8	2-23/32
321-5/16-24	Н3	2	1-1/8	2-23/32
321-3/8-16	Н3	3	1-1/4	2-15/16
321-3/8-24	Н3	3	1-1/4	2-15/16
321-7/16-14	Н3	3	1-7/16	3-5/32
321-7/16-20	Н3	3	1-7/16	3-5/32
321-1/2-13	Н3	3	1-21/32	3-3/8
321-1/2-20	Н3	3	1-21/32	3-3/8
321-5/8-11	Н3	3	1-13/16	3-13/16
321-5/8-18	Н3	3	1-13/16	3-13/16
321-3/4-10	Н3	3	2	4-1/4
321-3/4-16	H3	3	2	4-1/4
021 0/T 10	110	· ·	-	7 1/7

EDP No./	D	No. of	Length of	Overall
Size	Limits	Flutes	Thread	Length
321M-1.6x.35	3	2	5/16	1-5/8
321M-2x.4	3	2	7/16	1-3/4
321M-2.2x.45	3	2	7/16	1-3/4
321M-2.5x.45	3	2	1/2	1-13/16
321M-3x.5	3	2	5/8	1-15/16
321M-3.5x.6	4	2	11/16	2
321M-4x.7	4	2	3/4	2-1/8
321M-4.5x.75	4	2	7/8	2-3/8
321M-5x.8	4	2	7/8	2-3/8
321M-6x1	5	2	1	2-1/2
321M-7x1	5	2	1-1/8	2-23/32
321M-8x1	5	3	1-1/8	2-23/32
321M-8x1.25	5	2	1-1/8	2-23/32
321M-10x1.25	5	3	1-1/4	2-15/16
321M-10x1.5	6	3	1-1/4	2-15/16
321M-12x1.25	5	3	1-21/32	3-3/8
321M-12x1.75	6	3	1-21/32	3-3/8
321M-14x1.5	6	3	1-21/32	3-19/32
321M-14x2	7	3	1-21/32	3-19/32
321M-16x1.5	6	3	1-13/16	3-13/16
321M-16x2	7	3	1-13/16	3-13/16
321M-18x2.5	7	3	1-13/16	4-1/32
321M-20x2.5	7	3	2	4-15/32

List 321 / 321M is only available in plug style.



### **Spiral Point Taps TiN Coated** List No. 321T Plug Style / Titanium Nitride Coated / HSS



Description: Cut with a shearing action that shoots the chips ahead of the tap. TiN coating gives increased surface hardness, greater durability & high lubricity.

Application: For tapping of "through holes" or deep blind holes where a shoulder exists for chips to collect.

EDP No./ Size	H Limits	No. of Flutes	Length of Thread	Overall Length
321T-6-32	Н3	2	11/16	2
321T-8-32	Н3	2	3/4	2-1/8
321T-8-36	H2	2	3/4	2-1/8
321T-10-24	Н3	2	7/8	2-3/8
321T-10-32	Н3	2	7/8	2-3/8
321T-12-24	Н3	2	15/16	2-3/8
321T-12-28	Н3	2	15/16	2-3/8
321T-1/4-20	Н3	2	1	2-1/2
321T-1/4-28	Н3	2	1	2-1/2
321T-5/16-18	Н3	2	1-1/8	2-23/32
321T-5/16-24	Н3	2	1-1/8	2-23/32
321T-3/8-16	Н3	3	1-1/4	2-15/16
321T-3/8-24	Н3	3	1-1/4	2-15/16
321T-7/16-14	Н3	3	1-7/16	3-5/32
321T-7/16-20	Н3	3	1-7/16	3-5/32
321T-1/2-13	Н3	3	1-21/32	3-3/8
321T-1/2-20	Н3	3	1-21/32	3-3/8
321T-5/8-11	Н3	3	1-13/16	3-13/16
321T-5/8-18	Н3	3	1-13/16	3-13/16
321T-3/4-10	Н3	3	2	4-1/4
321T-3/4-16	Н3	3	2	4-1/4





### High Speed Hand Taps

List No. 308

Standard "H" Limits / Ground Thread



**Description: High quality high** speed hand tap.

**Application: Operated in tap** wrenches or production tapping heads for general purpose tapping supplied in standard "H" limits that will provide an adequate "class of fit" for standard tapping applications.



EDP No./ Size	H Limits	No. of Flutes	Length of Thread	Overall Length
308-0-80	H1	2	5/16	1-5/8
308-1-64	H1	2	3/8	1-11/16
308-1-72	H1	2	3/8	1-11/16
308-2-56	H2	3	7/16	1-3/4
308-2-64	H2	3	7/16	1-3/4
308-3-48	H2	3	1/2	1-13/16
308-3-56	Н3	3	1/2	1-13/16
308-4-40*	H2	3	9/16	1-7/8
308-4-48	H2	3	9/16	1-7/8
308-4-36	H2	3	9/16	1-7/8
308-5-40	Н3	3	5/8	1-15/16
308-5-44	H2	3	5/8	1-15/16
308-6-32*†	Н3	3	11/16	2



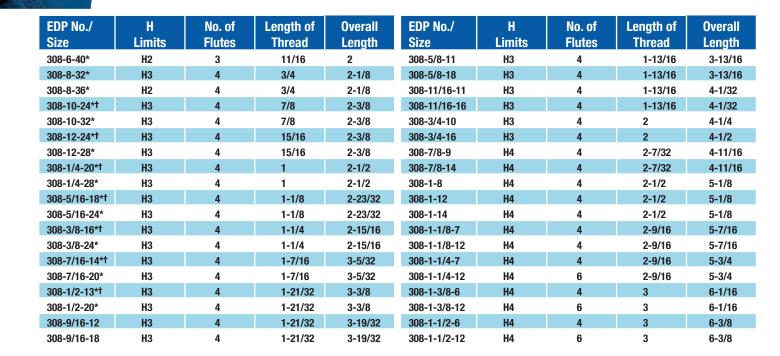
<sup>\*</sup> Available in iPac

<sup>†</sup> Available in iPac Tap & Drill combination pack with either XL5 or XGO jobber drill bits.



### List No. 308 continued

vereneren in anne





### **Left Hand High Speed Hand Taps**

List No. 308LH

Left Hand / Standard "H" Limits / Ground Thread



Description: High quality left hand high speed hand tap.

Application: Operated in tap wrenches or production tapping heads for general purpose tapping supplied in standard "H" limits that will provide an adequate "class of fit" for standard tapping applications.

EDP No./ Size	H Limits	No. of Flutes	Length of Thread	Overall Length
308LH-10-32	Н3	4	7/8	2-3/8
308LH-1/4-20	Н3	4	1	2-1/2
308LH-1/4-28	Н3	4	1	2-1/2
308LH-5/16-18	Н3	4	1-1/8	2-23/32
308LH-5/16-24	Н3	4	1-1/8	2-23/32
308LH-3/8-16	Н3	4	1-1/4	2-15/16
308LH-3/8-24	Н3	4	1-1/4	2-15/16
308LH-7/16-14	Н3	4	1-7/16	3-5/32
308LH-7/16-20	Н3	4	1-7/16	3-5/32

-	<u></u>	
- Transman		mmmmm

Cuts threads with a left hand rotation used in applications where left hand studs or fasteners are required.

Please specify taper, plug, bottom or set when ordering.

EDP No./ Size	H Limits	No. of Flutes	Length of Thread	Overall Length
308LH-1/2-13	Н3	4	1-21/32	3-3/8
308LH-1/2-20	Н3	4	1-21/32	3-3/8
308LH-9/16-12	Н3	4	1-21/32	3-19/32
308LH-9/16-18	Н3	4	1-21/32	3-19/32
308LH-5/8-11	Н3	4	1-13/16	3-13/16
308LH-5/8-18	Н3	4	1-13/16	3-13/16
308LH-3/4-10	Н3	4	2	4-1/4
308LH-3/4-16	Н3	4	2	4-1/4
308LH-7/8-9	H4	4	2-7/32	4-11/16
308LH-7/8-14	H4	4	2-7/32	4-11/16
308LH-1-8	H4	4	2-1/2	5-1/8
308LH-1-12	H4	4	2-1/2	5-1/8
308LH-1-14	H4	4	2-1/2	5-1/8



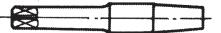
## Metric High Speed Hand Taps List No. 308M Metric / Ground Thread / HSS



Description: High quality metric high speed hand tap.

Application: Operated in tap wrenches or production tapping heads for general purpose tapping supplied in standard "D" limits that will provide an adequate "class of fit" for standard tapping applications.

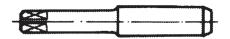
		- A		
EDP No./	D Limits	No. of Flutes	Length of	Overall
Size	D LIIIIIIS	No. of Flutes	Thread	Length
308M-1.6x.35	3	2	1-5/8	5/16
308M-1.8x.35	3	2	1-11/16	3/8
308M-2x.4	3	3	1-3/4	7/16
308M-2.2x.45	3	3	1-3/4	7/16
308M-2.5x.45	3	3	1-13/16	1/2
308M-3x.5	3	3	1-15/16	5/8
308M-3x.6-P	3	3	2	11/16
308M-3.5x6	-	-	-	-
308M-4x.7	4	4	2-1/8	3/4
308M-4x.75P	-	-	-	-
308M-4.5x.75	4	4	2-3/8	7/8
308M-5x.8	4	4	2-3/8	7/8
308M-5x.9P	-	-	-	-
308M-5.5x.9	3	4	2-3/8	7/8
308M-6x.75	3	4	2-3/8	7/8
308M-6x1	5	4	2-1/2	1
308M-7x.75	3	4	2-3/8	7/8
308M-7x1	5	4	2-3/8	15/16
308M-8x1.0	5	4	2-23/32	1-1/8
308M-8x1.25	5	4	2-23/32	1-1/8
308M-9x1P	-	-	-	-
308M-9x1.25	5	4	2-53/64	55/64
308M-10x1.25	5	6	2-15/16	1-1/4
308M-10x1.5	6	4	2-15/16	1-1/4
308M-11x1.5	5	4	3-11/32	31/32
308M-12x1.25	5	4	3-3/8	1-21/32
308M-12x1.5P	-	-	-	-
308M-12x1.75	6	4	3-3/8	1-21/32
308M-14x1.5	6	4	3-19/32	1-21/32
308M-14x2	7	4	3-19/32	1-21/32
308M-16x1.5	6	4	3-13/16	1-13/16
308M-16x2	7	4	3-13/16	1-13/16
308M-18x1.5	6	4	4-1/32	1-13/16
308M-18x2.5	7	4	4-13/32	1-29/64
308M-20x2.5	7	4	4-15/32	2
308M-22x2.5	7	4	4-11/16	2-7/32
308M-24x3	8	4	4-29/32	2-7/32
308M-27x3	8	4	5-1/8	2-1/2
308M-30x3.5	9	4	5-7/16	2-9/16
308M-33x3.5	9	4	5-3/4	2-9/16
308M-36x4	9	4	6-1/16	3
308M-39x4	9	6	6-11/16	3-3/16
308M-42x4.5	10	6	7	3-3/16
308M-45x4.5	10	6	7-5/16	3-9/16
308M-48x5	11	6	7-5/8	3-9/16
308M-52x5	11	6	8	3-9/16
308M-56x5.5	11	6	8-1/4	3-9/16



**Taper taps** Distribute the cutting load across 7-10 threads. Used for starting a threaded hole.



**Plug taps** Most commonly used, distribute the load across 3-5 threads of chamber.



**Bottoming taps** Have only 1-1-1/2 threads of chamfer and are used to tap to the bottom of a blind hole.

Please specify: T (taper), P (plug), B (bottom) or S (set) when ordering. If not specified then plug style will be supplied.

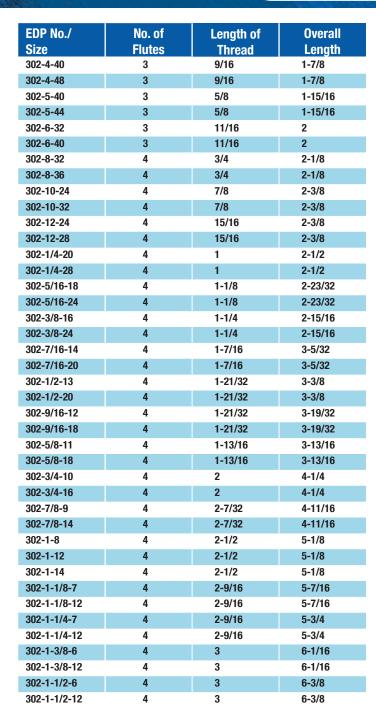


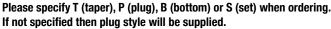
**CHAMPION** 

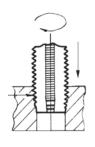
### Carbon Steel Hand Taps List No. 302 | List No. 302M

List No. 302M Metric Hand Taps Plug Style















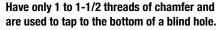




Taper taps
Distribute the cutting load across 7–10
threads. Used for starting a threaded hole.
Plug taps

Most commonly used, distribute the load across 3–5 threads of chamfer.

**Bottoming taps** 



EDP No./ Size	No. of Flutes	Length of Thread	Overall Length
302M-3X.5-P	3	5/8	1-5/16
302M-3X.6-P	3	5/8	1-5/16
302M-4X.7-P	4	3/4	2-1/8
302M-4X.75-P	4	3/4	2-1/8
302M-5X.8-P	4	15/16	2-3/8
302M-5X.9-P	4	15/16	2-3/8
302M-6X1-P	4	1	2-1/2
302M-7X1-P	4	1-1/8	2-1/2
302M-8X1.25-P	4	1-1/8	2-23/32
302M-9X1-P	4	1-1/4	2-7/8
302M-9X1.25-P	4	1-1/4	2-7/8
302M-10X1.25-P	4	1-1/4	2-15/16
302M-10X1.5-P	4	1-1/4	2-15/16
302M-11X1.5-P	4	1-7/16	3-5/32
302M-12X1.5-P	4	1-21/32	3-3/8
302M-12X1.75-P	4	1-21/32	3-3/8
302M-14X1.25-P	4	1-21/32	3-21/32
302M-14X2-P	4	1-21/32	3-21/32
302M-16X1.5-P	4	1-13/16	3-13/16
302M-16X2-P	4	1-13/16	3-13/16
302M-18X1.5-P	4	1-13/16	4-1/32
302M-18X2.5-P	4	1-13/16	4-1/32

List 302M is only available in plug style.





### **Heavy Duty Spiral Flute Taps** List No. XL46

Description: Spiral flute taps are designed to tap "blind holes", improved chip lifting for faster tapping and increased threading accuracy.

Application: Heavy duty design cuts easily through steel alloys.



EDP No./ Size	H Limits	No. of Flutes	Length of Thread	Overall Length
XL46-6-32	3	2	11/16	2
XL46-8-32	3	3	3/4	2-1/8
XL46-10-24	3	3	7/8	2-3/8
XL46-10-32	3	3	7/8	2-3/8
XL46-12-24	3	3	15/16	2-3/8
XL46-1/4-20	3	3	1	2-1/2
XL46-1/4-28	3	3	1	2-1/2
XL46-5/16-18	3	3	1-1/8	2-23/32
XL46-5/16-24	3	3	1-1/8	2-23/32
XL46-3/8-16	3	3	1-1/4	2-15/16
XL46-3/8-24	3	3	1-1/4	2-15/16
XL46-7/16-14	3	3	1-7/16	3-5/32
XL46-7/16-20	3	3	1-7/16	3-5/32
XL46-1/2-13	3	3	1-21/32	3-3/8
XL46-1/2-20	3	3	1-21/32	3-3/8

Specify plug or bottom when ordering.





Description / Application:
Originally designed to
provide extra reach to tap the oil
cups and set screw holes of pulley
parts. The long shank permits
tapping other long reach
applications.

EDP No./ Size	H Limits	No. of Flutes	Length of Thread	Overall Length
3006-1/4-20	Н3	4	1	6
3006-5/16-18	Н3	4	1-1/8	6
3006-3/8-16	Н3	4	1-1/4	6
3006-7/16-14	Н3	4	1-7/16	6
3006-1/2-13	Н3	4	1-21/32	6
3006-5/8-11	Н3	4	1-13/16	6



### **8 Thread High Speed Hand Taps**


**List No. 3088** 

8 Thread Special / Ground Thread

Description: High speed steel special "8 thread" series taps all feature 8 threads per inch.

Application: Engineered specifically for liquid transmission equipment found extensively in the oil fields.

EDP No./ Size	H Limits	No. of Flutes	Length of Thread	Overall Length
3088-1-1/8	H5	4	2-9/16	5-7/16
3088-1-1/4	H5	4	2-9/16	5-3/4
3088-1-3/8	H5	4	3	6-1/16
3088-1-1/2	H5	4	3	6-3/8
3088-1-5/8	Н6	6	3-3/16	6-11/16
3088-1-3/4	Н6	6	3-3/16	7
3088-1-7/8	Н6	6	3-9/16	7-5/16
3088-2	Н6	6	3-9/16	7-5/8
3088-2-1/8	Н6	6	3-9/16	8
3088-2-1/4	Н6	6	3-9/16	8-1/4
3088-2-3/8	Н6	6	4	8-1/2
3088-2-1/2	Н6	6	4	8-3/4
3088-2-5/8	Н6	6	4	8-3/4
3088-2-3/4	Н8	6	4	9-1/4
3088-2-7/8	Н8	8	4	9-1/4
3088-3	Н8	8	4-9/16	9-3/4
3088-3-1/4	Н8	8	4-9/16	10
3088-3-1/2	Н8	8	4-15/16	10-1/2
3088-3-3/4	Н8	8	5-5/16	10-1/2
3088-4	Н8	8	5-5/16	10-3/4



Specify taper, plug, bottoming or set when ordering.



### **Taper Pipe Taps** List No. 324

NPT / Regular Hook / 3/4" taper/ft. / Ground Thread / HSS



Description: Designed to produce threads where mated parts are not required to withstand high fluid or gas pressures & where the use of a sealing compound or tape is acceptable to produce a leakproof thread.

Application: For tapping of pipe and pipe fittings.

EDP No./ Size	No. of Flutes	Length of Thread	Overall Length	EDP No./ Size	No. of Flutes	Length of Thread	Overall Length
324-1/16-27	4	11/16	2-1/8	324-3/4-14	5	1-3/8	3-1/4
324-1/8-27	4	3/4	2-1/8	324-1-11-1/2	5	1-3/4	3-3/4
324-1/4-18	4	1-1/16	2-7/16	324-1-1/4-11-1/2	5	1-3/4	4
324-3/8-18	4	1-1/16	2-9/16	324-1-1/2-11-1/2	7	1-3/4	4-1/4
324-1/2-14	4	1-3/8	3-1/8	324-2-11-1/2	7	1-3/4	4-1/2



### High Hook Taper Pipe Taps List No. 324H

NPT / High Hook / 3/4" taper/ft. / Ground Thread / HSS



Description: Designed for ductile materials which normally produce long continuous chips, such as aluminum, free machining stainless, mild steels and plastics.

Application: For tapping of pipe and pipe fittings.

EDP No./ Size	No. of Flutes	Length of Thread	Overall Length
324H-1/16-27	4	11/16	2-1/8
324H-1/8-27	4	3/4	2-1/8
324H-1/4-18	4	1-1/16	2-7/16
324H-3/8-18	4	1-1/16	2-9/16
324H-1/2-14	4	1-3/8	3-1/8

EDP No./ Size	No. of Flutes	Length of Thread	Overall Length
324H-3/4-14	5	1-3/8	3-1/4
324H-1-11-1/2	5	1-3/4	3-3/4
324H-1-1/4-11-1/2	5	1-3/4	4
324H-1-1/2-11-1/2	7	1-3/4	4-1/4
324H-2-11-1/2	7	1-3/4	4-1/2

CHAMPION)

### **Interrupted Thread Taper Pipe Taps**

**List No. 3241** 

NPT / Ground Thread / HSS



Description: For threading a wide variety of materials, both ferrous and non ferrous, where chip disposal is a problem.

Application: For materials which are difficult to work in, such as stainless steel, titanium and bronzes.

The first few threads are full and the balance interrupted, to reduce drag while taper pipe threading.

Facing for the lubricant to yearly the cutting	an adman Dadman the frietien and tenning termin
Easier for the lubricant to reach the cutting	ng edges. Reduces the friction and tapping torque.

EDP No./	No. of	Length of	Overall		
Size	Flutes	Thread	Length		
3241-1/8-27	5	3/4	2-1/8		
324I-1/4-18	5	1-1/16	2-7/16		
3241-3/8-18	5	1-1/16	2-9/16		
3241-1/2-14	5	1-3/8	3-1/8		
3241-3/4-14	5	1-3/8	3-1/4		

EDP No./ Size	No. of Flutes	Length of Thread	Overall Length
3241-1-11-1/2	5	1-3/4	3-3/4
3241-1-1/4-11-1/2	5	1-3/4	4
3241-1-1/2-11-1/2	7	1-3/4	4-1/4
3241-2-11-1/2	7	1-3/4	4-1/2



### **Straight Pipe Taps**

List No. 325

NPS / Ground Thread / HSS



**Description: Identical with Taper** style but have a straight thread.

Application: For tapping holes or couplings. For low pressure work to assemble with taper threaded pipe or fittings to secure a tight joint when a sealer is used.

EDP No./ Size	No. of Flutes	Length of Thread	Overall Length
325-1/8-27	4	3/4	2-1/8
325-1/4-18	4	1-1/16	2-7/16
325-3/8-18	4	1-1/16	2-9/16

EDP No./ Size	No. of Flutes	Length of Thread	Overall Length
325-1/2-14	4	1-3/8	3-1/8
325-3/4-14	5	1-3/8	3-1/4
325_1_11_1/2	5	1-3/4	3-3/4

### CHAMPION)

### **Carbon Steel Taper Pipe Taps**

List No. 304

NPT / 3/4" taper/ft. / Carbon Steel



Description: Nominal size is that of the pipe fitting to be tapped.

Application: Rethreading, cleaning up damaged and rusty threads.

Diameter of tap increases from the entering end of the thread portion at the rate of 3/4" per foot; the angle formed by the sides of the thread is 60°.

EDP No./ Size	No. of Flutes	Length of Thread	Overall Length
304-1/8-27	4	3/4	2-1/8
304-1/4-18	4	1-1/16	2-7/16
304-3/8-18	4	1-1/16	2-9/16
304-1/2-14	4	1-3/8	3-1/8
304-3/4-14	5	1-3/8	3-1/4

EDP No./ Size	No. of Flutes	Length of Thread	Overall Length
304-1-11-1/2	5	1-3/4	3-3/4
304-1-1/4-11-1/2	5	1-3/4	4
304-1-1/2-11-1/2	6	1-3/4	4-1/4
304-2-11-1/2	6	1-3/4	4-1/2
304-2-1/2-8	6	1-3/4	4-1/2
304-3-8	6	1-3/4	4-1/2



**Hex Converter for Round Dies** 

**List No. 3305** 



Description: Hexagon adaptors for round dies permit the use of round adjustable dies with a wrench when the use of a die stock is impractical.

Application: Enables round dies to be held securely in an open end wrench or in a vise.

EDP No./ Size	0.D.	Size Across Flats
3305-13/16	13/16	1
3305-1	1	1-1/4
3305	1-1/2	2
3305-2	2	2-1/2





"T" Handle Tap Wrenches List No. 3002 / 2002



Description: For use with taps or reamers with squared shanks in hand operations.

### "T" Handle Tap Wrenches

List No. 3002 "T" Handle

EDP No./ Size	Range
3002-1	1/16-1/4
3002-2	7/32-1/2

#### List No. 3002 "T" Handle Ratchet Style

EDP No./ Size	Range
3002-3	1/16-1/4
3002-4	7/32-1/2

### List No. 2002 "T" Handle Contractor Series

EDP No./ Size	Range
2002-1	0-1/4
2002-2	1/4-1/2





### **Bar Handle Tap Wrenches** List No. 3001



Description: For use with taps or reamers with squared shanks in hand operations.

EDP No./ Size	Overall Length	Range
3001-0	7-1/2	1/16-1/4
3001-15	11-1/2	5/32-1/2
3001-13	15-1/2	5/32-3/4
3001-7	19-1/2	1/4-1-1/8
3001-8	42-1/2	3/4-1-5/8
3001-22	56-1/2	1-2-1/2



Description: Die stock for use with

EDP No./ Size	Overall Length
3291x13/16	6-1/4"
3291x1	9"
3291x1-1/2	14"
3291x2	23"



EDP No./ Size Overall Length

3292x1 9-1/2"

3292x1-7/16 13"

4

with CS30, CS30M dies.

Description: Hex die stocks for use



#### **Hexagon Rethreading Dies** List No. 330 / List No. 330LH **Carbon Steel**

**EDP No./ Size** 

330-3/4-10

330-3/4-16 330-7/8-9

330-7/8-14

Carbon Steel / Left Hand



(A) Size Across

**Flats** 

1-7/16

1-7/16

1-5/8

1-5/8

Description: Use with any open end, box or adjustable wrench. Chamfered on both sides, double the life of the single chamfer style. Often referred to as thread chasers.

Application: For dressing over bruised or rusty threads.

(B) Die

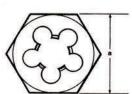
**Thickness** 

3/4

3/4

7/8

7/8







			330-1-8	1-13/16	1
			330-1-12	1-13/16	1
EDD No. / Cine	(A) Size Across	(B) Die	330-1-14	1-13/16	1
EDP No./ Size	Flats	Thickness	330-1-1/8-7	2	1
330-6-32	19/32	1/4	330-1-1/8-12	2	1
330-8-32	19/32	1/4	330-1-1/4-7	2-3/16	1
330-10-24	19/32	1/4	330-1-1/4-12	2-3/16	1
330-10-32	19/32	1/4	330-1-3/8-6	2-3/8	1
330-12-24	19/32	1/4	330-1-3/8-12	2-3/8	1
330-1/4-20	19/32	1/4	330-1-1/2-6	2-9/16	1
330-1/4-28	19/32	1/4	330-1-1/2-12	2-9/16	1
330-5/16-18	11/16	5/16	330-1-3/4-5	3	1
330-5/16-24	11/16	5/16	330-1-3/4-12	3	1
330-3/8-16	25/32	3/8	330-2-4-1/2	3-7/16	1-1/4
330-3/8-24	25/32	3/8	330-2-12	3-7/16	1-1/4
330-7/16-14	7/8	7/16	330-2-1/4-4-1/2	3-3/4	1-1/4
330-7/16-20	7/8	7/16	330-2-1/4-12	3-3/4	1-1/4
330-1/2-13	1-1/16	1/2	330-2-1/2-4	4-1/4	1-7/16
330-1/2-20	1-1/16	1/2	330-2-1/2-12	4-1/4	1-7/16
330-9/16-12	1-1/16	1/2	330-1/8NPT	1-1/16	3/8
330-9/16-18	1-1/16	1/2	330-1/4NPT	1-1/4	5/8
330-5/8-11	1-1/4	5/8	330-3/8NPT	1-7/16	5/8
330-5/8-18	1-1/4	5/8	330-1/2NPT	1-5/8	3/4
330-11/16-11	1-7/16	3/4	330-3/4NPT	2	13/16
330-11/16-16	1-7/16	3/4	330-1 NPT	2-3/8	1

Specify List No. 330LH for left hand hex



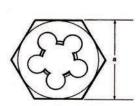
CHAMPION)

### **Hexagon Rethreading Dies** List No. 330M



Description: Use with any open end, box or adjustable wrench. Chamfered on both sides, double the life of the single chamfer style. Often referred to as thread chasers.

Application: For dressing over bruised or rusty threads.







EDP No./ Size	(A) Size Across Flats	(B) Die Thickness
330M-3.5x.6	0.710	1/4
330M-4x.7	0.710	1/4
330M-4.5x.75	0.710	1/4
330M-5x.8	0.710	1/4
330M-6x1	0.710	1/4
330M-7x1	0.820	5/16
330M-8x1	0.820	5/16

EDP No./ Size	(A) Size Across Flats	(B) Die Thickness
330M-8x1.25	0.820	5/16
330M-10x1.5	0.920	7/16
330M-12x1.25	1.100	1/2
330M-12x1.75	1.100	1/2
330M-14x1.5	1.300	1/2
330M-14x2	1.300	5/8
330M-16x2	1.300	5/8
330M-18x1.5	1.480	11/16
330M-18x2.5	1.480	11/16
330M-20x1.5	1.480	5/8
330M-20x2.5	1.480	11/16
330M-22x2.5	1.670	13/16
330M-24x3	2.050	15/16
330M-27x3	2.220	1-1/16



### **Hexagon Rethreading Dies** List No. 3308

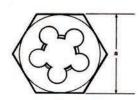
8 Thread Special / Carbon



Description: Use with any open end, box or adjustable wrench. Chamfered on both sides, double the life of the single chamfer style. Often referred to as thread chasers.

Application: For dressing over bruised or rusty threads. 8 pitch threads are a standard requirement in the energy industry.

Popular applications include power equipment, oilfield and gas







EDP No./ Size	No. of Flutes
3308-1-1/8	2-1/2
3308-1-1/4	2-1/2
3308-1-3/8	2-1/2
3308-1-1/2	2-1/2
3308-1-5/8	3
3308-1-3/4	3

EDP No./ Size	(A) Size Across Flats
3308-1-7/8	3
3308-2	3
3308-2-1/8	4
3308-2-1/4	4
3308-2-3/8	4
3308-2-1/2	4
3308-2-5/8	5
3308-2-3/4	5
3308-2-7/8	5
3308-3	5
3308-3-1/4	6
3308-3-1/2	6
3308-3-3/4	6
3308-4	6

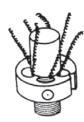


# Screw Adjustable Round Dies List No. 328 High Speed



Description: To cut new threads

Application: Can be adjusted for a tight or loose class of fit by the use of a set screw which can also be used to compensate for tool wear.





EDP No./ Size					
13/16" O.D.	1" O.D.	1-1/2" O.D.	2" O.D.		
328-6-32x13/16	328-6-32x1	-	-		
328-6-40x13/16	-	-	-		
328-8-32x13/16	328-8-32x1	-	-		
328-8-36-13/16	-	-	-		
328-10-24x13/16	328-10-24x1	-	-		
328-10-32x13/16	328-10-32x1	-	-		
328-12-24x13/16	328-12-24x1	-	-		
328-12-28x13/16	-	-	-		
328-1/4-20x13/16	328-1/4-20x1	328-1/4-20x1-1/2	-		
328-1/4-28x13/16	328-1/4-28x1	328-1/4-28x1-1/2	-		
328-5/16-18x13/16	328-5/16-18x1	328-5/16-18x1-1/2	-		
328-5/16-24x13/16	328-5/16-24x1	328-5/16-24x1-1/2	-		
-	328-3/8-16x1	328-3/8-16x1-1/2	-		
-	328-3/8-24x1	328-3/8-24x1-1/2	-		
-	328-7/16-14x1	328-7/16-14x1-1/2	-		
-	328-7/16-20x1	328-7/16-20x1-1/2	-		
-	-	328-1/2-13x1-1/2	-		
-	-	328-1/2-20x1-1/2	-		
-	-	328-9/16-12x1-1/2	-		
-	-	328-9/16-18x1-1/2	-		
-	-	328-5/8-11x1-1/2	328-5/8-11x2		
-	-	328-5/8-18x1-1/2	328-5/8-18x2		
-	-	-	328-3/4-10x2		
-	-	-	328-3/4-16x2		
-	-	-	328-7/8-9x2		
-	-	-	328-7/8-14x2		
-	-	-	328-1-8x2		
-	-	-	328-1-12x2		
-	-	-	328-1-14x2		



## **Hexagon Rethreading Dies**List No. CS30

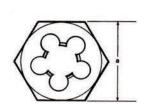
**Carbon Steel** 

List No. CS30M **Metric Carbon Steel** 



**Description: Use with any open** end, box or adjustable wrench. Chamfered on both sides, double the life of the single chamfer style. Often referred to as thread chasers.

**Application: For dressing over** bruised or rusty threads.







EDP No./	(A) Size Across	(B) Die	EDP No./	(A) Size Across	(B) Die
Size	Flats	Thickness	Size	Flats	Thickness
CS30-4-40	1	3/8	CS30M-3X.5	1	3/8
CS30-6-32	1	3/8	CS30M-3X.6	1	3/8
CS30-8-32	1	3/8	CS30M-4X.7	1	3/8
CS30-10-24	1	3/8	CS30M-4X.75	1	3/8
CS30-10-32	1	3/8	CS30M-5X.8	1	3/8
CS30-12-24	1	3/8	CS30M-5X.9	1	3/8
CS30-1/4-20	1	3/8	CS30M-6X1	1	3/8
CS30-1/4-28	1	3/8	CS30M-7X1	1	3/8
CS30-5/16-18	1	3/8	CS30M-8X1.25	1	3/8
CS30-5/16-24	1	3/8	CS30M-9X1	1	3/8
CS30-3/8-16	1	3/8	CS30M-9X1.25	1	3/8
CS30-3/8-24	1	3/8	CS30M-10X1.25	1	3/8
CS30-7/16-14	1	3/8	CS30M-10X1.5	1	3/8
CS30-7/16-20	1	3/8	CS30M-11X1.5	1	3/8
CS30-1/2-13	1	3/8	CS30M-12X1.5	1	3/8
CS30-1/2-20	1	3/8	CS30M-12X1.75	1	3/8
CS30-9/16-12	1-7/16	1/2	CS30M-14X1.25	1-7/16	1/2
CS30-9/16-18	1-7/16	1/2	CS30M-14X2	1-7/16	1/2
CS30-5/8-11	1-7/16	1/2	CS30M-16X1.5	1-7/16	1/2
CS30-5/8-18	1-7/16	1/2	CS30M-16X2	1-7/8	1/2
CS30-3/4-10	1-7/16	1/2	CS30M-18X1.5	1-7/8	1/2
CS30-3/4-16	1-7/16	1/2	CS30M-18X2.5	1-7/8	1/2
CS30-7/8-9	1-7/8	5/8	CS30M-1/8-28-BSP	1	3/8
CS30-7/8-14	1-7/8	5/8			
CS30-1-8	1-7/8	5/8			
CS30-1-12	1-7/8	5/8			
CS30-1-14	1-7/8	5/8			



### Solid Carbide End Mills List No. 106

2 Flute / Single End / Center Cutting / Right Hand Helix



Description: Can be used to plunge cut. Recommended for slotting applications.

Application: Milling cast irons, non-ferrous light metals and plastics.

EDP No./ Size	Shank Diameter	Flute Length	Overall Length
106-1/32X1/8	1/8	3/32	1-1/2
106-1/16X1/8	1/8	3/16	1-1/2
106-3/32X1/8	1/8	3/8	1-1/2
106-1/8X1/8	1/8	1/2	1-1/2
106-5/32X3/16	3/16	9/16	2
106-3/16X3/16	3/16	5/8	2
106-7/32X1/4	1/4	5/8	2
106-1/4X1/4	1/4	3/4	2-1/2
106-5/16X5/16	5/16	13/16	2-1/2

EDP No./ Size	Shank Diameter	Flute Length	Overall Length
106-3/8X3/8	3/8	7/8	2-1/2
106-7/16X7/16	7/16	1	2-3/4
106-1/2X1/2	1/2	1	3
106-9/16X9/16	9/16	1-1/4	3-1/2
106-5/8X5/8	5/8	1-1/4	3-1/2
106-3/4X3/4	3/4	1-1/2	4
106-7/8X7/8	7/8	1-1/2	4
106-1X1	1	1-1/2	4



### **Solid Carbide End Mills**List No. 107

2 Flute / Double End / Center Cutting / Right Hand Helix



Description: Recommended for slotting applications and plunge cutting.

Application: Plunge cutting, slotting, pocketing and profiling of cast irons, aluminum, copper, magnesium, plastics, composites & brass.

EDP No./ Size	Shank Diameter	Flute Length	Overall Length
107-1/8X1/8	1/8	1/4	1-1/2
107-5/32X3/16	3/16	5/16	2
107-3/16X3/16	3/16	3/8	2
107-7/32X1/4	1/4	1/2	2-1/2
107-1/4X1/4	1/4	1/2	2-1/2

EDP No./	Shank	Flute	Overall
Size	Diameter	Length	Length
107-9/32X5/16	5/16	1/2	2-1/2
107-5/16X5/16	5/16	1/2	2-1/2
107-3/8X3/8	3/8	9/16	2-1/2
107-7/16X7/16	7/16	9/16	2-3/4
107-1/2X1/2	1/2	5/8	3





### **High Speed End Mills List No. 600**

2 Flute / Single End / Center Cutting / HSS / Right Hand Helix



Application: Plunge cutting, slotting, pocketing and profiling of aluminum, carbon steel, alloy steel, tool steel & cast iron.



EDP No./ Size	Shank Diameter	Flute Length	Overall Length	EDP No./ Size	Shank Diameter	Flute Length	Overall Length
600-1/8X3/8	3/8	3/8	2-5/16	600-13/16X5/8	5/8	1-1/2	3-5/8
600-3/16X3/8	3/8	7/16	2-5/16	600-7/8X5/8	5/8	1-1/2	3-5/8
600-1/4X3/8	3/8	1/2	2-5/16	600-7/8X7/8	7/8	1-1/2	3-3/4
600-5/16X3/8	3/8	9/16	2-5/16	600-1X5/8	5/8	1-1/2	3-5/8
600-3/8X3/8	3/8	9/16	2-5/16	600-1X3/4	3/4	1-1/2	3-3/4
600-7/16X3/8	3/8	13/16	2-1/2	600-1X7/8	7/8	1-1/2	3-3/4
600-1/2X3/8	3/8	13/16	2-1/2	600-1X1	1	1-5/8	4-1/8
600-1/2X1/2	1/2	1	3	600-1-1/8X7/8	7/8	1-5/8	3-7/8
600-9/16X1/2	1/2	1-1/8	3-1/8	600-1-1/8X1	1	1-5/8	4-1/8
600-5/8X1/2	1/2	1-1/8	3-1/8	600-1-1/4X7/8	7/8	1-5/8	3-7/8
600-5/8X5/8	5/8	1-5/16	3-7/16	600-1-1/4X1	1	1-5/8	4-1/8
600-11/16X1/2	1/2	1-5/16	3-5/16	600-1-1/4X1-1/4	1-1/4	1-5/8	4-1/8
600-11/16X5/8	5/8	1-5/16	3-7/16	600-1-3/8X1	1	1-5/8	4-1/8
600-3/4X1/2	1/2	1-5/16	3-5/16	600-1-1/2X1	1	1-5/8	4-1/8
600-3/4X5/8	5/8	1-5/16	3-7/16	600-1-1/2X1-1/4	1-1/4	1-5/8	4-1/8
600-3/4X3/4	3/4	1-5/16	3-9/16	600-1-3/4X1-1/4	1-1/4	1-5/8	4-1/8
				600-2X1-1/4	1-1/4	1-5/8	4-1/8

### (CHAMPION)

### **TiN Coated End Mills** List No. 600T

2 Flute / Single End / Center Cutting / HSS / Right Hand Helix



Description: Titanium Nitride
Coating coating increases
surface hardness and lubricity
which protects the cutting edge,
reducing abrasive wear and friction.

Application: For production profiling and milling of keyways, slots and pockets

EDP No./ Size	Shank Diameter	Flute Length	Overall Length
600T-1/8X3/8	3/8	3/8	2-5/16
600T-3/16X3/8	3/8	7/16	2-5/16
600T-1/4X3/8	3/8	1/2	2-5/16
600T-5/16X3/8	3/8	9/16	2-5/16
600T-3/8X3/8	3/8	9/16	2-5/16
600T-7/16X3/8	3/8	13/16	2-1/2
600T-1/2X3/8	3/8	13/16	2-1/2
600T-1/2X1/2	1/2	1	3
600T-9/16X1/2	1/2	1-1/8	3-1/8
600T-5/8X1/2	1/2	1-1/8	3-1/8
600T-5/8X5/8	5/8	1-5/16	3-7/16
600T-11/16X1/2	1/2	1-5/16	3-5/16
600T-11/16X5/8	5/8	1-5/16	3-7/16
600T-3/4X1/2	1/2	1-5/16	3-5/16
600T-3/4X5/8	5/8	1-5/16	3-7/16
600T-3/4X3/4	3/4	1-5/16	3-9/16
600T-13/16X5/8	5/8	1-1/2	3-5/8
600T-7/8X5/8	5/8	1-1/2	3-5/8

EDP No./ Size	Shank Diameter	Flute Length	Overall Length
600T-7/8X7/8	7/8	1-1/2	3-3/4
600T-1X5/8	5/8	1-1/2	3-5/8
600T-1X3/4	3/4	1-1/2	3-3/4
600T-1X7/8	7/8	1-1/2	3-3/4
600T-1X1	1	1-5/8	4-1/8
600T-1-1/8X7/8	7/8	1-5/8	3-7/8
600T-1-1/8X1	1	1-5/8	4-1/8
600T-1-1/4X7/8	7/8	1-5/8	3-7/8
600T-1-1/4X1	1	1-5/8	4-1/8
600T-1-1/4X1-1/4	1-1/4	1-5/8	4-1/8
600T-1-3/8X1	1	1-5/8	4-1/8
600T-1-1/2X1	1	1-5/8	4-1/8
600T-1-1/2X1-1/4	1-1/4	1-5/8	4-1/8
600T-1-3/4X1-1/4	1-1/4	1-5/8	4-1/8
600T-2X1-1/4	1-1/4	1-5/8	4-1/8



### **TiN Coated End Mills**List No. XL600

2 Flute / Single End / Center Cutting / M42 Cobalt Right Hand Helix



Description: For milling of tough, high strength alloys, these tools are made from a high cobalt steel to resist the stress and heat generated at the cutting edge.

Application: Plunge cutting, slotting, pocketing and profiling of aluminum, austentic alloys, nickel alloys, stainless steel and titanium alloys.

EDP No./	Shank	Flute	Overall
Size	Diameter	Length	Length
XL600-1/8X3/8	3/8	3/8	2-5/16
XL600-3/16X3/8	3/8	7/16	2-5/16
XL600-1/4X3/8	3/8	1/2	2-5/16
XL600-5/16X3/8	3/8	9/16	2-5/16
XL600-3/8X3/8	3/8	9/16	2-5/16

EDP No./	Shank	Flute	Overall
Size	Diameter	Length	Length
XL600-1/2X1/2	1/2	1	3
XL600-5/8X5/8	5/8	1-5/16	3-7/16
XL600-3/4X3/4	3/4	1-5/16	3-9/16
XL600-1X3/4	3/4	1-1/2	3-3/4
XL600-1-1/4X1	1	1-5/8	4-1/8



### **High Speed End Mills List No. 602**

2 Flute / Double End / Center Cutting / HSS / Right Hand Helix

Description: Economical general purpose milling of keyways, slots and pockets. Center cutting and wide deep flutes.





EDP No./ Size	Shank Diameter	Flute Length	Overall Length
602-1/8X3/8	3/8	3/8	3-1/16
602-5/32X3/8	3/8	7/16	3-1/8
602-3/16X3/8	3/8	7/16	3-1/8
602-7/32X3/8	3/8	1/2	3-1/8
602-1/4X3/8	3/8	1/2	3-1/8
602-9/32X3/8	3/8	9/16	3-1/8
602-5/16X3/8	3/8	9/16	3-1/8
602-11/32X3/8	3/8	9/16	3-1/8
602-3/8X3/8	3/8	9/16	3-1/8
602-13/32X1/2	1/2	13/16	3-3/4

EDP No./ Size	Shank Diameter	Flute Length	Overall Length
602-7/16X1/2	1/2	13/16	3-3/4
602-15/32X1/2	1/2	13/16	3-3/4
602-1/2X1/2	1/2	13/16	3-3/4
602-9/16X5/8	5/8	1-1/8	4-1/2
602-5/8X5/8	5/8	1-1/8	4-1/2
602-11/16X3/4	3/4	1-5/16	5
602-3/4X3/4	3/4	1-5/16	5
602-7/8X7/8	7/8	1-9/16	5-1/2
602-1X1	1	1-5/8	5-7/8



### Cobalt End Mills List No. 602C0

2 Flute / Double End / Center Cutting / M42 Cobalt Right Hand Helix



Description: For milling keyways, slots and pockets in high tensile martensitic stainless steels and tough materials where the high "red hardness" and wear resistance of cobalt steel is needed to provide effective operation and long tool life.

Application: Plunge cutting, slotting, pocketing and profiling of aluminum, austentic alloys, nickel alloys, stainless steel and titanium alloys.

EDP No./ Size	Shank Diameter	Flute Length	Overall Length
602CO-1/8	3/8	3/8	3-1/16
602CO-3/16	3/8	7/16	3-1/8
602CO-1/4	3/8	1/2	3-1/8
602CO-5/16	3/8	9/16	3-1/8
602CO-3/8	3/8	9/16	3-1/8
602C0-7/16	1/2	13/16	3-3/4

EDP No./ Size	Shank Diameter	Flute Length	Overall Length
602CO-1/2	1/2	13/16	3-3/4
602CO-5/8	5/8	1-1/8	4-1/2
602CO-3/4	3/4	1-5/16	5
602CO-7/8	7/8	1-9/16	5-1/2
602CO-1	1	1-5/8	5-7/8



### **High Speed End Mills**List No. 601

Multi Flute / Single End / HSS / Right Hand Helix



Description: Non-Center Cut for general purpose profiling and milling of slots and pockets where "plunge" cutting is not required. Manufactured to a (+) tolerance on diameter, they produce a finer finish on work that has previously been roughed out.

Application: Profile & slotting of copper alloys, cast irons, alloy steels, & tool steel. Good for finishing in all materials.

EDP No./ Size	Shank Diameter	Flute Length	Overall Length	No. of Flutes	EDP No./ Size	Shank Diameter	Flute Length	Overall Length	No. of Flutes
601-1/8X3/8	3/8	3/8	2-1/16	4	601-7/8X5/8	5/8	1-7/8	4	6
601-3/16X3/8	3/8	1/2	2-3/8	4	601-7/8X7/8	7/8	1-7/8	4-1/8	4
601-1/4X3/8	3/8	5/8	2-7/16	4	601-1X5/8	5/8	1-7/8	4	6
601-5/16X3/8	3/8	3/4	2-1/2	4	601-1X3/4	3/4	1-7/8	4-1/8	4
601-3/8X3/8	3/8	3/4	2-1/2	4	601-1X7/8	7/8	1-7/8	4-1/8	4
601-7/16X3/8	3/8	1	2-11/16	4	601-1X1	1	2	4-1/2	4
601-1/2X3/8	3/8	1	2-11/16	4	601-1-1/8X7/8	7/8	2	4-1/4	6
601-1/2X1/2	1/2	1-1/4	3-1/4	4	601-1-1/8X1	1	2	4-1/2	6
601-9/16X1/2	1/2	1-3/8	3-3/8	4	601-1-1/4X7/8	7/8	2	4-1/4	6
601-5/8X1/2	1/2	1-3/8	3-3/8	4	601-1-1/4X1	1	2	4-1/2	6
601-5/8X5/8	5/8	1-5/8	3-3/4	4	601T1-1/4x1-1/4	1-1/4	2	4-1/2	6
601-11/16X1/2	1/2	1-5/8	3-5/8	4	601-1-3/8X1	1	2	4-1/2	6
601-11/16X5/8	5/8	1-5/8	3-3/4	4	601-1-1/2X1	1	2	4-1/2	6
601-3/4X1/2	1/2	1-5/8	3-3/4	4	601-1-1/2X1-1/4	1-1/4	2	4-1/2	6
601-3/4X5/8	5/8	1-5/8	3-3/4	4	601-1-3/4X1-1/4	1-1/4	2	4-1/2	6
601-3/4X3/4	3/4	1-5/8	3-7/8	4	601-2X1-1/4	1-1/4	2	4-1/2	8
601-13/16X5/8	5/8	1-7/8	4	6					



### **TiN Coated End Mills** List No. 601T

Multi Flute / Single End / HSS / Right Hand Helix



Description: For high production profiling and milling of keyways, slots and pockets. Titanium nitride offers extreme hardness and lubricitywhich protects the cutting edge, reducingabrasive wear and friction. TiN coating offers increased surface hardness, increased durability and high lubricity

Application: Profiling and slotting of carbon steel, cast iron, die steels, stainless steel, Iconel, hardened steel and titanium. Good for finishing in many materials.

EDP No./ Size	Shank Diameter	Flute Length	Overall Length	No. of Flutes	EDP No./ Size	Shank Diameter	Flute Length	Overall Length	No. of Flutes
601T-1/8X3/8	3/8	3/8	2-1/16	4	601T-7/8X5/8	5/8	1-7/8	4	6
601T-3/16X3/8	3/8	1/2	2-3/8	4	601T-7/8X7/8	7/8	1-7/8	4-1/8	4
601T-1/4X3/8	3/8	5/8	2-7/16	4	601T-1X5/8	5/8	1-7/8	4	6
601T-5/16X3/8	3/8	3/4	2-1/2	4	601T-1X3/4	3/4	1-7/8	4-1/8	4
601T-3/8X3/8	3/8	3/4	2-1/2	4	601T-1X7/8	7/8	1-7/8	4-1/8	4
601T-7/16X3/8	3/8	1	2-11/16	4	601T-1X1	1	2	4-1/2	4
601T-1/2X3/8	3/8	1	2-11/16	4	601T-1-1/8X7/8	7/8	2	4-1/4	6
601T-1/2X1/2	1/2	1-1/4	3-1/4	4	601T-1-1/8X1	1	2	4-1/2	6
601T-9/16X1/2	1/2	1-3/8	3-3/8	4	601T-1-1/4X7/8	7/8	2	4-1/4	6
601T-5/8X1/2	1/2	1-3/8	3-3/8	4	601T-1-1/4X1	1	2	4-1/2	6
601T-5/8X5/8	5/8	1-5/8	3-3/4	4	601T-1-1/4x1-1/4	1-1/4	2	4-1/2	6
601T-11/16X1/2	1/2	1-5/8	3-5/8	4	601T-1-3/8X1	1	2	4-1/2	6
601T-11/16X5/8	5/8	1-5/8	3-3/4	4	601T-1-1/2X1	1	2	4-1/2	6
601T-3/4X1/2	1/2	1-5/8	3-3/4	4	601T-1-1/2X1-1/4	1-1/4	2	4-1/2	6
601T-3/4X5/8	5/8	1-5/8	3-3/4	4	601T-1-3/4X1-1/4	1-1/4	2	4-1/2	6
601T-3/4X3/4	3/4	1-5/8	3-7/8	4	601T-2X1-1/4	1-1/4	2	4-1/2	8
601T-13/16X5/8	5/8	1-7/8	4	6					



### TiN Coated Cobalt End Mills List No. XL606

Multi Flute / Single End / Center Cutting / M42 Cobalt Right Hand Helix



Description: For milling of tough, high strength alloys. Made from M42 cobalt to resist the stress and heat generated in the milling of high tensile alloys.

Application: Profiling and slotting of carbon steel, cast iron, die steels, stainless steel, lconel, hardened steeland titanium. Good for finishing in many materials.

EDP No./ Size	Shank Diameter	Flute Length	Overall Length	No. of Flutes	EDP No./ Size	Shank Diameter	Flute Length	Overall Length	No. of Flutes
XL606-1/8X3/8	3/8	3/8	2-5/16	4	XL606-5/8X5/8	5/8	1-5/8	3-3/4	4
XL606-3/16X3/8	3/8	1/2	2-3/8	4	XL606-3/4X3/4	3/4	1-5/8	3-7/8	4
XL606-1/4X3/8	3/8	5/8	2-7/16	4	XL606-1X3/4	3/4	1-7/8	4-1/8	4
XL606-5/16X3/8	3/8	3/4	2-1/2	4	XL606-1-1/4X1	1	2	4-1/2	6
XL606-3/8X3/8	3/8	3/4	2-1/2	4	XL606-1-1/2X1-1/4	1-1/4	2	4-1/2	6
XL606-1/2X1/2	1/2	1-1/4	3-1/4	4					



### High Speed End Mills List No. 604

2 Flute / Single End / Ball Nose / Center Cutting / HSS Right Hand Helix



Description: Engineered for milling radius bottom slots and fillets, rounding the bottom of holes and all general purpose radius milling. Designed to plunge cut.

Application: Plunge cutting, slotting, pocketing and profiling of aluminum, austentic alloys, nickel alloys, stainless steel and titanium alloys.

EDP No./ Size	Shank Diameter	Flute Length	Overall Length
604-1/8X3/8	3/8	3/8	2-1/16
604-3/16X3/8	3/8	1/2	2-3/8
604-1/4X3/8	3/8	5/8	2-7/16
604-5/16X3/8	3/8	3/4	2-1/2
604-3/8X3/8	3/8	3/4	2-1/2
604-7/16X1/2	1/2	1	3
604-1/2X1/2	1/2	1	3
604-9/16X1/2	1/2	1-1/8	3-1/8
604-5/8X1/2	1/2	1-1/8	3-1/8

EDP No./ Size	Shank Diameter	Flute Length	Overall Length
604-5/8X5/8	5/8	1-3/8	3-1/2
604-3/4X1/2	1/2	1-5/16	3-5/16
604-3/4X3/4	3/4	1-5/8	3-7/8
604-7/8X7/8	7/8	2	4-1/4
604-1X1	1	2-1/4	4-3/4
604-1-1/8X1	1	2-1/4	4-3/4
604-1-1/4X1-1/4	1-1/4	2-1/2	5
604-1-1/2X1-1/4	1-1/4	2-1/2	5



### **High Speed End Mills List No. 606**

4 Flute / Single End / Center Cutting / HSS / Right Hand Helix



Description: For general purpose milling of slots and pockets where plunge cutting and a fine surface finish is required.

Application: Plunge cutting, profile & slotting of copper alloys, cast irons, alloy steels & tool steel.

EDP No./	Shank	Flute	Overall	No. of	EDI
Size	Diameter	Length	Length	Flutes	Siz
606-1/8X3/8	3/8	3/8	2-5/16	4	606
606-3/16X3/8	3/8	1/2	2-3/8	4	606
606-1/4X3/8	3/8	5/8	2-7/16	4	606
606-5/16X3/8	3/8	3/4	2-1/2	4	606
606-3/8X3/8	3/8	3/4	2-1/2	4	606·
606-1/2X1/2	1/2	1-1/4	3-1/4	4	

EDP No./ Size	Shank Diameter	Flute Length	Overall Length	No. of Flutes
606-5/8X5/8	5/8	1-5/8	3-3/4	4
606-3/4X3/4	3/4	1-5/8	3-7/8	4
606-1X1	1	2	4-1/2	4
606-1-1/4X1-1/4	1-1/4	2	4-1/2	4
606-1-1/2X1-1/4	1-1/4	2	4-1/2	4



### High Speed End Mills List No. 603

4 Flute / Double End / HSS / Right Hand Helix



Description: For economical profiling and milling of slots and pockets where plunge cutting is not required. Multi flute mills produce a finer surface finish on work that has previously been roughed out.

Application: Profiling and slotting of copper alloys, cast irons, alloy steels and tool steel.

EDP No./	Shank	Flute	Overall
Diameter	Diameter	Length	Length
603-1/8X3/8	3/8	3/8	3-1/16
603-5/32X3/8	3/8	7/16	3-1/8
603-3/16X3/8	3/8	1/2	3-1/4
603-7/32X3/8	3/8	9/16	3-1/4
603-1/4X3/8	3/8	5/8	3-3/8
603-9/32X3/8	3/8	11/16	3-3/8
603-5/16X3/8	3/8	3/4	3-1/2
603-11/32X3/8	3/8	3/4	3-1/2
603-3/8X3/8	3/8	3/4	3-1/2
603-13/32X1/2	1/2	1	4-1/8

EDP No./	Shank	Flute	Overall		
Diameter	Diameter	Length	Length		
603-7/16X1/2	1/2	1	4-1/8		
603-15/32X1/2	1/2	1	4-1/8		
603-1/2X1/2	1/2	1	4-1/8		
603-9/16X5/8	5/8	1-3/8	5		
603-5/8X5/8	5/8	1-3/8	5		
603-11/16X3/4	3/4	1-5/8	5-5/8		
603-3/4X3/4	3/4	1-5/8	5-5/8		
603-13/16X7/8	7/8	1-7/8	6-1/8		
603-7/8X7/8	7/8	1-7/8	6-1/8		
603-1X1	1	1-7/8	6-3/8		



### **High Speed End Mills**List No. 607

4 Flute / Double End / Center Cutting / HSS / Right Hand Helix



Description: Designed for the general purpose milling of slots and pockets where plunge cutting and a fine surface finish is required.

Application: Profiling and slotting of copper alloys, cast irons, alloy steels and tool steel.

EDP No./ Diameter	Shank Diameter	Flute Length	Overall Length
607-1/8X3/8	3/8	3/8	3-1/16
607-3/16X3/8	3/8	1/2	3-1/4
607-1/4X3/8	3/8	5/8	3-3/8
607-5/16X3/8	3/8	3/4	3-1/2
607-3/8X3/8	3/8	3/4	3-1/2

EDP No./ Diameter	Shank Diameter	Flute Length	Overall Length
		Lengui	
607-1/2X1/2	1/2	1	4-1/8
607-5/8X5/8	5/8	1-3/8	5
607-3/4X3/4	3/4	1-5/8	5-5/8
607-7/8X7/8	7/8	1-7/8	6-1/8
607-1X1	1	1-7/8	6-3/8

### CHAMPION)

### **Cobalt End Mills**

**List No. 607CO** 

4 Flute / Double End / Center Cutting / M42 Cobalt Right Hand Helix



Description: For milling of keyways, slots and pockets in high tensile martensitic stainless steels and tough materials where the high 'red hardness' and wear resistance of cobalt steel is needed to provide effective operation and long tool life.

Application: Plunge cutting, profiling and slotting of austenitic alloys, high tensile steels, nickel alloys, titanium alloys & stainless steel.

EDP No./ Diameter	Shank Diameter	Flute Length	Overall Length
607CO-1/8X3/8	3/8	3/8	3-1/16
607CO-3/16X3/8	3/8	1/2	3-1/4
607CO-1/4X3/8	3/8	5/8	3-3/8
607CO-5/16X3/8	3/8	3/4	3-1/2
607CO-3/8X3/8	3/8	3/4	3-1/2
607CO-7/16X3/8	1/2	1	4-1/8

EDP No./ Diameter	Shank Diameter	Flute Length	Overall Length
607CO-1/2X1/2	1/2	1	4-1/8
607CO-5/8X5/8	5/8	1-3/8	5
607CO-3/4X3/4	3/4	1-5/8	5-5/8
607CO-7/8X7/8	7/8	1-7/8	6-1/8
607CO-1X1	1	1-7/8	6-3/8



### **Cobalt Roughing End Mills**

**List No. 609** 

Multi Flute / Single End / M42 Cobalt / Right Hand Helix



Description: Radius form cutting edges where each flute cuts shorter and thicker chips that can be carried away from the work easily. Rapid chipremoval allows these mills to make deep cuts and remove large amounts of stock with less horsepower than conventional mills.

Application: Profiling and slotting of steel alloys, stainless steel and non-ferrous materials. Good for finishing in all materials.

EDP No./ Diameter	Shank Diameter	Flute Length	Overall Length	No. of Flutes	EDP No./ Diameter	Shank Diameter	Flute Length	Overall Length	No. of Flutes
609-1/2X3	1/2	1-1/4	3-1/4	4	609-1-1/4X6	1-1/4	4	6-1/2	5
609-5/8X3	5/8	1-5/8	3-3/4	4	609-1-1/2X4	1-1/4	2	4-1/2	6
609-3/4X3	3/4	1-5/8	3-7/8	4	609-1-1/2X6	1-1/4	4	6-1/2	6
609-3/4X5	3/4	3	5-1/4	4	609-2X7	2	4	7-3/4	8
609-1X4	1	2	4-1/2	5	609-2X9	2	6	9-3/4	8
609-1X6	1	4	6-1/2	5	609-2X11	2	8	11-3/4	8
609-1-1/474	1-1/4	2	4-1/2	5					



### **Solid Carbide End Mills**List No. 166

4 Flute / Single End / Center Cutting / Right Hand Helix



Description: A general purpose end mill commonly used on more difficult to machine materials than the 2 flute design. Rigid construction results in minimal deflection. The 4 flute design provides good wear resistance for excellent size control.

EDP No./ Diameter	Shank Diameter	Flute Length	Overall Length	No. of Flutes	EDP No./ Diameter	Shank Diameter	Flute Length	Overall Length	No. of Flutes
166-1/16	1/8	3/16	1-1/2	4	166-3/8	3/8	7/8	2-1/2	4
166-3/32	1/8	3/8	1-1/2	4	166-7/16	7/16	1	2-3/4	4
166-1/8	1/8	1/2	1-1/2	4	166-1/2	1/2	1	3	4
166-5/32	3/16	9/16	2	4	166-9/16	9/16	1-1/4	3-1/2	4
166-3/16	3/16	5/8	2	4	166-5/8	5/8	1-1/4	3-1/2	4
166-1/4	1/4	3/4	2-1/2	4	166-3/4	3/4	1-1/2	4	4
166-9/32	5/16	3/4	2-1/2	4	166-7/8	7/8	1-1/2	4	4
166-5/16	5/16	13/16	2-1/2	4	166-1	1	1-1/2	4	4



### **Solid Carbide End Mills** List No. 167

4 Flute / Double End / Center Cutting / Right Hand Helix



Description: A general purpose end mill commonly used on more difficult to machine materials than the 2 flute design. Rigid contruction results in minimal deflection. The 4 flute design provides good wear resistance for excellent size control.

EDP No./ Diameter	Shank Diameter	Flute Length	Overall Length	No. of Flutes	EDP No./ Diameter	Shank Diameter	Flute Length	Overall Length	No. of Flutes
167-1/8	1/8	1/4	1-1/2	4	167-9/32	5/16	1/2	2-1/2	4
167-5/32	3/16	5/16	2	4	167-5/16	5/16	1/2	2-1/2	4
167-3/16	3/16	3/8	2	4	167-3/8	3/8	9/16	2-1/2	4
167-7/32	1/4	1/2	2-1/2	4	167-7/16	7/16	9/16	2-3/4	4
167-1/4	1/4	1/2	2-1/2	4	167-1/2	1/2	5/8	3	4





## **SmartBrute**Auto-Feed Magnetic Drill Press

**SB35** 

#### **Applications**

Innovative, automatic drilling, engineered for heavy duty use. Features auto power feed, cycle stop sensor and the option to switch between auto-feed and manual. Cuts holes up to 1-3/8" diameter with annular cutters or up to 1/2" diameter with twist drills using drill/chuck adaptor.

Ideal for steel fabrication and erection industry, truck/trailer frame fabrication, plant maintenance, refineries, power generation, mining, construction, bridge work and ship building.





### **Features**

- Weighs: 36 lbs
- Magnetic strength 3,370 lbs
- Cutter capacity:
- Auto-feed 1-3/16 diameter cutter x 1-3/4 depth of cut
- Manual feed 1-3/8 diameter cutter x 2" depth of cut
- External fluid reservoir
- Twist drill capacity 1/2"
- Single speed motor: 550 RPM

### **Advantages**

- Smart: Auto Power feed technology for consistent drilling and perfect holes every time
- Fast: Auto-feed optimizes feed rate for longer tool life and increased productivity
- Safe: Cycle stop sensor automatically shuts off SB35 when hole is completed
- Flexible: Can be run in auto-feed mode or manual

### Included

- Carrying case
- Safety chain
- 8mm wrench
- 2.5mm and 4mm hex keys
- Safety guard
- Coolant tank
- 3/4" arbor

### **Arbors & Chucks**

#### **INCLUDED**

 SB35-1 Complete set screw arbor

#### **OPTIONS AVAILABLE**

• QXSB35 Drill Chuck/Adaptor



#### **Applications**

A lightweight drill for drilling holes up to 1-3/8" diameter. Ideal for steel fabrication and erection industry, truck/trailer frame fabrication, plant maintenance, refineries, power generation, mining, construction, bridge work and ship building.



#### **Features**

- Weighs 23 lbs
- Magnetic Strength 2,200 lbs
- Cutter capacity: 1-3/8"diameter x 2" depth
- Utilizes S&D drills up to 3/4"
- Vertical travel 3-1/8"
- Standard external fluid reservoir
- Quick change cutter arbor
- 1 Speed Motor: 600 RPM

### **Advantages**

- Easy to maneuver
- Less fill ups
- Annular cutters changed quickly with no tools
- Ideal for use with carbide tipped annular cutters

### Included

- Carrying case
- Hex keys
   Sefety ob
- Safety chain
- External coolant bottle
- Safety guard
- Quick release arbor enables cutter change in seconds

### **Arbors & Chucks**

#### **INCLUDED**

• AC3502LQ quick-release 3/4" Arbor

#### **OPTIONS AVAILABLE**

• QX1220 Drill Chuck/Adaptor



## MightiBrute Magnetic Drill Press

#### **Applications**

A lightweight magnetic drill press for steel fabrication, welding, steel erection, construction, mining, bridge industries. Cut holes up to 2-1/8" diameter with annularcutters or up to 1" diameter with twist drills.



### **Features**

- Weighs only 33 lbs.
- Magnetic Strength 3,370 lbs.
- Cutter capacity: 2-1/8" diameter x 2" depth
   Quick change 3/4" cutter arbor
- Vertical travel 8"
- 1100W 2 Speed Motor: 450/300 RPM
- External cooling system

### **Advantages**

- Lightweight and powerful.
- Cutter changes made in
- Can be used with twist drills up to 1" as well as high speed or carbide tipped annular cutters.

### Included

- Carrying case
- Safety guard
- Removable handle
- Safety chain

### **Arbors & Chucks**

#### **INCLUDED**

- Built-in arbor
- QX1234 drill chuck adapter

#### **OPTIONS AVAILABLE**

• AC50-ADAPTER-NHO cutter arbor for Nitto Kohki and **Hougen cutters** 





# LittleBrute Magnetic Drill Press

#### **Applications**

A low-profile magnetic drill ideal for tight spaces such as wheel arches and truck and trailer frame

Additional industries include utilities, steel fabrication, bridge work and ship building.



#### **Features**

- Height: 8-1/4"Weighs only 23 lbs
- Magnetic Strength 3,300 lbs
   Cutter capacity 1-3/8" diameter x
  1-3/16" depth
   LED light for improved visibility
- . No-volt release switch for motor
- Gearbox housing doubles as a guard
  Removable handle for use on both
- sides • 1 Speed Motor: 650 RPM

### **Advantages**

- Ideal for use in difficult to access
- Ideal for truck and wheel arches, girders and machine assembly
- Light and easy to maneuver

### Included

- Carrying case
- Cutting fluid
- M8 wrench
- M2.5 hex key
- M4 hex key Safety guard
- Removable handle
- Safety Chain

### **Arbors & Chucks**

INCLUDED


• Built in arbor



# MiniBrute Magnetic Drill Press

#### **Applications**

A lightweight drill for drilling holes up to 1-3/8" diameter. Ideal for steel fabrication and erection industry, truck / trailer frame fabrication, plant maintenance, refineries, power generation, mining, construction, bridge work and ship building.





### **Features**

- Weighs only 28 lbs
- Magnetic strength 2,200 lbs
- Cutter capacity:
- 1-3/8"Diameter x 1-3/16"Depth

3-3/8"

- Built-in fluid reservoir
- Reversible feed handle
- 6" vertical travel
- 1 Speed motor 550 RPM
- 2" Depth of cut when used with RB335 arbor

### **Advantages**

- Lighter weight makes handling
- and transport easier and safer
- Delivers the coolant to work place and cutter
- Left hand use and operating in restrictive areas
- Utilizes S&D drills up to 3/4"

### Included

- Carrying caseSafety strap
- D-handle
- Safety guard
- Chuck key
- Hex keys and spanner wrenches
- Arbors (see arbor section)

### **Arbors & Chucks**

#### **INCLUDED**

- RB334 3/4" arbor
- RB3212 1/2" drill chuck (and safety screw) **OPTIONS AVAILABLE**
- RB335 3/4" arbor for drilling 2" depth



## MiniBrute Magnetic Drill Press

**Applications** 

Applications
Lightweight magnetic drill press
for steel fabrication, welding, steel
erection, construction, mining,
bridge industries. Cut holes up to
1-3/8" diameter with annular cutters
or up to ¾" diameter with twist
drills. Variable speed and reverse
features make the RB32-VSR ideal
for tapping holes, when used with
the RB32-Tapper attachment. The
RB32-VSR is designed for tapping up
to ½" diameter(i.e. ½-13, ½-20).



### **Features**

- Weighs only 28 lbs
   Magnetic strength 2,200 lbs
   Cutter capacity:
   1-3/8"Diameter x 1-3/16"Depth
   Built-in fluid reservoir
   Reversible feed handle
   6" vertical travel
   Variable Speed 0-550 RPM
   New control panel provides easy operation of motor direction, speed and magnet on/off.
   2" Depth of cut when used with RB335 arbor
- RB335 arbor
  Designed for tapping up to ½" diameter(i.e. ½-13, ½-20).

### **Advantages**

- Lighter weight makes handling and transport easier and safer
- Delivers the coolant to work place and cutter
- Left hand use and operating in restrictive areas
- Utilizes S&D drills up to 3/4"

### Included

- Carrying case
- Safety strap
- D-handle
- Safety guard Chuck key
- · Hex keys and spanner wrenches
- Arbors (see Arbor section)

#### **Arbors & Chucks**

#### INCLUDED

- RB334 3/4" arbor
- RB3212 1/2" drill chuck (and safety screw) **OPTIONS AVAILABLE**
- RB335 3/4" arbor for drilling 2" depth
- RB32-Tapper
- RB925 to RB944 tapping collets



# MegaBrute Magnetic Drill Press

#### **Applications**

Heavy-duty magnetic drill press for steel fabrication, welding, steel erection, construction, mining, bridge

Cut holes up to 4" diameter with annular cutters or up to 1-1/4" diameter with twist drills. Utilizes a #3 Morse taper spindle which enables use with taper shank drills and bridge reamers. A variety of annular cutter arbors and drill chucks are available for use with twist drills.



## **Features**

- Weighs 55 lbs
- Magnetic strength 4,400 lbs
- Cutter capacity: 4"Diameter x 3"Depth

  • Built-in fluid reservoir
- Reversible feed handle
- 11-1/2" Vertical travel
- #3 Morse Taper Spindle4 Speed Motor: 110/175/245/385

## **Advantages**

- Excellent machine for all fabrication shops
- . Enables greatest selection of cutters available
- · Reversible feed handles for use in restrictive areas
- Allows the use of twist drills up to 1-1/4"

## Included

- Carrying case
- Safety strap
- RB634 3/4" arbor
- D-handle
- · Safety guard
- Drift key
- Hex keys and spanner wrenches

## **Arbors & Chucks**

#### INCLUDED

• RB634 3/4" arbor

#### **OPTIONS AVAILABLE**

- RB635 1-1/4" arbor • RB633 3/4" arbor
- RB632 1-1/4" arbor
- RB6512 1/2" drill chuck
- RB6534 3/4" drill chuck



## **Pipe Saddle**



EDP No.	Wright	Size	Ratchet Strap	Inner Settings	Outer Settings
RB-SADDLE	6 lbs	8-1/2 x 5 x -1/2"	1" x 72"	2" - 4-1/2"	4-1/2" - 8"

Champion's RotoBrute pipe saddle enables Rotobrute magnetic drill presses to be used on convex surfaces, steel pipe and tubing. Providing non-slip positioning and centered hole location. Easily assembled by sliding the machine onto the saddle and tightening with adjustable ratchet straps.

**Industry Applications** 

- Maintenance Facilities
- Railroad Industry
- Refineries
- Steel Fabrication
- Pipeline and Oil Fields
- Power Utilities



EDP No. Description

RMX7 RotoMag Magnetic Wand





## **Mag Drill Press Arbors and Drill Chucks**

## **AC35 - Arbors and Drill Chuck Attachments**

## AC3502LQ Arbor

Standard "quickchange" arbor for AC35.

3/4" arbor hole diameter.

For use with 1" and 2" depth of cut -XL100, XL200, CT150STK and CT200STK cutters.

## AC3502-M Arbor



**Optional traditional** set screw arbor for

3/4" arbor hole diameter.

For use with 1" and 2" depth of cut -XL100, XL200, CT150STK and CT200STK cutters.

## **AC50 - Drill Chuck & Adaptor**





1/2" drill chuck and adaptor for AC50 magnetic drill press.

3/4" weldon shank threaded to 1/2" drill

#### AC50-ADAPTOR-NHO



Optional arbor specially designed to adapt Hougen® and Nitto Kohki® brand cutters for use on the AC50.



**QX1220** Combination **Drill Chuck/Adaptor** 

## **RB32 - Arbors and Drill Chuck Attachments**



#### **RB334 Arbor**

Standard arbor for RB32.

1/2-20 threaded hole threads on to RB32, 3/4" arbor hole diameter.

For use with XL100, CT150, CT150STK annular cutters.

Maximum depth of cut is 1-3/16".

### **RB3212 Drill Chuck**



1/2" drill chuck for RB32. 1/2"-20 internal thread drill chuck.

#### **RB335 Arbor**



Optional arbor for RB32.

1/2-20 threaded hole threads on to RB32, 3/4" arbor hole diameter.

For use with 1" and 2" depth of cut -XL100, XL200, CT150, CT200, CT150STK, CT200STK annular cutters.





## Mag Drill Press Arbors, Drill Chucks and **Tapping Attachments**

## **RB32-VSR - Arbors and Drill Chucks and Tapping Attachment**













Example Tapping

Collet Adapto

## **RB32-Tapper**

Optional tapping attachment for RB32-VSR.

Threads to RB32-VSR with 1/2-20 thread.

Used with #2 collet adaptors.

> RB-925 to RB-941 collet adaptors are used with **RB32-Tapper for holding** taps from 0 through to 3/4" diameter.

## **RB32-VSR Quick Change Tapping Collets**

EDP No.	Tap Sizes	EDP No.	Tap Sizes	EDP No.	Tap Sizes	EDP No.	Tap Sizes
RB-925	0-6	RB-929	#14 & 1/4"	RB-933	3/8" NPT	RB-937	3/4"
RB-926	#8	RB-930	5/16"	RB-934	1/2" NPT	RB-940	1/8" Small Shank NPT
RB-927	#10	RB-931	3/8"	RB-935	5/8"	RB-941	1/8" Large Shank NP1
RB-928	#12	RB-932	1/4" NPT	RB-936	11/16"		_





## **RB65E - Arbors and Drill Chuck Attachments**





#### **RB634 Arbor**

Included with RB65E.

#3 Morse taper shank, 3/4" hole diameter.

For use with all 3/4" shank annular cutters up to 2-1/4" diameter.

## **RB635 Arbor**

Optional arbor for RB65E.

#3 Morse taper shank, 1-1/4" hole diameter.

For use with XL100, XL200, XL300, CT150, CT200, CT300, CT400, CT150STK, CT200STK from 2-5/16" to 4" diameter which have a 1-1/4" shank.

#### RB633 Arbor

Optional arbor for RB65E.

#3 Morse taper shank, 3/4" hole diameter.

For use with XL300, CT300, CT400, CT150STK and CT200STK up to 2-1/4" diameter which have a 3/4" shank. For use with cutters up to 4" depth of cut..



Optional arbor for RB65E

#3 Morse taper shank, 1-1/4" hole diameter.

For use with XL100, XL200, XL300, CT150, CT200, CT300, CT400, CT150STK and CT200STK from 2-5/16" diameter and larger, which have a 1-1/4" shank. For use with cutters up to 4" depth of cut.

#### **RB6512 Drill Chuck**

Optional 1/2" drill chuck for RB65E.

#3 Morse taper shank arbor to Jacobs taper mounted drill chuck.



## **RB6534 Drill Chuck**

Optional 3/4" drill chuck for RB65E.

#3 Morse taper shank arbor to Jacobs taper mounted drill chuck.







## Carbide Tipped Annular Cutters List No. CT150 / CT200 / CT300 / CT400



Description: Maximize cutting performance of any portable magnetic drill press. Their superior "Triple Edge" cutting action outperforms ordinary high speed steel annular cutters and twist drills 6:1.

Application: Cut holes in cast iron, steel and ultra hard or exotic alloys with the added ability to produce overlapping and interrupted holes easily.

#### Time Saving Features

- Ultra hard carbide teeth permit faster cutting even in tough materials and shapes
- Cut clean, bur free holes
- Precision pilot pins eject the center as a plug of steel
- Features Weldon style flats for fast loading and better rigidity



#### **Triple Edge Cutting Features**

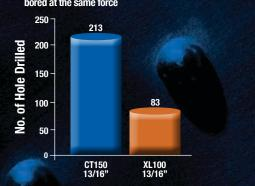
The CT series features two sets of three cutting tips each with different geometries, balancing the cutting forces. This enables higher feed rates and smoother drilling, with better control in structural steel and steel plate.



CT150 vc Standard HSS Annular Cutter Comparison

256%

Material used - Construction Steel (25mm)
AC35 Magnetic drill press used - 920 watts @ 600 RPM
Comparisons stopped when no more holes could be
bored at the same force



	List CT150	List CT200	List CT300	List CT400
Diameter	1-3/8"Depth	2"Depth	3"Depth	4"Depth
	of Cut	of Cut	of Cut	of Cut
1/2	CT150-1/2	CT200-1/2		
9/16	CT150-9/16	CT200-9/16		
5/8	CT150-5/8	CT200-5/8		
11/16	CT150-11/16	CT200-11/16		
3/4	CT150-3/4	CT200-3/4	CT300-3/4	CT400-3/4
13/16	CT150-13/16	CT200-13/16	CT300-13/16	CT400-13/16
7/8	CT150-7/8	CT200-7/8	CT300-7/8	CT400-7/8
15/16	CT150-15/16	CT200-15/16	CT300-15/16	CT400-15/16
1	CT150-1	CT200-1	CT300-1	CT400-1
1-1/16	CT150-1-1/16	CT200-1-1/16	CT300-1-1/16	CT400-1-1/16
1-1/8	CT150-1-1/8	CT200-1-1/8	CT300-1-1/8	CT400-1-1/8
1-3/16	CT150-1-3/16	CT200-1-3/16	CT300-1-3/16	CT400-1-3/16
1-1/4	CT150-1-1/4	CT200-1-1/4	CT300-1-1/4	CT400-1-1/4
1-5/16	CT150-1-5/16	CT200-1-5/16	CT300-1-5/16	CT400-1-5/16
1-3/8	CT150-1-3/8	CT200-1-3/8	CT300-1-3/8	CT400-1-3/8
1-7/16	CT150-1-7/16	CT200-1-7/16		
1-1/2	CT150-1-1/2	CT200-1-1/2	CT300-1-1/2	CT400-1-1/2
1-9/16	CT150-1-9/16	CT200-1-9/16		
1-5/8		CT200-1-5/8	CT300-1-5/8	CT400-1-5/8
1-11/16		CT200-1-11/16		
1-3/4		CT200-1-3/4	CT300-1-3/4	CT400-1-3/4
1-13/16		CT200-1-13/16		
1-7/8		CT200-1-7/8		
1-15/16		CT200-1-15/16		
2		CT200-2	CT300-2	CT400-2
2-1/8		CT200-2-1/8	CT300-2-1/8	
2-1/4		CT200-2-1/4	CT300-2-1/4	
2-3/8		CT200-2-3/8*	CT300-2-3/8**	
2-1/2		CT200-2-1/2*	CT300-2-1/2**	
2-5/8		CT200-2-5/8*	CT300-2-5/8**	
2-3/4		CT200-2-3/4*	CT300-2-3/4**	
2-7/8			CT300-2-7/8**	
3		CT200-3*	CT300-3**	
3-1/8		0.200	CT300-3-1/8**	
3-1/4		CT200-3-1/4*	CT300-3-1/4**	
3-3/8			CT300-3-3/8**	
3-1/2		CT200-3-1/2*	CT300-3-1/2**	
3-5/8		3.200 0 1/2	CT300-3-5/8**	
3-3/4			CT300-3-3/4**	
3-7/8			CT300-3-7/8**	
		CT200-4*		
4		CT200-4*	CT300-4**	

Annular cutters up to 2-1/4" diameter have a 3/4" shank. Cutters 2-5/16" and larger have a 1-1/4" shank.

- \* CT200-PIN-1-1/4" for CT200 > 2-1/4" diameter
- \*\* CT300-PIN-1-1/4" for CT300 > 2-1/4" diameter









## **High Speed Annular Cutters** List No. XL100 / XL200 / XL300



Description: High speed steel annular cutters (M2) which feature Champion's exclusive PLUS20 surface treatment, providing cleaner cuts, positive slug ejection and longer tool life.

Application: Used in conjunction with Champion magnetic drill presses

## PLUS20

The PLUS20 coating on XLSERIES Champion Cutters gives 20% more tool life and 20% higher performance than standard high speed annular cutters.









	List XL100	List XL200	List XL300
Diameter	1" Depth	2" Depth	3" Depth
	of Cut	of Cut	of Cut
7/16	XL100-7/16	XL200-7/16	
1/2	XL100-1/2	XL200-1/2	
17/32	XL100-17/32	XL200-17/32	
9/16	XL100-9/16	XL200-9/16	
5/8	XL100-5/8	XL200-5/8	
21/32	XL100-21/32 XL100-11/16	XL200-11/16	
11/16 23/32	XL100-11/16 XL100-23/32	AL200-11/10	
3/4	XL100-23/32 XL100-3/4	XL200-3/4	XL300-3/4
25/32	XL100-0/4 XL100-25/32	ALLOO 0/4	AE000 0/4
13/16	XL100-13/16	XL200-13/16	XL300-13/16
7/8	XL100-7/8	XL200-7/8	XL300-7/8
15/16	XL100-15/16	XL200-15/16	XL300-15/16
1	XL100-1	XL200-1	XL300-1
1-1/16	XL100-1-1/16	XL200-1-1/16	XL300-1-1/16
1-1/8	XL100-1-1/8	XL200-1-1/8	XL300-1-1/8
1-3/16	XL100-1-3/16	XL200-1-3/16	XL300-1-3/16
1-1/4	XL100-1-1/4	XL200-1-1/4	XL300-1-1/4
1-5/16	XL100-1-5/16	XL200-1-5/16	XL300-1-5/16
1-3/8	XL100-1-3/8	XL200-1-3/8	XL300-1-3/8
1-7/16	XL100-1-7/16	XL200-1-7/16	XL300-1-7/16
1-1/2	XL100-1-1/2	XL200-1-1/2	XL300-1-1/2 XL300-1-9/16
1-9/16 1-5/8	XL100-1-9/16 XL100-1-5/8	XL200-1-9/16 XL200-1-5/8	XL300-1-9/16 XL300-1-5/8
1-11/16	XL100-1-5/6 XL100-1-11/16	XL200-1-3/6 XL200-1-11/16	XL300-1-3/6 XL300-1-11/16
1-3/4	XL100-1-11/10 XL100-1-3/4	XL200-1-11/10	XL300-1-11/10
1-13/16	XL100-1-3/4 XL100-1-13/16	XL200-1-3/4 XL200-1-13/16	XL300-1-3/4 XL300-1-13/16
1-7/8	XL100-1-7/8	XL200-1-7/8	XL300-1-7/8
1-15/16	XL100-1-15/16	XL200-1-15/16	XL300-1-15/16
2	XL100-2	XL200-2	XL300-2
2-1/16	XL100-2-1/16	XL200-2-1/16	XL300-2-1/16
2-1/8	XL100-2-1/8	XL200-2-1/8	XL300-2-1/8
2-3/16	XL100-2-3/16	XL200-2-3/16	XL300-2-3/16
2-1/4	XL100-2-1/4	XL200-2-1/4	XL300-2-1/4
2-5/16	XL100-2-5/16	XL200-2-5/16	XL300-2-5/16
2-3/8	XL100-2-3/8	XL200-2-3/8	XL300-2-3/8
2-7/16	XL100-2-7/16	XL200-2-7/16	XL300-2-7/16
2-1/2	XL100-2-1/2	XL200-2-1/2	XL300-2-1/2
2-9/16	XL100-2-9/16	XL200-2-9/16	XL300-2-9/16
2-5/8	XL100-2-5/8	XL200-2-5/8	XL300-2-5/8
2-11/16 2-3/4	XL100-2-11/16 XL100-2-3/4	XL200-2-11/16 XL200-2-3/4	XL300-2-11/16 XL300-2-3/4
2-3/4 2-13/16	XL100-2-3/4 XL100-2-13/16	XL200-2-3/4 XL200-2-13/16	XL300-2-3/4 XL300-2-13/16
2-13/10 2-7/8	XL100-2-13/10 XL100-2-7/8	XL200-2-13/10 XL200-2-7/8	XL300-2-7/8
2-1/0	XL100-2-7/0 XL100-2-15/16	XL200-2-1/0 XL200-2-15/16	XL300-2-1/6
3	XL100-3	XL200-3	XL300-3
3-1/16	XL100-3-1/16	XL200-3-1/16	XL300-3-1/16
3-1/8	XL100-3-1/8	XL200-3-1/8	XL300-3-1/8
3-3/16	XL100-3-3/16	XL200-3-3/16	XL300-3-3/16
3-1/4	XL100-3-1/4	XL200-3-1/4	XL300-3-1/4
3-5/16	XL100-3-5/16	XL200-3-5/16	XL300-3-5/16
3-3/8	XL100-3-3/8	XL200-3-3/8	XL300-3-3/8
3-7/16	XL100-3-7/16	XL200-3-7/16	XL300-3-7/16
3-1/2	XL100-3-1/2	XL200-3-1/2	XL300-3-1/2
3-9/16	XL100-3-9/16	XL200-3-9/16	XL300-3-9/16
3-5/8	XL100-3-5/8	XL200-3-5/8	XL300-3-5/8
3-11/16	XL100-3-11/16	XL200-3-11/16	XL300-3-11/16
3-3/4	XL100-3/4	XL200-3/4	XL300-3/4
3-13/16	XL100-3-13/16	XL200-3-13/16	XL300-3-13/16
3-7/8	XL100-7/8 YL100-3-15/16	XL200-7/8 YL200-3-15/16	XL300-7/8 YL300-3-15/16
3-15/16 4	XL100-3-15/16 XL100-4	XL200-3-15/16 XL200-4	XL300-3-15/16 XL300-4
•	AL IUU-7	ALLUU-4	ALUUU-4



## Carbide Tipped Stack Cut Annular Cutters List No. CT150STK

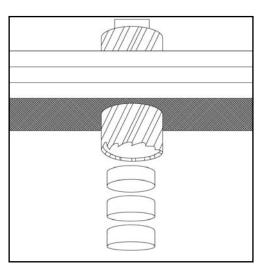


Description: Carbide tipped "stack cut" annular cutters feature a special tooth grind which enables drilling multiple plates at one time.

Application: Can be used with all magnetic drills in steel fabrication, truck and trailer frame drilling.

CT150STK Description: Engineeered for drilling multiple plates at one time up to 1-3/8" depth. Stack plate (or laminate) drilling is often used when drilling multiple truck frame (truck frame extensions). CT150STK together with the RotoBrute RB30 are extremely effective to maximize cutting performance.

Diameter	CT150STK 1-3/8" Depth of Cut
5/8	CT150STK-5/8
11/16	CT150STK-11/16
3/4	CT150STK-3/4
13/16	CT150STK-13/16
7/8	CT150STK-7/8
15/16	CT150STK-15/16
1	CT150STK-1







## Carbide Tipped Stack Cut Annular Cutters List No. CT200STK



Description: Stack cutting annular cutters available for drilling multiple layers without stopping to remove center plugs.

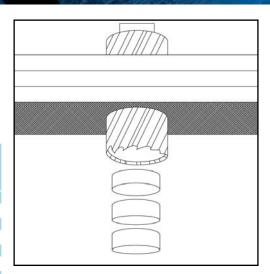
Stack cut tooth geometry cutters will smoothly penetrate multiple layers where non-modified cutters cannot.

Application: For use with the RB32. RB32-VSR, RB45, RB65E AC35 and AC50 magnetic drill presses.

CT200STK Description: CT200STK cut up to 2" depth. Extremely effective with both RotoBrute AC35 an AC50 magnetic drill presses.

Manufactured with special inner diameter grind (ID) they cut cylindrical steel slugs without leaving the traditional "top hat brim". This enables multiple slugs to build up inside the cutter, which are cleanly ejected when the final plate is drilled.

Diameter	CT200STK 2" Depth of Cut
13/16	CT200STK-13/16
7/8	CT200STK-7/8
15/16	CT200STK-15/16
1	CT200STK-1
1-1/16	CT200STK-1-1/16
1-1/8	CT200STK-1-1/8
1-3/16	CT200STK-1-3/16
1-1/4	CT200STK-1-1/4





## Pilot Pins for High Speed Steel & Carbide Tipped Annular Cutters

Description: Rotobrute pins slide through the center of the annular cutter to:

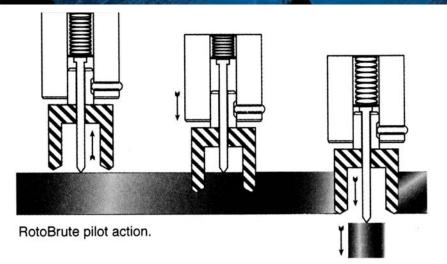
- Help the operator set the precise location to drill
- Guide a steady flow of cutting fluid to the cutting edges
- Eject the slug when the cutter has completed the hole

## **HSS Annular Cutter Pilot Pins**

EDP No.	Description
XL100P	1/4 diameter pilot pins for XL100 cutters
XL100P-7/16	Pilot pins for XL100-7/16 cutters
XL200P	1/4 diameter pilot pins for XL200 cutters
XL200P-7/16	Pilot pins for XL200-7/16 cutters
XL300P	1/4 diameter pilot pins for XL300 cutters

#### **Carbide Tipped Annular Cutter Pilot Pins**

EDP No.	Description		
CT150P	5/16 diameter pilot pins for CT150 cutters		
CT150-PIN	Pilot pins for CT150 1/2, 9/16 and 5/8 cutters		
CT200P	5/16 diameter pilot pins for CT200 cutters		
CT200-PIN	Pilot pins for CT200 1/2",9/16 and 5/8 cutters		
CT200-PIN-1-1/4	Pilot pins for CT200 > 2-1/4" diameter		
CT300P	5/16 diameter pilot pins for CT300 cutters		
CT300-PIN-1-1/4	Pilot pins for CT300 > 2-1/4" diameter		
CT400P	5/16 diameter pilot pins for CT400 cutters		





## **Rotary Masonry Drills**

List No. CM6

Fast Spiral / Regular Length / Carbide Tipped



Description: Use in standard rotary power tools. Performs well in masonry materials that produce a fine powder when drilled.

Application: Light to medium hard building materials, including brick and cinder block.

EDP No./ Diameter	Shank Diameter	Overall Length
CM6-3/16	5/32	3
CM6-7/32	5/32	4
CM6-1/4	1/4	4
CM6-9/32	1/4	4

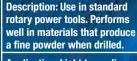
EDP No./ Diameter	Shank Diameter	Overall Length
CM6-5/16	1/4	4
CM6-3/8	1/4	4
CM6-7/16	1/4	4

## (PROLINE)

## **Rotary Masonry Drills**

List No. CM66

6" Length / Fast Spiral / Carbide Tipped



Application: Light to medium hard building materials, including brick and cinder block.

EDP No./ Diameter	Shank Diameter	Overall Length	EDP No./ Diameter	Shank Diameter	Overall Length
CM66-1/4	1/4	6	CM66-9/16	3/8	6
CM66-9/32	1/4	6	CM66-5/8	1/2	6
CM66-5/16	1/4	6	CM66-11/16	1/2	6
CM66-3/8	1/4	6	CM66-3/4	1/2	6
CM66-7/16	1/4	6	CM66-13/16	1/2	6
CM66-1/2X1/4	1/4	6	CM66-7/8	1/2	6
CM66-1/2X3/8	3/8	6	CM66-1	1/2	6



## Masonry Drills List No. CSC4

**Deep Flute / Short Length / Carbide Tipped** 



Description: Masonry drills for rotary and percussion drilling of concrete, brick, terra cotta, sandstone, cinder block, ceramic tile and slate.

Application: Light to medium hard building materials.

EDP No./ Diameter	Shank Diameter	Overall Length
CSC4-1/8	1/8	2-1/2
CSC4-3/16	3/16	3-3/8
CSC4-7/32	7/32	4
CSC4-1/4	1/4	4

EDP No./ Diameter	Shank Diameter	Overall Length
CSC4-5/16	1/4	4
CSC4-3/8	1/4	4
CSC4-7/16	1/4	4
CSC4-1/2X1/4	1/4	4



## **Masonry Drills** List No. CSC6

6" Length / Carbide Tipped / Deep Flute

Description: Masonry drills for rotary and percussion drilling of concrete, brick, terra cotta, sandstone, cinderblock, ceramic tile and slate.

Application: Light to medium hard building materials.

EDP No./ Diameter	Shank Diameter	Overall Length	EDP No./ Diameter	Shank Diameter	Overall Length
CSC6-1/4	1/4	6	CSC6-1/2X1/4	1/4	6
CSC6-5/16	1/4	6	CSC6-1/2X3/8	3/8	6
CSC6-3/8	1/4	6	CSC6-5/8	1/4	6
CSC6-7/16	1/4	6	CSC6-3/4	1/4	6



Description: Use in standard power tools. Deep flute design is most effective in materials that produce a coarse powder or gravel when drilled.

Application: Light to medium hard building materials.

EDP No./ Diameter	Shank Diameter	Overall Length
CM8-1/8	1/8	2-1/2
CM8-9/64	9/64	2-1/2
CM8-5/32	5/32	2-3/4
CM8-11/64	11/64	2-3/4
CM8-3/16	3/16	3
CM8-7/32	7/32	4

EDP No./ Diameter	Shank Diameter	Overall Length
CM8-1/4	1/4	4
CM8-9/32	1/4	4
CM8-5/16	1/4	4
CM8-3/8	1/4	4
CM8-7/16	1/4	4

## PROLINE

## Rotary Masonry Drills List No. CM86

Deep Flute / 6" Length / Carbide Tipped



Description: Use in standard power tools. The deep flute design is most effective in materials that produce a coarse powder or gravel when drilled.

Application: Light to medium hard building materials.

EDP No./ Diameter	Shank Diameter	Overall Length
CM86-3/16	3/16	6
CM86-1/4	1/4	6
CM86-9/32	1/4	6
CM86-5/16	1/4	6
CM86-3/8	1/4	6
CM86-7/16	1/4	6
CM86-1/2X1/4	1/4	6
CM86-1/2X3/8	3/8	6

EDP No./ Diameter	Shank Diameter	Overall Length
CM86-9/16	3/8	6
CM86-5/8	1/2	6
CM86-11/16	1/2	6
CM86-3/4	1/2	6
CM86-13/16	1/2	6
CM86-7/8	1/2	6
CM86-1	1/2	6



EDP No./ Diameter	Shank Diameter	Overall Length	EDP No./ Diameter	Shank Diameter	Overall Length
CM86-1-1/8	1/2	6	CM86-1-5/16	1/2	6
CM86-1-3/16	1/2	6	CM86-1-3/8	1/2	6
CM86-1-1/4	1/2	6	CM86-1-1/2	1/2	6



**PROLINE** 12" Rotary Masonry Drills

List No. CM12

Deep Flute / 12" Length / Carbide Tipped

**Description: Extra length carbide** tipped rotary masonry drills are for use in standard three jaw chuck power tools.

**Application: Light to medium hard** building materials.

EDP No./ Diameter	Shank Diameter	Overall Length	EDP No./ Diameter	Shank Diameter	Overall Length
CM12-3/16	3/16	12	CM12-3/4	1/2	12
CM12-1/4	1/4	12	CM12-7/8	1/2	12
CM12-5/16	5/16	12	CM12-1	1/2	12
CM12-3/8	5/16	12	CM12-1-1/8	1/2	12
CM12-7/16	7/16	12	CM12-1-3/16	1/2	12
CM12-1/2	3/8	12	CM12-1-1/4	1/2	12
CM12-9/16	3/8	12	CM12-1-3/8	1/2	12
CM12-5/8	1/2	12	CM12-1-1/2	1/2	12



**List No. CM18** 

Deep Flute / 18" Length / Carbide Tipped

**Description: Extra length carbide** tipped rotary masonry drills are for use in standard three jaw chuck power tools.

**Application: Light to medium hard** building materials.

EDP No./ Diameter	Shank Diameter	Overall Length	EDP No./ Diameter	Shank Diameter	Overall Length
CM18-1/4	1/4	18	CM18-7/8	1/2	18
CM18-5/16	5/16	18	CM18-1	1/2	18
CM18-3/8	5/16	18	CM18-1-1/8	1/2	18
CM18-1/2	3/8	18	CM18-1-3/16	1/2	18
CM18-9/16	3/8	18	CM18-1-1/4	1/2	18
CM18-5/8	1/2	18	CM18-1-3/8	1/2	18
CM18-3/4	1/2	18	CM18-1-1/2	1/2	18



## **24" Rotary Masonry Drills**List No. CM24

Deep Flute / 24" Length / Carbide Tipped

Description: Extra length carbide tipped rotary masonry drills are for use in standard three jaw chuck power tools.

Length

Application: Light to medium hard building materials.

EDP No./ Diameter	Shank Diameter	Overall Length	EDP No./ Diameter	Shank Diameter	Overall
CM24-1/4	1/4	24	CM24-7/8	1/2	24
CM24-5/16	5/16	24	CM24-1	1/2	24
CM24-3/8	5/16	24	CM24-1-1/8	1/2	24
CM24-1/2	3/8	24	CM24-1-3/16	1/2	24
CM24-9/16	3/8	24	CM24-1-1/4	1/2	24
CM24-5/8	1/2	24	CM24-1-3/8	1/2	24
CM24-3/4	1/2	24	CM24-1-1/2	1/2	24



Description: For use with Tapcon style concrete anchors and screws.

Application: Light to medium hard building materials.

EDP No./ Diameter	Shank Diameter	Overall Length
TCB-5/32 X 3-1/2	5/32	3 1/2
TCB-5/32 X 4-1/2	5/32	4 1/2
TCB-5/32 X 5-1/2	5/32	5 1/2
TCB-3/16 X 3-1/2	3/16	3 1/2
N I TARRONNO!		

EDP No./ Diameter	Shank Diameter	Overall Length
TCB-3/16 X 4-1/2	3/16	4 1/2
TCB-3/16 X 5-1/2	3/16	5 1/2
TCB-3/16 X 6-1/2	3/16	6 1/2

Note: TAPCON® is a registered trademark of ITW Buildex



Description: Hex under SDS-Plus Shank fits directly into most common concrete screw anchor installation tools.

Application: Light to medium hard building materials.

EDP No./ Diameter	Shank Diameter	Overall Length
CM95T-5/32 X 2 X 5	5/32	5
CM95T-5/32 X 4 X 7	5/32	7
CM95T-3/16 X 2 X 5	3/16	5
CM95T-3/16 X 4 X 7	3/16	7



## PROLINE

## Multi Purpose BluFlute Bits List No. CM-MPB

Description: Specially designed carbide tip, flute and heat treatment for penetrating a variety of materials. Ideal for cordless drills, corded drills & drill presses

Application: Variety of applications including concrete, stone, plastics, wood and metal.
Unique carbide geometry for fast penetration.

EDP No./ Diameter	Shank Diameter	Overall Length
CM-MPB-1/8	1/8	2-1/2
CM-MPB-5/32	5/32	2-3/4
CM-MPB-3/16	3/16	3
CM-MPB-3/16X6	3/16	6
CM-MPB-1/4	1/4	4
CM-MPB-1/4X6	1/4	6
CM-MPB-5/16	1/4	4
CM-MPB-3/8	1/4	4
CM-MPB-1/2	1/4	6

#### **APPLICATIONS**

- Pipe & electrical mounts
- Machinery mounts
- Door & window frames
- . Roofing & brackets



#### **MATERIALS**

- Concrete, stone & masonry
- Ceramic Tile & marble
- Brick & granite
- Plastics
- Fiberglass & plexiglass
- Glass
- Wood

CM-MPB are available in cased sets.



Heavy Duty / Straight Shank / Carbide Tipped



Description: For use in rotary percussion tools and in power drills with 3 jaw chucks. Specially heattreated alloy steel body, combined with tough percussion tips, keep bits sharp longer.

Application: Light to medium hard building materials.

EDP No./ Diameter	Shank Diameter	Overall Length
CM85-3/16X3	3/16	3
CM85-1/4X4	1/4	4
CM85-1/4X6	1/4	6
CM85-7/32X4	1/4	4
CM85-7/32X6	1/4	6
CM85-9/32X6	1/4	6
CM85-5/16X4	1/4	4
CM85-5/16X6	1/4	6
CM85-5/16X12	1/4	12
CM85-3/8X4	1/4	4
CM85-3/8X6	1/4	6
CM85-3/8X12	3/8	12
CM85-7/16X6	1/4	6

EDP No./ Diameter	Shank Diameter	Overall Length
CM85-1/2X1/4X6	1/4	6
CM85-1/2X3/8X6	3/8	6
CM85-1/2X3/8X12	3/8	12
CM85-9/16X6	1/2	6
CM85-5/8X6	1/2	6
CM85-5/8X12	1/2	12
CM85-11/16X6	1/2	6
CM85-3/4X6	1/2	6
CM85-3/4X12	1/2	12
CM85-7/8X6	1/2	6
CM85-1X6	1/2	6



## **Rotary Rebar Cutters** List No. CM79

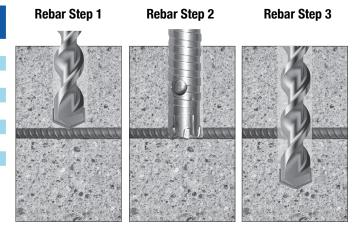
1/2" Shank / Carbide Tipped

Description: For drilling through embedded rebar and surrounding concrete. Use in any 1/2" capacity or larger drill motor with a three jaw chuck.

Application: Drill first with a hammer drill bit (1) until reaching rebar.
Replace bit with CM79 then penetrate rebar (2). After completion of rebar drilling, complete drilling with hammer bit (3).

EDP No./ Diameter	Shank Diameter	Overall Length
CM79-1/2	1/2	12
CM79-5/8	1/2	12
CM79-3/4	1/2	12
CM79-7/8	1/2	12
CM79-1	1/2	12
CM79-1-1/8	1/2	12
CM79-1-1/4	1/2	12
CM79-1-3/8*	1/2	12
CM79-1-1/2*	1/2	12

<sup>\*2-</sup>piece style rebar cutter that includes shank and core drill.





**SDS-Plus Rebar Drills**List No. CM79SDS

**SDS-Plus Shank / Carbide Tipped** 



Description: For drilling through embedded rebar and surrounding concrete. Use in any SDS Plus power tool.

Application: Drill first with a hammer drill bit (1) until reaching rebar. Replace bit with CM79SDS then penetrate rebar using rotary only (2). After completion of rebar drilling, complete drilling with hammer bit (3).

EDP No./ Diameter	Overall Length
CM79SDS-3/8X8	8
CM79SDS-3/8X12	12
CM79SDS-7/16	12
CM79SDS-1/2	12
CM79SDS-9/16	12
CM79SDS-5/8	12
CM79SDS-11/16	12
CM79SDS-3/4	12
CM79SDS-13/16	12
CM79SDS-7/8	12
CM79SDS-1	12
CM79SDS-1-1/8	12







Rebar Step 3

Ensure hammer action is turned off when using CM79SDS on rebar - use rotary action only.



Description: Versatile slot drive system hammer bits fit most rotary hammers. Vacuum brazed with pure copper at 1900°F. Vacuum heat treated tool body to 50RC. BC20 grade carbide. CM95 has serrated tip geometry, web shaped head and performance flute.
CM9 has standard tip and flute geometry.


Application: For use in concrete and hard masonry materials.

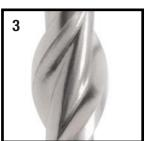
EDP No./ Diameter	Shank Diameter	Overall Length	EDP No./ Diameter	Shank Diameter	Overall Length
CM95-5/32X2X4*	2	4	CM95-3/8X22X24	22	24
CM95-5/32X4X6+*	4	6	CM95-7/16X4X6	4	6
CM95-3/16X2X4+*	2	4	CM95-7/16X10X12	10	12
CM95-3/16X4X6 <sub>t</sub> *	4	6	CM95-1/2X4X6†*	4	6
CM95-3/16X6X8 <sub>1</sub> *	6	8	CM95-1/2X8X10	8	10
CM95-3/16X10X12	10	12	CM95-1/2X10X12*	10	12
CM95-7/32X4X6†	4	6	CM95-1/2X16X18	16	18
CM95-7/32X6X8 <sub>†</sub>	6	8	CM95-1/2X22X24	22	24
CM95-7/32X9X11†	9	11	CM95-9/16X4X6*	4	6
CM95-7/32X12X14	12	14	CM95-5/8X6X8†*	6	8
CM95-7/32X14X16	14	16	CM95-5/8X10X12*	10	12
CM95-1/4X2X4 <sub>†</sub> *	2	4	CM95-5/8X16X18	16	18
CM95-1/4X4X6 <sub>t</sub> *	4	6	CM95-5/8X22X24	22	24
CM95-1/4X6X8*	6	8	CM95-11/16X6X8	6	8
CM95-1/4X9X11	9	11	CM95-3/4X6X8*	6	8
CM95-1/4X12X14	12	14	CM95-3/4X10X12*	10	12
CM95-1/4X14X16	14	16	CM95-3/4X16x18	16	18
CM95-5/16X4X6 <sub>1</sub> *	4	6	CM95-3/4X22x24	22	24
CM95-5/16X10X12	10	12	CM95-7/8X6X8*	6	8
CM95-3/8X4X6†*	4	6	CM95-7/8X10X12*	10	12
CM95-3/8X8X10	8	10	CM95-1X8X10*	8	10
CM95-3/8X10X12*	10	12	CM95-1X16X18	16	18
CM95-3/8X16X18	16	18			

#### **CM95 ATTRIBUTES**

- . Made in Germany world renowned quality
- Serrated tip geometry for faster concrete removal (1)
- Web shaped head for improved dust release to flute (2)
- Performance flute enhanced dust removal / increased speed and direct energy transfer (3)
- Wear mark indicator prompts user to change bit
- 35% increase in rebar chamfer size improves durability in the event of contact with rebar
- Balance of tip and flute geometry ensure perfectly round holes giving superior anchoring







† Available in 25 piece bulk pack. Specify CM95B.

\* Available in CM9 - Please specify when ordering

#### **MAIN USES**

- Highway rails
- HVAC mounts
- Structural supports
- Machinery mounts
- Pipe mounts
- Door & window frames
- Electrical mounts
- Roofing
- Bridge construction
- Brackets

## **MATERIALS**

- Concrete & stone
- Masonry
- Grout filled block
- Hollow block
- Solid brick
- Hollow brick
- Cement board
- Granite



## **SDS Plus Hammer Bits** List No. CM95X

**Solid Tip Cross-Head** 



**Description: Features a solid tip** cross head design with centering tips for strength and easy start up.

**Application: For use in concrete** and hard masonry materials. Solid tipped cross head for rebar cutting.

EDP No./ Diameter	Usable Length	Overall Length	EDP No./ Diameter	Usable Length	Overall Length
CM95X-5/32X2X4*	2	4	CM95X-3/8X16X18**	16	18
CM95X-5/32X4X6*	4	6	CM95X-7/16X4X6**	4	6
CM95X-3/16X2X4*	2	4	CM95X-7/16X10X12**	10	12
CM95X-3/16X4X6*	4	6	CM95X-7/16X16X18**	16	18
CM95X-3/16X6X8*	6	8	CM95X-1/2X4X6**	4	6
CM95X-3/16X8X10*	8	10	CM95X-1/2X10X12**	10	12
CM95X-3/16X10X12*	10	12	CM95X-1/2X16X18**	16	18
CM95X-1/4X2X4*	2	4	CM95X-9/16X4X6**	4	6
CM95X-1/4X4X6*	4	6	CM95X-9/16X10X12**	10	12
CM95X-1/4X6X8*	19	21	CM95X-9/16X16X18**	16	18
CM95X-1/4X8X10*	8	10	CM95X-5/8X6X8**	6	8
CM95X-1/4X10X12*	10	12	CM95X-5/8X10X12**	10	12
CM95X-5/16X4X6*	4	6	CM95X-5/8X16X18**	16	18
CM95X-5/16X10X12*	10	12	CM95X-3/4X8X10**	8	10
CM95X-5/16X16X18*	16	18	CM95X-3/4X16X18**	16	18
CM95X-3/8X4X6**	4	6	CM95X-7/8X16X18**	16	18
CM95X-3/8X10X12**	10	12	CM95X-1X16X18**	16	18
			CM95X-1-1/4X16X18**	16	18

#### • Popular sizes available in bulk packs

#### **CM95 ATTRIBUTES**

- Made in Germany world renowned quality
- 2 high performance head styles dependent on diameter -

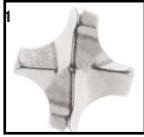
  - 4 cutter welded solid tip inserts 5/32" to 5/16" \* (1) 4 cutter brazed solid tip inserts 7/16" to 5/8" \*\* (2)
- Modern heat treat and brazing processes
- · Serrated tip geometry for faster concrete removal and pulverisation
- . Performance flute with 4 fluted high helix geometry that gives maximum durability and energy transfer (3)
- Wear mark indicator promps user to change bit
- 35% increase in rebar chamfer size improves durability in the event of contact with rebar

#### **MAIN USES**

- Highway rails
- HVAC mounts
- Structural supports Machinery mounts
- Pipe mounts
- Door & window frames
- Electrical mounts
- Roofing
- Bridge construction
- Brackets

#### **MATERIALS**

- Concrete & stone
- Masonry
- Grout filled block
- Hollow block
- Solid brick
- Hollow brick
- Cement board
- Granite













## PROLINE

## SDS-Max Hammer Bits List No. CM96

4 Cutter Cross-Head


SDS max



Description: Innovative 4-Cutter cross head design SDS Max hammer bits. Unique carbide geometry and centering tips for easy start up and drilling.

Application: For use in concrete and hard masonry materials. Ideal for pipe, electrical, cable and wiring clearances. Also ceiling & wall cavities. For use in SDS Max rotary hammers.





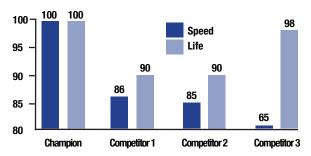
- Made in Germany world renowned for quality of product
- . Unique carbide geometry & centering tips fast start up and drilling
- Modern heat-teat and brazing processes ensuring proper combination of

product hardness, toughness and durability resulting in maximum life

- BC20 grade of carbide designed specifically for relevant materials
- . Dynamic tip geometry enhances hole roundness and rebar cutting
- 4 Cutter head from Champion cuts faster and lasts longer
- Centering point for improved positioning
- · Shortened conical shaped dust tracks for fast debris removal
- Patented, reinforced core and special flute for maximum energy transfer and reduced vibrations

## SDS-Max Bit - 1x21 (CM96)

MACHINE - MAKITA HR4500 / MATERÍAL - Concrete C45/55 RPM - 240 min-1 / PRESSURE - 200-250 N / DRILLING DEPTH - 7 inch



EDP No./ Diameter	Usable Length	Overall Length
CM96-3/8X8X13*	8	13
CM96-1/2X8X13*	8	13
CM96-1/2X16X21*	16	21
CM96-9/16X8X13*	8	13
CM96-9/16X16X21*	16	21
CM96-5/8X8X13	8	13
CM96-5/8X16X21	16	21
CM96-5/8X31X36	31	36
CM96-11/16X16X21	16	21
CM96-3/4X8X13	8	13
CM96-3/4X17X21	17	21
CM96-3/4X31X36	31	36
CM96-7/8X8X13	8	13
CM96-7/8X17X21	17	21
CM96-7/8X31X36	31	36
CM96-1X8X13	8	13
CM96-1X17X21	17	21
CM96-1X31X36	31	36
CM96-1-1/8X10X15	10	15
CM96-1-1/8X12X17	12	17
CM96-1-1/8X17X21	17	21
CM96-1-1/4X10X15	10	15
CM96-1-1/4X18X23	18	23
CM96-1-3/8X18X23	18	23
CM96-1-1/2X18X23	18	23
CM96-1-9/16X18X23	18	23
CM96-1-5/8X18X23	18	23
CM96-1-3/4X18X23	18	23
CM96-2X18X23	18	23

\* 2 Cutter Heads



## PROLINE

## **Spline Shank Hammer Bits**List No. CM97

**Single Point** 



Description: Single point, carbide tipped, splines held to very close tolerances assure perfect fit and improve impact transmission for faster drilling. Vacuum brazed with pure copper at 1900.

Application: For use in concrete and hard masonry materials.

EDP No./ Diameter	Usable Length	Overall Length	EDP No./ Diameter	Usable Length	Overall Length
CM97-3/8X3X8	3	8	CM97-3/4X11X16	11	16
CM97-3/8X5X10	5	10	CM97-3/4X17X22	17	22
CM97-3/8X8X13	8	13	CM97-3/4X24X29	24	29
CM97-3/8X11X16	11	16	CM97-3/4X31X36	31	36
CM97-7/16X8X13	8	13	CM97-7/8X11X16	11	16
CM97-1/2X5X10	5	10	CM97-7/8X17X22	17	22
CM97-1/2X8X13	8	13	CM97-7/8X31X36	31	36
CM97-1/2X11X16	11	16	CM97-1X11X16	11	16
CM97-1/2X17X22	17	22	CM97-1X17X22	17	22
CM97-1/2X24X29	24	29	CM97-1X31X36	31	36
CM97-1/2X31X36	31	36	CM97-1-1/8X11X16	11	16
CM97-9/16X5X10	5	10	CM97-1-1/8X17X22	17	22
CM97-9/16X8X13	8	13	CM97-1-1/4X11X16	11	16
CM97-5/8X5X10	5	10	CM97-1-1/4X17X22	17	22
CM97-5/8X8X13	8	13	CM97-1-1/4X31X36	31	36
CM97-5/8X11X16	11	16	CM97-1-3/8X11X16	11	16
CM97-5/8X17X22	17	22	CM97-1-3/8X17X22	17	22
CM97-5/8X24X29	24	29	CM97-1-1/2X11X16	11	16
CM97-5/8X31X36	31	36	CM97-1-1/2X17X22	17	22
CM97-11/16X8X13	8	13	CM97-1-3/4X17X22	17	22
CM97-3/4X5X10	5	10	CM97-2X17X22	17	22

## PROLINE

## **Spline Shank Hammer Bits List No. CM98**

**Quad Point** 





Description: Spline shanks held to very close tolerances assure perfect fit and improve impact transmission for faster drilling. Vacuum brazed with pure copper at 1900°F. Vacuum heat treated tool body to 50RC. HL20 grade carbide.

Application: For use in concrete and hard masonry materials.

EDP No./ Diameter	Shank Diameter	Overall Length
CM98-5/8X5X10	5	10
CM98-5/8X11X16	11	16
CM98-5/8X17X22	17	22
CM98-5/8X24X29	24	29
CM98-5/8X31X36	31	36
CM98-3/4X5X10	5	10
CM98-3/4X11x16	11	16
CM98-3/4X17X22	17	22
CM98-3/4X24X29	24	29
CM98-3/4X31X36	31	36
CM98-7/8X11X16	11	16
CM98-7/8X17X22	17	22
CM98-1X11X16	11	16
CM98-1X18X23	18	23
CM98-1X31X36	31	36

EDP No./ Diameter	Shank Diameter	Overall Length
CM98-1-1/8X11X16	11	16
CM98-1-1/8X17X22	17	22
CM98-1-1/4X11X16	11	16
CM98-1-1/4X17X22	17	22
CM98-1-3/8X11X16	11	16
CM98-1-3/8X17X22	17	22
CM98-1-1/2X17X22	17	22
CM98-1-3/4X18X23	18	23
CM98-2X18X23	18	23

**Quad Point Advantages:** 

- 50% improved bit life Rounder, more accurate holes
- 60% less vibration 30% less noise
- Resists rebar hits Extends hammer life
- Less operator fatigueng



Description/Application: Quickly and easily adapt spline and SDS-Max drive roto-hammer power tools to use standard SDS-Plus hammer hits.

EDP No.	Description	
CM96-SDS-PLUS	SDS-Max to SDS-Plus Power Bit Adaptor	
CM97-SDS-PLUS	Spline to SDS-Plus Power Bit Adaptor	



Description: Designed to work with the most popular sizes of drop-in anchors. Provides controlled drilling depth in masonry and concrete. Flute extends all the way to collar-stop. Centering tip for easy start up.

Application: Versatile tool in masonry applications; installing cable trays and struts, suspending conduit in electrical and air systems, pipe support and suspended lighting and much more.

EDP No./ Diameter	Anchor Specification
CM95-STOP-3/8X1-1/16	1/4" Drop in Anchor
CM95-STOP-1/2X13/16	3/8" Drop in Anchor - Short
CM95-STOP-1/2X1-11/16	3/8" Drop in Anchor
CM95-STOP-5/8X1-1/16	1/2" Drop in Anchor - Short
CM95-STOP-5/8X2-1/16	1/2" Drop in Anchor

- Large diameter stop collar / ring avoids over penetration into concrete
- Flute extends all the way to an undercut stop ring enhancing dust extraction
- Centering tip for quicker spot drilling
- Carbide tip SDS Plus Shank

## **PROLINE**


## Hammer Core Bits List No. CM89HC

Carbide Tipped / Heavy Wall / Heat Treated Tool Steel



Description: Produce holes significantly larger than the rated power drive. Cutting the circumference of the hole leaves the center as a solid, so concrete removal is reduced for large size holes.

Application: Light to medium hard building materials.



- Used in rotary hammers operating in the rotary hammer mode.
- Core bodies are machined from one single piece of steel.
- Cutting tips are put in at irregular intervals to avoid setting up a sympathetic vibration when producing the hole.
- Each tooth presents itself to a random & new section of concrete as opposed to the piece previously hit by another tooth.

EDP No./ Diameter	Usable Length	Core Tolerance
CM89HC-1-3/4	4	1.61-1.55
CM89HC-2	4	2.08-2.03
CM89HC-2-5/8	4	2.63-2.58
CM89HC-3-1/8	4	3.19-3.13
CM89HC-3-1/2	4	3.58-3.52
CM89HC-4	4	4.13-4.07
CM89HC-5	4	5.12-5.06

- Multiple teeth assure faster cutting and debris evacuation from cutting path.
- Teeth set with negative and positive rake to cut concrete and screening.
- Tooth edges faced to act as secondary cutter area to reduce snagging.
- Centering bit is recommended for best results.

Bit Size	Pipe Sizes /Types
1-3/4	1-1/4" Cu, EMT, 1" Rigid, IMC Sched. 40
2	1-1/2" Cu, EMT, Rigid, IMC Sched. 40
2-5/8	2" Cu, EMT, Rigid, IMC Sched. 40
3	2-1/2" Cu, EMT Rigid, IMC Sched. 40
3-1/8	3" Cu, EMT, Rigid, IMC Sched. 40
4	3-1/2" Cu, EMT Rigid, IMC Sched. 40
5	4" Cu, EMT, Rigid, IMC Sched. 40



## Shank Adaptors & Extension

for Core Drills

EDP No.	Description	Overall Length
CM96-HC7	SDS Max Adaptor	7
CM97-HC7	Spline Adaptor	7
HC11-EXT	4 Extension for Core Adaptors	11

## **Pilot Drills**

HC11-EXT


Pilot / Center Bit for Core Drills



EDP No.	Description	Overall Length
CM89HC-DRILL	15/32 Pilot / Centering Bit	6
CM89HC-TS	Threaded Shank Stud	

## PROLINE Hammer Chisels

Demolition tools engineered for high performance masonry removal in electric power tools. These tools are used in a broad range of applications including road construction, pavement work, bridge construction, utility installation, demolition and a variety of maintenance functions.



#### **HEAD STYLES**

Bull (moil) Point: General concrete demolition.

Flat Chisels: General concrete demolition. Available in narrow (1")

& wide (2", 3") versions for cutting pavement overlay.

Clay Spade: Clay and other rock-free soil cutting.

Asphalt Cutter: Asphalt, hardpan and compacted soil cutting.

Bushing Tool: Roughing up or concrete surface removal.

Ground Rod Driver: Installing ground rods, parking bumper stakes, etc.,

Scaler: Splitting, chipping, removing accumulated material and erosion, pointing  $% \left( \mathbf{r}\right) =\left( \mathbf{r}\right)$ 


Slotter: Slotting and cutting web, between drilled holes in concrete to make larger openings

Mortar: Removing old mortar between bricks before tuck pointing or caulking. They can also be used to cut narrow channels or to remove bricks in wall for installing insulation

#### **SHANK TYPES**

CM96 SDS Max-Chisels: For large rotary hammers with SDS-Max drive. CM97 Spline Shank Chisels: For large rotary hammers withspline drive. CM90 1-1/8" Breaker Chisels: For electric breakers requiring 1-1/8" notched shanks.


CM95 SDS-Plus Chisels: For SDS-Plus Hammer Drills. CM91 3/4" Hex Shank Chisels: For demolition hammers which use 3/4" accessories



## List No. CM96

**SDS-Max Chisels** 

SDS-Max Chisels		
EDP No.	Chisel Dimension	Qty
CM96-01	Bull Point 11"	Each
CM96B-01	Bull Point 11"	Box/20
CM96-02	Bull Point 12"	Each
CM96B-02	Bull Point 12"	Box/20
CM96-03	Bull Point 16"	Each
CM96B-03	Bull Point 16"	Box/20
CM96-04	Bull Point 18"	Each
CM96B-04	Bull Point 18"	Box/20
CM96-05	Flat Chisel 1" x 11"	Each
CM96B-05	Flat Chisel 1" x 11"	Box/20
CM96-06	Flat Chisel 1" x 12"	Each
CM96B-06	Flat Chisel 1" x 12"	Box/20
CM96-07	Flat Chisel 1" x 16"	Each
CM96B-07	Flat Chisel 1" x 16"	Box/20
CM96-08	Flat Chisel 1" x 18"	Each
CM96B-08	Flat Chisel 1" x 18"	Box/20
CM96-09	Flat Chisel 1" x 24"	Each
CM96-10	Scaler 1-5/8 x 12"	Each
CM96-11	Scaler 2" x 12"	Each
CM96-12	Scaler 3" x 12"	Each
CM96-13	Mortar 1-1/8" x 12"	Each
CM96-14	Slotter 1-1/4" x 12"	Each
CM96-15	Scraper 2" x 12"	Each
CM96-16	Gouge 1" x 12"	Each
CM96-17	Ground Rod Driver 3/4" x 10"	Each
CM96-18	Bushing Tool 1-3/4" x 10"	Each
CM96-19	Bushing Shank 16"*	Each
CM96-20	Bushing Head 16 Teeth	Each
CM96-21	Asphalt Cutter 5" x 20"	Each
CM96-22	Clay Spade	Each



## List No. CM97 Spline Shank Chisel

EDP No.	Chisel Dimension	Qty
CM97-01	Bull Point 12"	Each
CM97B-01	Bull Point 12"	Box/20
CM97-02	Bull Point 16"	Each
CM97B-02	Bull Point 16"	Box/20
CM97-03	Bull Point 18"	Each
CM97B-03	Bull Point 18"	Box/20
CM97-04	Flat Chisel 1" x 12"	Each
CM97B-04	Flat Chisel 1" x 12"	Box/20
CM97-05	Flat Chisel 1" x 16"	Each
CM97B-05	Flat Chisel 1" x 16"	Box/20
CM97-06	Flat Chisel 1" x 18"	Each
CM97B-06	Flat Chisel 1" x 18"	Box/20
CM97-07	Slotter 1-1/4" x 12"	Each
CM97-08	Clay Spade 4-1/2" x 20"	Each
CM97-09	Scaler 1-5/8" x 12"	Each
CM97-10	Scaler 2" x 12"	Each
CM97-11	Scaler 3" x 12"	Each
CM97-12	Scraper 2" x 12"	Each
CM97-13	Ground Rod Driver 3/4" x 10"	Each
CM97-14	Bushing Tool 1-3/4" x 10"	Each
CM97-15*	Bushing Shank 16"	Each
CM97-16	Mortar 1-1/8" x 12"	Each

## List No. CM90 1-1/8" Breaker Chisels

EDP No.	Chisel Dimension	Qty
CM90-01	Bull Point 20"	Each
CM90-02	Flat Chisel 1-3/8" x 20"	Each
CM90-03	Scaler 3" x 12"	Each
CM90-04	Asphalt Cutter 5" x 20"	Each

## List No. CM95

**SDS-Plus Chisels** 

EDP No.	Chisel Dimension	Qty
CM95-01	Bull Point 10"	Each
CM95-02	Flat Chisel 3/4" x 10"	Each
CM95-03	Scaler 1-5/8" x 10"	Each

## List No. CM91


3/4" Hex Demolition Chisels

EDP No.	Chisel Dimension	Qty
CM91-01	Bull Point 12"	Each
CM91-02	Bull Point 16"	Each
CM91-03	Bull Point 18"	Each
CM91-04	Flat Chisel 1" x 12"	Each
CM91-05	Flat Chisel 1" x 16"	Each
CM91-06	Flat Chisel 1" x 18"	Each
CM91-07	Ground Rod Driver 3/4" x 10"	Each
CM91-08	Scraper 2" x 12"	Each
CM91-09	Scraper 3" x 12"	Each
CM91-10	Scaler 3" x 12"	Each
CM91-11	Bushing Tool 1-3/4" x 10"	Each
CM91-12	Asphalt Cutter 5" x 20"	Each
CM91-13	Clay Spade 4-1/2" x 20"	Each
CM91-14	Bushing Shank 16"*	Each

## List No. CM99 Floor Scraper & Accessories

EDP No.	Chisel Dimension	Qty
CM99-01*	Scraper Complete 2.0mm	Each
CM99-03*	Repair Kit (18Pc) Floor Scraper	Each
CM99-14	Floor Scraper & 3/4 Hex Shank 16"	Each
CM99-15	Floor Scraper & Spline Shank 16"	Each
CM99-19	Floor Scraper & SDS-Max Shank 16"	Each
CM99-02-M12*	Floor Scraper Replacement Blade	Each
CM99-03-M12*	Repair Kit (18pc) Floor Scraper	Each

\* Shank not included





## **Porcelain Tile Carbide Drills** List No. PTC P100 Grade Carbide



**Description: Carbide tipped,** professional porcelain tile drill. Specially ground tip, enables immediate penetration and stops drill wandering on tile.

Application: For Class 5, the toughest industrial and residential wall and floor tile. Also works effectively on granite, marble and glass. A constant flow of water must be used.

EDP No./ Diameter	Overall Length	Shank Diameter
PTC-3/16	5-3/4	3/8
PTC-1/4	5-3/4	3/8
PTC-9/32	5-3/4	3/8
PTC-5/16	5-3/4	3/8





**Easy Start Up & Rapid Penetration** 

**Accurate Holes** 

## PROLINE

## **Diamond Mini Hole Cutters List No. PTC3**

**Vacuum Brazed / Drill Dry or Wet / Auto Slug Ejection** 



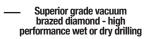
Description: The ultimate range of diamond grit hole cutters. Vacuum brazed for high performance. Hardened steel body gives strength. Auto slug removal with the ability to drill dry or wet.

Application: Ideal for porcelain tiles (including Grade 5+), granite, marble, slate, glass, travertine, fiber, ceramic, agglomerate/cement, quarry and terracota.

EDP No./ Diameter	Application
PTC3-3/16	Wall anchors
PTC3-1/4	Wall anchors
PTC3-5/16	Wall anchors
PTC3-3/8	Wall anchors
PTC3-1/2	Through holes
PTC3-5/8	Through holes
PTC3-3/4	Through holes
PTC3-1	Through holes
PTC3-1-3/8	Through holes



The ultimate range of diamond grit hole cutters for drilling porcelain tiles (including grade 5+), granite, marble, slate, glass, travertine, fiber, ceramic, agglomerate/cement, quarry and terracota.



Drill Dry after a single dip in any fluid prior to starting any hole

Drill Wet with a constant flow of water to extend life

> Auto slug ejection to aid repeat drilling

Tough alloy body - Zero distortion when applying pressure

3 Flatted shank for superior grip, ideal for use in cordless drills







## Diamond Multi Purpose Cutters List No. PTC4 Vacuum Brazed Diamond Tips / Thin Walled Description tip for fast life. Thin walled

**Ejection Slots** 



**Description: Vacuum brazed diamond** tip for fast penetration and long tool life. Thin wall construction for rapid penetration and removal of chips.

Application: Non-ferrous materials including hard tile, granite, travertine, marble, plastics, cement board, fiberglass, decking, laminates, brick, paving, thin sheet metal, aluminum and more. Use wet, dry or lubricated.

#### **EDP No./Diameter**

PTC4-3/4

PTC4-7/8

PTC4-1

PTC4-1-1/8

PTC4-1-1/4

PTC4-1-3/8

PTC4-1-1/2

PTC4-1-3/4

PTC4-2

PTC4-2-1/4

PTC4-2-1/2

PTC4-3

PTC4-3-1/4

PTC4-3-11/32

PTC4-3-1/2 PTC4-4

Vacuum brazed diamond tips

- Latest brazing technology gives high strength bond between body and diamond.
- Able to resist excessive heat generated when drilling hard materials.
- . Longevity of use and consistant, fast penetration.

Thin wall design and diamond tip design

 Thin walled body enables rapid penetration and reduction of heat build up during cutting action.

**Ejection Slots** 

 Multiple ejection slots for waste material clearance ease of material slugs removal.





**Drilling Wet** Porcelain and quarry tiles, ceramic tiles, class 5 tiles, granite, travetine, marble, reinforced glass and cement, stone and sheetrock.



**Dry Drilling** Glass, polymers, fibreglass, decking, plywood, mdf, plastics, laminates, acrylic, brick & paving.



**Drilling With Lubrication** Thin sheet metal, virton and aluminum.



## **Diamond Multi Purpose Cutter Arbors List No. PTC4-ARBOR**



**Description: Arbors for use with** PTC4 multi purpose cutters and holesaws.

Application: Only use pilot with woods and plastics, do not use on metals or tiles.

EDP No./ Diameter	Overall Length
PTC4-ARBOR-1	Hex shank arbor for sizes 3/4 thru 1-1/8
PTC4-ARBOR-2	Hex shank arbor for sizes 1-1/4 thru 4
PTC4-ARBOR-SDS-1	SDS shank arbor for sizes 3/4 thru 1-1/8
PTC4-ARBOR-SDS-2	SDS shank arbor for sizes 1-1/4 thru 4
PTC4-PILOT	Pilot drill for PTC4 arbors





## **Bellhanger Drills** List No. 8048

12", 18", 24" & 30" Lengths

Description: Slow spiral wood bits with small hole near the point for attaching fishing wire to be pulled back through the hole.

Application: Used by telephone, burglar alarm and cable TV installers for the drilling of wire feed holes.

EDP No./ Diameter	Overall Length
8048-1/4x12	12
8048-1/4x18	18
8048-1/4x24	24
8048-1/4x30	30
8048-5/16x12	12
8048-5/16x18	18
8048-5/16x24	24
8048-3/8x12	12
8048-3/8x18	18
8048-3/8x24	24

EDP No./ Diameter	Overall Length
8048-3/8x30	30
8048-7/16x12	12
8048-7/16x18	18
8048-1/2x12	12
8048-1/2x18	18
8048-1/2x24	24
8048-9/16x18	18
8048-5/8x18	18
8048-11/16x18	18
8048-3/4x18	18

## PROLINE

## **Auger Extensions**

List No. 8700 1/2" Shank fits 7/16" Shank Augers List No. 8800 3/8" Shank fits 5/16" Shank Augers

Description: Adaptor which extends the reach of auger drills.

Hex shank for use in any rotary tool with a 3-jaw chuck.

Use with 8800 extension except where noted\*.



EDP No./ Diameter	Length	Shank Diameter	EDP No./ Diameter	Length	Shank Diameter
8700-12	12	1/2	8800-18	18	3/8
8700-18	18	1/2	8800-24	24	3/8
8700-24	24	1/2			

## PROLINE

17" Auger Drills
List No. 8018

Auger / Single Flute / 5/16" & 7/16" Shank

Description: Power ship augers designed with a single cutting edge and side lip.

Application: Designed to withstand heavy duty use found in construction applications. Hex shank for use in any rotary tool with a 3-jaw chuck. Use with 8700 extension except where noted \*(Use 8800 extension).

EDP No./ Diameter	Shank Diameter	FLute Length	Overall Length
8018-3/8*	12	11	17
8018-7/16*	12	11	17
8018-1/2*	12	11	17
8018-9/16**	12	11	17
8018-5/8**	12	11	17
8018-11/16**	12	11	17
8018-3/4**	12	11	17
8018-13/16**	12	11	17

EDP No./ Diameter	Shank Diameter	Flute Length	Overall Length
8018-7/8**	12	11	17
8018-15/16**	12	11	17
8018-1**	12	11	17
8018-1-1/16**	12	11	17
8018-1-1/8**	12	11	17
8018-1-1/4**	12	11	17
8018-1-3/8**	12	11	17
8018-1-1/2**	12	11	17



Auger Bits List No. 8606

Single Flute / Heavy Duty / 1/2" Shank

Description: Single flute auger drills for general purpose boring.

Application: Most types of



EDP No./ Diameter	Flute Length	Overall Length
8606-1/2	4	6
8606-9/16	4	6
8606-5/8	4	6
8606-11/16	4	6
8606-3/4	4	6
8606-13/16	4	6
8606-7/8	4	6

4	6
4	6
4	6
4	6
4	6
4	6
	4 4 4 4 4





**Wood Boring Bits**List No. 8001

**Spade Style** 



Description: General purpose wood boring bits.

Application: Light to medium hard building materials.

EDP No./ Diameter	Shank Diameter	Overall Length	EDP No./ Diameter	Shank Diameter	Overall Length
8001-1/4	7/32	6	8001-13/16	7/32	6
8001-5/16	7/32	6	8001-7/8	7/32	6
8001-3/8	7/32	6	8001-15/16	7/32	6
8001-7/16	7/32	6	8001-1	7/32	6
8001-1/2	7/32	6	8001-1-1/8	7/32	6
8001-9/16	7/32	6	8001-1-1/4	7/32	6
8001-5/8	7/32	6	8001-1-3/8	7/32	6
8001-11/16	7/32	6	8001-1-1/2	7/32	6
8001-3/4	7/32	6			



## **Drill Sets**



## **13 Piece Metal Cased Sets**



1/16 thru 1/4 x 64ths

EDP No.	Description
13C	405 Bright HSS Drills
11300	705C Cobalt HSS Drills
113LH	705LH Left Hand Drills
113LH	705LH Left Hand Drills
113-XGO	XGO BlackGold Drills
113-XL5	XL5 Brute Platinum Drills
113-XL28	XL28 Brute Mechanics Drills
113-MT	Empty Case

## 15 Piece Metal Cased Sets



1/16 thru 1/2 x 32nds

EDP No.	Description
115C	705 Black HSS Drills
115CO	705C Cobalt HSS Drills
115LH	705LH Left Hand Drills
115C-SP	705SP Split Point Drills
115T-C	700T TiN Coated Drills
115-XG0	XGO BlackGold Drills
115C-XL5	XL5 Brute Platinum Drills
115-XL28	XL28 Brute Mechanics Drills
P15HD	USHD Black HSS Drills
115-MT	Empty Case

## **21 Piece Metal Cased Sets**



1/16 thru 3/8 x 64ths

EDP No.	Description
121CO	705C Cobalt HSS Drills
121LH	705LH Left Hand Drills
121C-XL5	XL5 Brute Platinum Drills
121-XL28	XL28 Brute Mechanics Drills
P21HD	USHD Black HSS Drills
121-MT	Empty Case

## **26 Piece Metal Cased Sets**



A thru Z

EDP No.	Description
26C	405 Bright HSS Drills
126C	705 Black HSS Drills
126-XL5	XL5 Brute Platinum Drills
126CO	705C Cobalt HSS Drills
126-MT	Empty Case

## **20 Piece Metal Cased Sets**



Micro Drills - Wire Gauge 61 thru 80

EDP No.	Description
120C	705 Black HSS Drills
120-MT	Empty Case

# CHAMPION Drill Sets



## **29 Piece Metal Cased Sets**



1/16 thru 1/2 x 64ths

17 TO UITU 172 X O TUIO	
EDP No.	Description
29C	405 Bright HSS Drills
129C	705 Black HSS Drills
129C0	705C Cobalt HSS Drills
129LH	705LH Left Hand Drills
129C-SP	705SP Split Point Drills
129SM	1705 Screw Machine Drills
129-XG0	XGO BlackGold Drills
129C-XL5	XL5 Brute Platinum Drills
129-XL28	XL28 Brute Mechanics Drills
P29C	US5 Black HSS Drills
P29C-3/8	US5 & 738 3/8" Shank Drills
P29HD	USHD Black HSS Drills
129-MT	Empty Case

## **29 Piece Twister Sets**



29 Piece drill sets in durable plastic cases. Includes 1/16 thru 1/2 x 64ths.

Water resistant for use in damp environments.

## 60 Piece Metal Cased Sets



#1 thru #60

EDP No.	Description
160C	705 Black HSS Drills
160CO	705C Cobalt HSS Drills
160C-SP	705SP Split Point Drills
160C-XL5	XL5 Brute Platinum Drills
160SM	1705 Screw Machine Drills
160-MT	Empty Case

# EDP No. TWISTER-XL5 XL5 Brute Platinum Drills TWISTER-XL28 XL28 Brute Mechanics Drills TWISTER-XG0 XG0 BlackGold Drills TWISTER-705C 705C Cobalt Drills TWISTER-XG38 XG38 BlackGold 3/8 Shank Drills TWISTER-XM28-29 XM28 Mechanics Length Drills

## **Metric Drill Sets**



EDP No.	Description
M25C	708 1-13mm X .5mm
M25-XL8	XL8 1-13mm X .5mm
M25-MT	Empty Case

## 115 Piece Metal Cased Sets



1/16 thru 1/2 X 64ths, #1 thru #60, A thru Z

EDP No.	Description
SS150C	705 Black HSS Drills
SS150C0	705C Cobalt HSS Drills
SS150-SP	705SP Split Point Drills
SS150-XL5	XL5 Brute Platinum Drills
SS150-MT	Empty Case



Silver & Deming Drill Sets Taper Shank Drill Sets Left Hand Drill & Screw Extractor Set



## 8 Piece Silver & Deming 1/2" Shank Drill Sets



EDP No.	Description
712-8P	712 HSS Drills
712CO-8P	712CO Cobalt Drills
XL12-8P	XL12 Brute Platinum Drills
XG12-8P	XG12 BlackGold Drills
US12-8P	US12 HSS Drills
712-8P-MT	Empty Case

## 8 Piece Silver & Deming 1/2" Shank Drill Sets



9/16 thru 1 x 16ths in metal cases

EDP No.	Description
712-8C	712 HSS Drills
XL12-8C	XL12 Brute Platinum Drills
US12-8C	US12 HSS Drills
712-8-MT	Empty Case

## 33 Piece Silver & Deming 1/2" Shank Drill Sets



33/64 thru 1 x 64ths (includes 1/2" jobber drill)

EDP No.	Description
712-33	712 HSS Drills
XL12-33	XL12 Brute Platinum Drills
712-33-MT	Empty Case

## **LH Drill & Screw Extractor Sets**



EDP No.	Description
X1-XL5LH	XL5LH Drills 5/64, 7/64, 5/32, 1/4, 19/64 and screw extractors #1-5
X1-705LH	705LH Drills 5/64, 7/64, 5/32, 1/4, 19/64 and screw extractors #1-5





# Screw Extractor Sets Tap & Drill Indexes Drill & Tap Sets



## **Screw Extractor Sets**



EDP No.	Description
X1-1-5	Spiral Flute Extractors #1 thru #5
X1-1-6	Spiral Flute Extractors #1 thru #6
X2-1-5	Straight Flute Extractors #1 thru #5
X2-1-6	Straight Flute Extractors #1 thru #6

## **36 Piece Tap & Drill Indexes**



## TD36 Series

36 Piece Combination NC/NF Sets Contain - Taps: 6-32 & 40, 8-32 & 36, 10-24, & 32, 12-24 & 28, 1/4-20 & 28, 5/16-18 & 24, 3/8-16 & 24, 7/16-14 & 20, 1/2-13 & 20. Drills: #36, #29, #25, #16, #7, F, 5/16, U, 27/64, #33, #29, #21, #15, #3, I, Q, 25/64, 29/64.

EDP No.	Description
TD36-XL	XL5 Drills / XL22 NC & NF Taps
TD36	705 Drills / 308 NC & NF Taps
TD36-MT	36 Piece Empty Case Only

## 18 Piece Tap & Drill Indexes



## **TD18** Series

18 Piece NC Sets Contain - Taps: 6-32, 8-32, 10-24, 10-32, 1/4-20, 5/16-18, 3/8-16, 7/16-14, 1/2-13. Drills: #36, #29, #25, #21, #7, F, 5/16, U, 27/64.

## **TD18NF** Series

18 Piece NF Sets Contain - Taps: 6-40, 8-36, 10-32, 12-28, 1/4-28, 5/16-24, 3/8-24, 7/16-20, 1/2-20. Drills: #33, #29, #21, #15, #3, I, Q, 25/64, 29/64.

EDP No.	Description
TD18-XL	XL5 Drills / XL22 NC Taps
TD18NF-XL	XL5 Drills / XL22 NF Taps
TD18	705 Drills / 308 NC Taps
TD18-XG0	XGO Drills /308 NC Taps
TD18-NF	705 Drills /308 NF Taps
TD18B-MT	18 Piece Empty Case Only
TD18NF-MT	18 Piece NF Empty Case Only



## **TD18M** Series

18 Piece Metric Sets Contain - Taps: 2.5x.45, 3.0x.50, 3.5x.60, 4.0x.70, 5.0x.80, 6.0x1.0, 8.0x1.25, 10x1.50, 12.0x1.75 Drills: #46, #39, #32, #30, #19, #8, H, Q, 13/32.

EDP No.	Description
TD18M	705 Drills / 308M Metric Taps
TD18M-XL22M	XL8 Drills / XL22M Metric Taps
TD18M-MT	18 Piece Metric Case Only



## **DT22HEX** Series

Hex shank, 135° split point, black & gold surface treatment - can be used in QCD (Quick change driver)

EDP No.	Description
DT22HEX-SET-MET6	6 Piece - M4x.7, M5x.8, M6x1, M8x1.25, M10x1.5, M12x1.75
DT22HEX-SET-MS5	5 Piece - 6-32, 8-32, 10-24, 10-32, 12-24
DT22HEX-SET-NC5	5 Piece - 1/4-20, 5/16-18, 3/8-1 7/16-14, 1/2-13
DT22HEX-SET10	10 Piece - 6-32, 8-32, 10-24, 10-32, 12-24, 1/4-20, 5/16-18, 3/8-16, 7/16-14, 1/2-13
DT22HEX-SET-NF5	5 Piece - 1/4-28, 5/16-24, 3/8-24, 7/16-20, 1/2-20



## **Tap & Die Sets**



## **Tap & Die Sets in Hardwood Boxes**



## **S32** Series Tap & Die Sets 1/4 - 1"

Champion 32 piece tap & die sets contain the following:

1/8 NPT pipe tap; plug taps / round dies: 1/4-20, 5/16-18,

3/8-16, 7/16-14, 1/2-13, 5/8-11, 3/4-10, 7/8-9, 1-8. Accessories: 3305 1". 1-1/2 & 2 hex adaptors for round dies. 3291 1, 1-1/2 & 2 round die stocks, 3002-2 "T"-handle, 3001-7 bar handle tap wrench and screwdriver.

EDP No.	Description
S32-LTD	308 HS taps & 327 carbon dies



## **S40** Series Tap & Die Sets #4 - 1/2"

Champion 40 piece tap & die sets contain the following:

1/8 NPT pipe tap; plug taps / round dies: 4-40, 6-32, 8-32, 10-24, 12-24, 1/4-20, 1/4-28, 5/16-18, 5/16-24, 3/8-16, 3/8-24, 7/16-14, 7/16-20, 1/2-13, and 1/2-20. Accessories: 3305-1 hex adaptor for round dies, 3002-1 "T" handle, 3002-1 die stock and screwdriver. Weight: 13lbs.

Dimensions: 18"L x 7-1/2" x 1-1/2"H

EDP No.	Description
S40-LTD	308 HS taps & 327 carbon dies

## S40 Series Metric Tap & Die Sets 2.5 - 12mm

S32M-LTD 32 piece metric tap & die sets contain the following: 324-1/8 NPT pipe tap: plug taps/round dies: 6.0x1.0, 7.0x1.0, 8.0x1.25, 10.0x1.5, 12.0x1.75, 14x2.0, 16x2.0, 20x2.5, 22x2.5, 24x3.0.

S32 Series Metric Tap & Die Sets 6 - 24mm

Accessories: 3305 1, 1-1/2 & 2 hex adaptors for round dies, 3002-2 "T" handle tap wrench, 3291 1, 1-1/2 & 2 round die stocks, 3001-7 bar handle tap wrench and screwdriver.

Weight: 13lbs.

Dimensions: 25-1/2"L x 11-3/4" x 2"H

EDP No.	Description
S32M-LTD	308M HS taps & 327M carbon dies

S40M-LTD 40 piece metric tap & die sets contain the following: 324-1/8 NPT pipe tap: plug taps/round dies: 2.50x.45, 3.0x.50, 3.5x.60, 4.0x.70, 5.0x.80, 5.5x.90, 6.0x.75, 6.0x1.0, 7.0x.75, 7.0x1.0, 8.0x1.0, 8.0x1.25, 10.0x1.25, 10.0x1.5, 12.0x1.25, 12.0x1.75.

Accessories: 3305-1 hex adaptor for round dies, 3002-1

Accessories: 3305-1 hex adaptor for round dies, 3002-1 "T" handle tap wrench, 3291-1 round die stock, 3001-15 bar handle tap wrench and screwdriver.

Weight: 23 lbs.

Dimensions: 18"L x 7-1/2" x 1-1/2"H

EDP No.	Description
S40M-LTD	308M HS taps & 327M carbon dies



## **\$51** Series Tap & Die Sets 1/4 - 1"

Champion 51 piece tap & die sets contain the following:

1/8 NPT pipe tap; taps/dies: 1/4-20, 1/4-28, 5/16-24, 3/8-16, 3/8-24, 7/16-14, 7/16-20, 1/2-13, 1/2-20, 9/16-12, 9/16-18, 5/8-11, 5/8-18, 3/4-10, 3/4-16, 7/8-9, 7/8-14, 1-8, 1-14.

Accessories: 3305-1, 1-1/2 & 2 hex adaptor for round dies, 3002-2 "T" handle, 3291-1, 1-1/2 & 2 die stocks, 3001-7 bar handle tap wrench and screwdriver. Weight: 34lbs.

Dimensions: 28-1/2"L x 14-1/2"D x 2-1/2"H

EDP No.	Description
S51-LTD	308 HS taps & 327 carbon dies

Note: Plug style taps supplied as standard in all sets.



# Tap & Die Sets Tap Kits Die Sets



## **Tap & Die Sets**



EDP No.	Description
CS40P	302 taps & CS30 dies

302 plug taps / CS30 hex dies: 4-40, 6-32, 8-32, 10-24, 10-32, 12-24, 1/4-20, 1/4-28, 5/16-18, 5/16-24, 3/8-16, 3/8-24, 7/16-14, 7/16-20, 1/2-13, 1/2-20, 1/8-27 NPT pipe

tap and die.

Accessories: die stock, 2 tap wrenches, screw pitch gauge and screwdriver in molded plastic case.



EDP No.	Description
CS60P	302 taps & CS30 dies

302 plug tap / CS30 hex die: 6-32, 8-32, 10-24, 10-32, 12-24, 1/4-20, 1/4-28, 5/16-18, 5/16-24, 3/8-16, 3/8-24, 7/16-14, 7/16-20, 1/2-13, 1/2-20, 9/16-12, 9/16-11, 5/8-11, 5/8-18, 3/4-10, 3/4-16: X1#1 thru #5 screw extractors; 304-1/8-27 NPT, 304-1/4-18NPT pipe taps; CS30- 1/8-27NPT, CS30-1/4-18NPT pipe die. Accessories: 2001-6 (1/2-3/4) bar tap wrenches; 3292x1, 3292x1-7/16 die stocks; 2002-1 (#4-1/4) T-handle tap wrench; screw pitch gauge; screwdriver.

## **Tap Kits in Metal / Plastic Cases**



Conveniently organizes the most popular high speed taps in a durable steel or plastic cases which fits any toolbox. The tap kit isolates each tap, which prevents chipping.

EDP No.	Description
321-10C	10 Piece 321 1/4 -1/2
308-19C	19 Piece 308 #0 - #12
TK10-MT	10 Piece tap empty metal case
TK19-MT	19 Piece tap empty metal case
XL22-5P	5 Piece plastic Brute tap kit:
	10-24, 10-32, 12-24 (2), 1/4-20



EDP No.	Description
CS40MP	302M taps & CS30M dies

Carbon taps and hex dies in metric sizes: 3x.5, 3x.6, 4x.7, 4x.75, 5x.8, 5x.9, 6x1.0, 7x1.0, 8x1.25, 9x1.0, 9x1.25, 10x1.25, 10x1.5, 11x1.5, 12x1.5, 12x1.75; 1/8-28BSP pipe tap, 1/8-28BSP pipe die. Accessories: die stocks, tap wrenches,metric screw pitch gauge and screwdriver.



EDP No.	Description
CS107P	302 taps & CS30 dies 302M taps & CS30M dies

Contains all the items listed in CS60P plus 1 each: 302M plug tap / CS30M hex die: 3x.6, 4x.7, 4x.75, 5x.8, 5x.9, 6x1.0, 7x1.0, 8x1.25, 9x1.0, 9x1.25, 10x1.25, 10x1.5, 11x1.5, 12x1.5, 14x1.25, 14x2.0, 16x1.5, 16x2.0, 18x1.5, 18x2.5; 304-1/8-28BSP, 304-1/4-19BSP pipe taps; CS30-1/8-28BSP, CS30-1/8-19BSP pipe die. Accessories: metric screw pitch gauge.



Step Drill Sets
Bur Kits
Reamer Sets
Sheet Metal Cutter Sets



## **Multi Step Drill Sets**



EDP No.	Description
MSD-SET	1 Piece each MSD - 1/2x1/8, 1/2x3/16, 3/4x1/4

## **Hex Shank Multi Step Drill Sets**



EDP No.	Description
MSD-HEX-SET	1 Piece each MSD-HEX-1, MSD-HEX-3, MSD-HEX-4 and QCD
ELEC-KIT	1 Pc. ea MSD-HEX-13, CT3-7/8, CT3-1-1/8, CT3-1-3/8 and QCD

## **Carbide Bur Kits**



EDP No.	Description
ВК8Р	Industrial Series 8 Piece Bur Kit in Plastic Case: SA5, SC3, SC5, SD5, SF3, SF5, SG3, SL4
BK8P-RE	Automotive Series 8 Piece Bur Kit in Plastic Case: SA3, SA5, SC1, SC3, SD1, SD3, SF3, SF5
US-BK8P	Contractor Series 8 Piece Bur Kit in Plastic Case: USA5, USC3, USC5, USD5, USF3, USF5, USG3, USL4
BK8P-1	Industrial Series 8 Piece 1/4" Bur Kit in Plastic Case
BK8P-3	Industrial Series 8 Piece 3/8" Bur Kit in Plastic Case
BK8P-5	Industrial Series 8 Piece 1/2" Bur Kit in Plastic Case

## **SA80 Reamer Set**



EDP No.	Description
SA80-SET	3 Piece SA80:1/2, 5/8 & 3/4
SA80P-SET4	4 Piece SA80: 3/8, 1/2, 5/8 & 3/4

## **Sheet Metal Cutter Sets**



EDP No.	Description
SMC-SET-1	13 Piece set contains SMC sizes 1/4, 5/16, 3/8, 1/2, 9/16, 5/8 & 3/4, arbor, pilot, hex key, small & large washer and center punch
SMC-SET-2	12 Piece set contains SMC sizes 7/8, 1, 1-1/8, 1-1/4, 1-3/8 & 1-1/2, arbor, pilot, 1 hex washer, 1 center punch and 2 hex keys.



## Carbide Tipped Hole Cutter Sets



## **CT7 Plumbers Set**



EDP No.	Description
CT7P-PLUMBER-1	6 Piece Plumber Set: 3/4, 7/8, 1-1/8, 1-1/2, 1-3/4, 2-1/4 in plastic case
CT7P-PLUMBER-2	12 Piece Plumber Set: 3/4, 7/8, 1-1/8, 1-1/2, 1-3/4, 2-1/4, 2-9/16, 3, 3-1/2, 4, 4-1/4, 4-1/2 in plastic case

## **CT5 Hole Cutter Set**



EDP No.	Description
CT5P-SET-A	3 Piece Set: 7/8, 1-1/8, 1-3/8, pilot & spring in plastic case
CT5P-SET-B	6 Piece Set: 7/8, 1-1/8, 1-3/8, 1-3/4, 2, 2-1/2, pilot & spring in plastic case
CT5P-SET-1	5 Piece Electrical Conduit Set: 7/8, 1-1/8, 1-3/8, 1-3/4 and 2 in plastic case
CT5P-CONDUIT-1	7 Piece Electrical Conduit Set: 7/8, 1-1/8, 1-7/32, 1-3/8, 1-3/4, 2. 2-1/2 in plastic case

## **CT5 Master Electrician Set**



EDP No.	Description
CT5P-ELECTRICAL-1	10 Piece Master Electrical Set: 7/8, 1-1/8, 1-3/8, 1-3/4, 2, 2-1/2, 3, 3-5/8, 4-1/8 and 4-1/2 in plastic case

## CT7 Master Electrical and Mechanical Sets



EDP No.	Description
CT7P-MECHANICAL-1	12 Piece Master Mechanical Set: 5/8, 3/4, 7/8, 1,1-1/8, 1-1/4, 1-3/8, 1-1/2, 1-3/4, 2, 2-1/2 and 3 in plastic case
CT7P-ELECTRICAL-1	10 Piece Master Electrical Set: 7/8, 1-1/8, 1-3/8, 1-3/4, 2, 2-1/2, 3, 3-5/8, 4-1/8, 4-1/2 in plastic case

## **CT7 Hole Cutter Set**



EDP No.	Description
CT7P-SET-4	5 Piece General Maintenance Set: 5/8, 3/4, 7/8, 1 and 1-1/8 in plastic case
CT7P-SET-5	5 Piece Bolt Clearance Set: 9/16, 11/16, 13/16, 15/16 and 1-1/16 in plastic case
CT7P-SET-6	5 Piece Electrical Conduit Set: 7/8, 1-1/8, 1-3/8, 1-3/4 and 2 in plastic case



# Countersink Sets Annular Cutter Sets SDS Plus Bit Sets



## **Zero Flute Countersink Sets**



EDP No.	Description
CSK-SET-1	82° CSK5S, CSK6S, CSK8S, CSK10S, CSK8-1, CSK10S-1, CSK12-1, CSK14-1, CSK16-1, Pilots w/basic diameters
CSK-SET-5	CSK5S, CSK6S, CSK8S, CSK10S, CSK18
CSK-SH-SET	CSK-3SH, CSK-8SH, CSK-18SH

## **6 Piece Annular Cutter Sets**



Includes 9/16, 11/16, 13/16, 15/16, 1-1/16 & Pilot Pin

EDP No.	Description
XL100-SET	1 inch depth of cut
XL200-SET	2 inch depth of cut

## **3 Piece Annular Cutter Sets**



Includes 13/16, 15/16, 1-1/16 & CT150P Pilot Pin

EDP No.	Description
CT150-SET	Carbide Tipped. 1-3/8 inch depth of cut

## **Multi-Purpose Bit Sets**



EDP No.	Description
CM-MPB-SET5	5 Piece: 1/8x6, 5/32x6, 3/16x6, 1/4x6, 5/16x6
CM-MPB-SET7	7 Piece: 1/8x6, 5/32x6, 3/16x6, 1/4x6, 5/16x6, 3/8x6, 1/2x6

## **SDS Plus Bit Sets**



EDP No.	Description
CM95X-SET5	CM95X - 3/16, 1/4, 5/16, 3/8, 1/2
CM95-SET5	CM95 - 3/16, 1/4, 5/16, 3/8, 1/2



## Wood Boring Set Drill Displays and Dispensers



## **Wood Boring Bit Set**



EDP No.	Description
8001-SET	3/8, 1/2, 5/8, 3/4, 7/8 and 1 flat wood bits.

## **Brute Platinum Drill Dispensers**



EDP No.	Description
D1-XL5	264 Piece Fractional Drills
D4-XL5	1242 Pc. Fractional, Wire & Letter
D1-XL8	1.0 mm - 13.0 mm Metric Drills
D1-XL5-LTD	125 Piece Fractional XL5 Drills
D1-XL28	264 Piece Fractional Brute Dispenser 1/16 to 1/2 Mechanics Length
D1-XL28-LTD	125 Piece Fractional X28 Drills
D1-XL8-LTD	106 Piece Metric XL8 Drills

## **Drill Displays**



One package of each size 1/16 thru 1/2 x 64ths

EDP No.	Description
DIS-705	705 Black HSS Drills
DIS-705C	705C Cobalt HSS Drills
DIS-705SP	705SP Split Point Drills
DIS-700T	700T TiN Coated Drills
DIS-XL28	XL28 Brute Mechanics Drills
DIS-XL5	XL5 Brute Platinum Drills
DIS-XG0	XGO BlackGold Drills
DIS-US5	US5 Black HSS Drills
DIS-MT	Countertop Empty Drill Display

## **Empty Metric Drill Dispensers**



EDP No.	Description
DM1	Dispenser for 1 - 13mm x 0.5mm
DM2	Dispenser for 1 - 6.9mm x 0.1mm

## **Empty Drill Dispensers**

EDP No.	Description
D1	3 Drawer for Fractional Drills 1/16 thru 1/2 x 64ths
D2	4 Drawer for Wire Gauge Drills #1 thru #60
D3	3 Drawer for Letter Size Drills A thru Z
D4	4 Drawer for Fractional Wire Gauge and Letter Drills

## **Empty Tap Dispensers**

EDP No.	Description
TDC-1	3 Drawer for Fractional Taps 1/4 thru 1
TDC-2	5 Drawer for Machine Screw Taps #2 thru #12
DIS-TD-MT	Tap and die dispenser





# **Technical Tips / Drills**

- 1. The most common mistake when drilling is to over-speed and under feed the tool. This will generate excess heat at the cutting edge, prematurely dulling the drill. Brute drills are designed to be fed heavily. If speed is increased an increase to feed is also appropriate. This will ensure that a "healthy" chip is being formed, and you will achieve good drilling results.
- 2. The workpiece must be held rigid and the machine spindle should have no play.
- 3. The chuck in which a straight shank drill is held must be good quality. If the drill slips in the chuck and the feed is automatic, breakage of

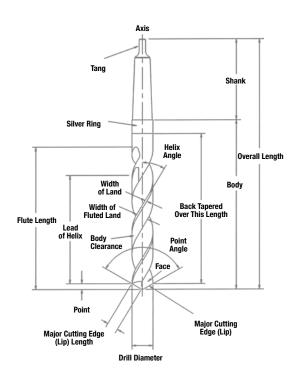
the drill may occur.

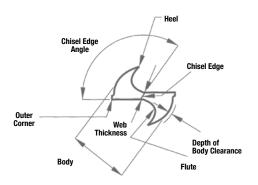
- 4. Use recommended lubricants to enhance the life of the drill and ensure that the lubricant always reaches the drill point.
- 5. Do not allow the flutes of a drill to become choked with chips, especially in the holes. When drilling deeper than 4 x diameter, withdrawal of the drill to clear chips may be required.
- 6. When the drill is reground ensure that all wear is removed and check that the correct point geometry is produced. Always keep drills sharp; frequent regrinding is good economy.

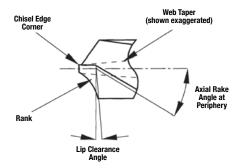
When drilling a particular material at a given speed and feed, the drill's performance is governed by its quality and the following other important factors:

- MATERIAL BEING DRILLED
- DEPTH OF HOLE
- THROUGH OR BLIND HOLE
- COOLANT USED Drill Nomenclature


- CONDITION OF THE MACHINE
- MACHINE POWER CAPACITY
- CHOICE OF TOOL HOLDING
- STABILITY OF WORK HOLD
- HORIZONTAL OR VERTICAL DRILLING
- STATIONARY OR REVOLVING DRILL
- CHIP CONTROL











## **Trouble Shooting / Drills**

- 1. OUTER CORNERS BREAK DOWN.
  - Cutting Speed too high / Hard spots in material / No cutting fluid at drill point / Flutes clogged with chips / Drill was used to enlarge an existing hole - Reamer should be used to enlarge holes.
- 2. CUTTING LIPS CHIPPED

Too much feed / Lip relief too great / Drill was used to enlarge an existing hole - Reamer should be used to enlarge holes.

- 3. CHECKS OR CRACKS IN CUTTING LIPS
  - Overheated or too quickly cooled while sharpening or drilling.
- 4. MARGIN CHIPS
  - Oversize jig bushing
- 5. DRILL BREAKS

Point improperly ground / Feed too heavy / Spring or back lash in drill press, fixture or work / Drill is dull / Flutes clogged with chips.

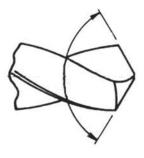
- - Imperfect fit between taper shank and socket caused by dirt or chips, or burred or badly worn sockets.
- 7. DRILL BREAKS WHEN DRILLING BRASS OR WOOD
  - Flutes clogged with chips / Improper type of drill
- **8. DRILL SPLITS UP CENTER** 
  - Lip relief too small / Too much feed
- 9. DRILL WILL NOT ENTER WORK
  - Drill is dull / Lip relief is too small / Too heavy a web
- 10. HOLE ROUGH

Point improperly ground or dull / No cutting compound at drill point / Improper cutting fluid / Feed too great / Fixture not rigid

- 11. HOLE OVERSIZE
- Unequal angle or length of the cutting edges or both / Loose spindle
- 12. CHIP SHAPE CHANGES WHEN DRILLING
  - Drill becomes dull or cutting lips chipped
- 13. LARGE CHIP COMING OUT OF ONE FLUTE, SMALL CHIP OUT OF THE OTHER

Point incorrectly ground, one lip is doing all the cutting

# **Drill Tip Geometry**




118° Conventional Point

- General use
- Not self centering
- For stationary drills
- Performs better in softer materials than hard metal




135° Conventional Point

- Self centering (won't walk)
- For portable drills
- For harder materials
- Requires less force than 118°



Materia	1	C	Carbon Stee	el	A	lloyed Stee	ls		l Drop Forg leat Treate	_	G	rey Cast Ir	on
Level		Low	Medium	High							Soft	Medium	Hard
Hardnes	s Brinell	85-125	125-175	175-225	<200	200-300	>300	330-370	200-300	>420	85-125	125-175	175-22
Hardnes	s RC	-	1-9	9-22	<16	16-39	>39	35-40	40-44	>44	-	1-9	9-22
SFM		80-95	70-85	45-65	60-90	40-70	20-30	30-40	20-30	10-20	80-95	70-85	45-65
Product	Categori	es - Best /	/ Better / G	iood Suita	bility								
BRUTE	Best	XL5	XL5	XL5	XL5	XL5	XL5	XL5	XL5	XL5	XL5	XL5	XL5
	Better					•			•				
	Good					•			•			•	
SCREW	Best	1705	1705	1705C	1705	1705C	1705C	1705	1705C	1705C	1705	1705C	17050
MACHINE	Better		•	1705		1705			0 0 0 0 0 0			1705	1705
	Good			2905		2905						2905	2905
JOBBER	Best	700T	700T	700T	700T	700T	705C	705C	705C	705C	700T	700T	700T
	Better	XGO	XGO	705SP	XGO	705SP			· · · · · · · · · · · · · · · · · · ·		XGO	705SP	705SF
	Good	US5	US5	705P	US5	705P					US5	705P	705P
JOBBER	Best	708	708	708	708	708					708	XL8	XL8
(METRIC)	Better	XL8	XL8	XL8	XL8	XL8			· · · · · · · · · · · · · · · · · · ·		XL8	708	708
	Good				• • • • • • • • • •		XL8	XL8	XL8	XL8			
JOBBER	Best	705LH	705LH	XL5LH	705LH	XL5LH					705LH	XL5LH	XL5LH
(LEFTHAND)	Better	XL5LH	XL5LH	705LH	XL5LH	705LH	XL5LH	XL5LH	XL5LH	XL5LH	XL5LH	705LH	705LH
	Good						705LH	705LH	705LH	705LH	• • • • • • • • • • • • • • • • • • • •		
MECHANICS	Best	XL28	XL28	XM28	XM28	XM28					XL28	XM28	XM28
	Better				• • • • • • • • • • •	· · · · · · · · · · · · · · · · · · ·	XL28	XL28	XL28	XL28	• • • • • • • • • • • • • • • • • • • •		
	Good						XM28	XM28	XM28	XM28			
3/8 SHANK	Best	XG38	XG38	XL38	XG38	XL38					XG38	XL38	XL38
	Better	738	738	XG38	738	XG38	738	XL38	XL38	XL38	738	XG38	XG38
	Good	• • • • • • • • • • • •		738		738	XG38	XG38	XG38	XG38		738	738
S & D	Best	XL12	XL12	712C0	XL12	712C0	71200	71200	712CO	712C0	XL12	71200	712C0
	Better	XG12	XG12	XG12	XG12	XG12	XG12	XG12	XG12	XG12	XG12	XG12	XG12
	Good	712	712	US12	712	US12	712	712	712	712	712	US12	US12
TAPER -	Best	704	704	704	704	704	704	704	704	704	704	704	704
LENGTH	Better										• • • • • • • • • • •	:	
	Good							<b>†</b> · · · · · · · · · · · · · · · · · · ·				:	





Material			Titanium		St	ainless St	eel	Sto	eel		Steel	
Level		T175A	Ti150A-RS120	140A-RC- 130B &Ti 6AL 4V	300	400	Matenistic 416, 420, 416 PlusK,400F, 416SE 440F	Heat Resisting	Nimonic Alloys	Manganese	Spring Steels	Arm
Hardnes Hardnes		330-440 33-46	300-440 33-46	300-440 33-46	120-220 1-16	200-300 16-33	135 thru 450 1 thru 47	175-225 9-21	200-300 16-33	125-220 1-21	402 43	20 1
SFM		50-60	40-50	30-40	20-40	40-70	20 thru 50	10-25	10-20	10-12	15-30	3
Product	Categorio	es - Best	/ Better / G	ood Suita	bility							
BRUTE	Best	XL5	XL5	XL5	XL5	XL5	XL5	XL5	XL5	XL5	XL5	Х
	Better						•					
	Good											
SCREW	Best	1705C	1705C	1705C	1705C	1705C	1705C	1705C	1705C	1705C	1705C	17
MACHINE	Better									1705		
	Good									2905		
JOBBER	Best	705C	705C	705C	705C	705C	705C	705C	705C	700T	705C	70
	Better									705SP		
	Good									705P		
JOBBER	Best									XL8		
(METRIC)	Better									708		
	Good	XL8	XL8	XL8	XL8	XL8	XL8	XL8	XL8		XL8	Х
JOBBER	Best						:	XL5	XL5	XL5LH		:
(LEFTHAND)	Better	XL5LH	XL5LH	XL5LH	XL5LH	XL5LH	XL5LH			705LH	XL5LH	XL
	Good	705LH	705LH	705LH	705LH	705LH	705LH				705LH	70
MECHANICS	Best									XM28		:
	Better	XL28	XL28	XL28	XL28	XL28	XL28	XL28	XL28		XL28	ΧI
	Good	XM28	XM28	XM28	XM28	XM28	XM28	XM28	XM28		XM28	XI
3/8 SHANK	Best									XL38		
	Better	XL38	XL38	XL38	XL38	XL38	XL38	XL38	XM38	XG38	XL38	ΧI
	Good	XG38	XG38	XG38	XG38	XG38	XG38	XL38	XM38	738	XG38	X
S & D	Best	71200	71200	71200	712CO	71200	712C0	71200	712CO	XL12	71200	71
	Better	XG12	XG12	XG12	XG12	XG12	XG12	XG12	XG12	XG12	XG12	X(
	Good	712	712	712	712	712	712	712	712	712	712	7
TAPER -	Best	704	704	704	704	704	704	704	704	704	704	7
LENGTH	Better					- · · · · · · · · · · · · · · · · · · ·						
	Good		:				:			1		:



Drill Size	Decimal Equiv.	Drill Size	Decimal Equiv.	Drill Size	Decimal Equiv.	Drill Size	Decimal Equ
80	.0135	36	.1065	D	.2460	13.5mm	.5315
79	.0145	7/64"	.1094	1/4" E	.2500	35/64"	.5469
1/64"	.0156	35	.1100	6.5mm	.2559	14.0mm	.5512
78	.0160	34	.1100	F	.2570	9/16"	.5625
77	.0180	33	.1130	G	.2610	14.5mm	.5709
.5mm	.0197	32	.1160	17/64"	.2656	37/64"	.5781
76	.0200	3.0mm	.1181	Н	.2660	15.0mm	.5906
75	.0210	31	.1200	11	.2720	19/32"	.5938
74	.0225	1/8"	.1250	7.0mm	.2756	39/64"	.6094
73	.2420	30	.1285	J	.2770	15.5mm	.6102
72	.0250	29	.1360	K	.2810	5/8"	.6250
71	.0260	3.5mm	.1378	9/32"	.2812	16.0mm	.6299
70	.0280	28	.1405	L	.2900	41/64"	.6406
69	.0292	9/64"	.1406	М	.2950	16.5mm	.6496
68	.0310	27	.1440	7.5mm	.2953	21/32"	.6562
1/32"	.0312	26	.1470	19/64"	.2969	17.0mm	.6693
67	.0320	25	.1495	N	.3020	43/64"	.6719
66	.0330	24	.1520	5/16"	.3125	11/16"	.6875
65	.0350	23	.1540	8.0mm	.3150	17.5mm	.6890
64	.0360	5/32"	.1562	0	.3160	45/64"	.7031
63	.0370	22	.1570	P	.3230	18.0mm	.7067
62	.0380	4.0mm	.1575	21/64"	.3281	23/32"	.7188
61	.0390	21	.1590	Q	.3320	18.5mm	.7283
1.0mm	.0394	20	.1510	8.5mm	.3346	47/64"	.7344
60	.0400	19	.1660	R	.3390	19.0mm	.7480
59	.0410	18	.1695	11/32"	.3438	3/4"	.7500
58	.0420	11/64"	.1719	s	.3480	49/64"	.7656
57	.0430	17	.1730	9.0mm	.3543	19.5mm	.7677
56	.0465	16	.1770	Τ	.3580	25/32"	.7812
3/64"	.0469	4.5mm	.1772	23/64"	.3594	20.0mm	.7874
55	.0520	15	.1800	U	.3680	51/64"	.7969
54	.0560	14	.1820	9.5mm	.3740	20.5mm	.8071
1.5mm	.0591	13	.1850	3/8"	.3750	13/16"	.8125
53	.0595	3/16"	.1875	l v	.3770	21.0mm	.8268
1/16"	.0625	12	.1890	W	.3860	53/64"	.8281
52	.0635	11	.1910	25/64"	.3906	27/32"	.8438
51	.0670	10	.1935	10.0mm	.3937	21.5mm	.8465
50	.0700	9	.1960	X	.3970	55/64"	.8594
49	.0730	5.0mm	.1969	Y	.4040	22.0mm	.8661
48	.0760	8	.1990	13/32"	.4062	7/8"	.8750
5/64"	.0781	7	.2010	Z	.4130	22.5mm	.8858
47	.0785	13/64"	.2031	10.5mm	.4134	57/64"	.8906
2.0mm	.0787	6	.2040	27/64"	.4219	23.0mm	.9055
46	.0810	5	.2055	11.0mm	.4331	29/32"	.9062
45	.0820	4	.2090	7/16"	.4375	59/64"	.9219
44	.0860	3	.2130	11.5mm	.4528	23.5mm	.9252
43	.0890	5.5mm	.2165	29/64"	.4531	15/16"	.9375
42	.0935	7/32"	.2188	15/32"	.4688	24.0mm	.9449
3/32"	.0938	2	.2210	12.0mm	.4724	61/64"	.9531
41	.0960	1	.2280	31/64"	.4844	24.5mm	.9646
40	.9890	Α	.2340	12.5mm	.4921	31/32"	.9688
2.5mm	.0984	15/64"	.2344	1/2"	.5000	25.0mm	.9843
39	.0995	6.0mm	.2362	13.0mm	.5118	63/64"	.9844



# TECHNICAL Taps



## **Technical Tips / Taps**

Taps are used to produce internal threads, from which two parts can then be fastened. Although this sounds simple, tapping is one of the most difficult machining operations. First, if chips clog up in the hole, the threads of both tap and work-piece can be damaged. Secondly, tapping presents lubrication problems, which can adversely affect tap life, chip removal, and hole size.

#### **Champion Tap**

#### **Brute XL22 Spiral Point Taps**



#### **321 Spiral Point Taps**



#### **Brute XL46 Spiral Flute Taps**



#### **DT22Hex Drill & Taps**



#### 3088 8-Thread Taps



#### 308 Hand Tans



#### **324/325 Pipe Taps**



#### **Description**

Also known as "gun taps", Brute spiral point taps have three cutting edges (and flutes) to shear and eject chips forward, ahead of the tap. They are recommended for most "thru-hole" tapping, by hand or machine tapping head, as they cut quickly and effectively dispose of chips

Available from 4-40 through %-16 in both National Coarse and National Fine pitch, they are ideal for threading stainless steel, tough alloys and carbon steels.

Available from 0-80 through ¾-16 in NC and NF, most Series 321 taps have 2 flutes. A popular tap for through-hole tapping in ferrous and non-ferrous materials, including carbon steels and aluminum.

Designed to tap "blind holes", these taps lift the chips from the hole in the same manner that twist drills pull chips out of the hole. Available from 6-32 through  $\frac{1}{2}$ -20 in plug and bottom style in NC and NF pitch.

Create the hole and thread in a single operation. Ideal for aluminum, steel, and alloys. Available from 6-32 through ½-20, and metric sizes from M4X.7 to M12X1.75. No center punching or drilling required. With a hex shank, they are ideal for both portable (including impact drivers) and fixed power tools (ex. RB32-VSR magnetic drill press). Industry applications include MRO, mechanical and electrical contractors.

Engineered for the fluid transmission equipment found extensively in oil fields. All sizes from 1-1/8" to 4" have 8 threads per inch. Available in taper, plug and bottom chamfers.

High-speed steel hand taps are available in taper, plug and bottom style, from 0-80 through 1-1/2-12, in both NC and NF pitch. Taper taps distribute the cutting across 7-10 threads of chamfer, and are often called "starting taps" because they are easy to start with. Bottom taps have 1-1-1/2 threads of chamfer, and are best for threading to the bottom of a blind hole. Plug taps are commonly used for both starting and finish tapping because they have 3-5 threads of chamfer.

Pipe taps are used to create threads inside of pipes, pipe fittings and tubes. Taper pipe taps (i.e. 324 series) have a NPT (American Standard Pipe thread) of ¾" taper/foot. Straight thread pipe taps (NPS) are used for tapping holes for low-pressure work of pipes or fittings when a sealer is used to secure the joint.

#### **Tap Tip**

Most tapping problems are either caused by misalignment or from choosing the wrong size drill prior to tapping. Drilling a hole which is too small will generate a high percentage of thread (i.e. 75% or higher), but will force the heavily tax the tap, causing breakage or shortened tool life. To minimize tapping problems and lengthen tool life, use the largest drill possible to produce a minor diameter that will result in the lowest percentage of full thread consistent with adequate strength. A minor diameter that provides a 55% to 65% thread is sufficient for most requirements.





# Technical Tips / Taps

#### **Spiral point taps**

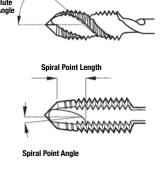
Spiral point taps have straight, shallow flutes and are often referred to as "gun" taps. The gun nose or spiral point is designed to drive the chips forward. The relatively shallow flutes ensure that the sectional strength is maximized. They also act to allow lubricant to reach the cutting edges. This type of tap is recommended for threading through holes and may be used in blind hole applications where there is sufficient space to accommodate the chips.

#### **General hints on Tapping**

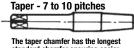
- 1. Select the correct design of tap for the component material and type of hole, i.e. through or blind.
- 2. Ensure the component is securely clamped, lateral movement may cause tap breakage or poor quality threads.
- 3. Size matters. For optimal performance it is important to use the right size drill before tapping. Please call 800-645-3957 to order a free Champion decimal equivalency card (DC-1) card.
- 4. Select the correct cutting speed.
- 5. Use appropriate cutting fluid for correct application.
- 6. In CNC applications ensure that the pitch value chosen for the program is correct. When using a tapping attachment, 95% to 97% of the pitch is recommended to allow the tap to generate its own pitch.
- 7. Where possible hold the tap in a good quality torque limiting tapping attachment, which ensures free axial movement of the tap and presents it squarely to the hole. It also protects the tap from breakage if accidentally "bottomed" in a blind hole.
- 8. Ensure smooth entry of the tap into the hole, as an uneven feed may cause "bell mouthing".

# Thread Length Thread Length Recess Shank Square Length Center (Male) Cutting Rake Land


## Spiral Tap Nomenclature



#### Tap Chamfers




The taper chamfer has the longest standard chamfer ensuring easier starting. It requires less tapping torque because of more working teeth.



The most common chamfer for use by hand or machine in through or blind holes. This chamfer is more efficient than a bottoming chamfer

#### Bottom- 1 to 2 pitches



For threading close to the bottom of blind holes, the bottoming chamfer is the least efficient chamfer available.



# TECHNICAL Taps



TROUBLE	PROBABLE CAUSES	REMEDY
Breakage	Hole too Small	Use to correct
	Tap Hitting Bottom	Consult Tap Drill Chart Correct adjustment
	Tup Intuing Bottom	Exercise more care
		Use positive reverse
		Drill hole taper
	Misalignment	Make correction
	Tapping too deep Dull tap	Use spiral point or serial taps Sharpen tap
	Cramped condition	Check tap holder and alignment
Chipping	Inadequate lubrication	Consult lubrication chart if lubrication engineer
	Hitting bottom of hole or chips	Check reversing stop
	packed in bottom of hole	Drill hole deeper
	Hard spots In work Loading	Check hole for work hardening Check lubrication / Use surface treated taps
	Louding	oncok labiloadon / osc sarrace treates taps
Torn or Rough Threads	Incorrect hook, relief, or chamfer	Grind correctly
	Inadequate lubrication	Increase flow - see that it is getting into the hole
	Dull tap Loading	Resharpen tap Use surface treated taps / check lubrication
	Loading	ose surface treated taps / check lubrication
Tapping Oversize or	Loose spindle or worn holders	Repair machine, tap holders or work holders
Bell-Mouth Holes	Misalignment	Correct condition
	Excessive thrust	Adjust pressure if air driven / use more care if manu
	Loading	Use surface treated taps
<b>Excessive Wear</b>	Inadequate lubrication	Check lubrication engineer
	Sand in cored holes	Clean hole before tapping
	Abrasive material	If Bakelite, etc : use oversize tap with surface treatn





Га	p:
	•

Tap Dri	II Sizes				
Tap Size	Tap Drill Size	Prob % of Thread	Tap Size	Tap Drill Size	Prob % of Thread
0-80	56 3/64	74 71	3/8-24	Q 8.5mm	75 70
1-64	54 53	81 59	7/16-14 7/16-20	U W	75 75
1-72	1.50mm 53	68 67	1/2-13	25/64" 27/64"	68 75
2-56 2-64	51 50 50	74 62 70	1/2-20	11.0mm 11.4mm 29/64"	64 74 67
3-48	49 48	56 78	9/16-12	15/32 31/64"	84 69
3-56	5/64" 46	70 69	9/16-18	1/2" 33/64"	82 60
4-40	45 44	56 5 74	/8-11	17/32 35/64"	76 63
4-48	43 2.35mm 42	65 72 61	5/8-18 11/16-11	9/16 37/64 19/32	82 60 75
5-40	39 38	71 65	11/16-16 3/4-10		75 81
5-44	38 37	72 63	3/14-16	21/32" 11/16"	69 72
6-32 6-40	36 7/64" 33	72 64 69	7/8-9	17.5mm 49/64" 25/32"	70 73 62
8-32	32 3.40mm	60 74	7/8-14	51/64" 13/16"	79 62
8-36	29 29	62 70	1-8	7/8" 57/64"	74 64
10-24	9/64" 3.70mm 25	60 76 69	1-12 1-14	29/32" 59/64" 59/64"	82 68 79
10-32	5/32" 21	75 68	1-1/8-7	15/16" 63/64"	62 73
12-24	11/64" 17	75 73	1-1/8-12		65 82
12-28 1/4-20	16 15 9	77 70 77	1-1/4-7	1-3/64" 1-3/32" 1-7/64"	67 81 73
	7 13/64"	70 66	1-1/4-12	1-1/8" 1-5/32"	64 81
1/4-28	3 5.50mm	70 67	1-3/8-6	1-11/64 1-13/64	67 81
5/16-18 5/16-24	F G 6.80mm	72 66 78	1-3/8-12	1-19/64" 1-9/32" 1-19/64	66 81 66
3/8-16	0.0011111 1 5/16"	70 74	1-1/2-6	1-11/32" 1-23/64"	69 62
	0	69	1-1/2-12	1-13/32" 1-27/64"	80 66

Tap Dri	II Sizes				
Tap Size	Tap Drill Size	Prob % of Thread	Tap Size	Tap Drill Size	Prob % of Thread
1.6x.35 1.8x.35 2.0x.4 2.2x.45 2.5x.45 3.0x2.5 3.5x6 4.0x.7 4.5x.75 5.0x.8 5.5x.9 6.0x.75 6.0x1.0 7.0x.75 7.0x1.0	1.25mm 1.45mm 1.60mm 52 1.75mm 2.05mm 46 2.50mm 40 2.90mm 33 3.30mm 30 4.20mm 19 4.60mm 14 5.30mm 4 5.00mm 9 6.30mm 15/64"	69 69 69 66 70 69 67 68 70 68 72 69 68 68 67 74 73 70 71 74 73 70 71 74 73 70 71 73	9.0x1.25 10x1.5 10x1.25 11x1.5 12x1.75 12x1.25 14x2.0 14x1.5 16x2.0 16x1.5 18x2.5 18x1.5 20x2.5 22x2.5 24x3.0 27x3.0	7.75mm 8.50mm 0 8.70mm 11/32" 9.50mm 3/8" 10.20mm Y 10.80mm 27/64" 12.00mm 15/32" 12.50mm 14.00mm 35/64" 14.50mm 17.50mm	73 71 75 73 71 70 71 74 71 67 72 76 71 72 76 71 72 76 71
8.0x1.25 8.0x1.0	6.70mm 17/64" 7.00mm J	74 71 69 66	30x3.5 33x3.5	15/16" 26.50mm 1-3/64 29.50mm	78 74 73 74
				1-11/64"	72

# **Pipe Tap Drill Sizes**

Tap Size	NPT Tap Drill	NPS Tap Drill
1/16-27	D	1/4"
1/8-27	Q	11/32"
1/4-18	7/16"	7/16"
3/8-18	9/16"	37/64"
1/2-14	45/64"	23/32"
3/4-14	29/32"	59/64"
1-11-1/2	1-9/64"	1-5/32"
1-1/4-11-1/2	1-31/64"	1-1/2
1-1/2-11-1/2	1-47/64	1-3/4
2-11-1/2	2-13/64"	2-7/32
2-1/2-8	2-5/8"	2-21/32"
1		





**Annular Cutters** 

# **Annular Cutter Material and Speed Recommendations**

Use the following table when using annular cutters in fixed machine tools.

330 the following table	c which using annular cutt	cio ili fixca ilia	Cillic tools.
Type of Material		Brinell Hardness	Cutting Speed (mm)
Aluminum	Wrought & Cast Die Cast 360.0, 380.0 383.0, 413.0 390.0, 392.0	*30-150 *40-125 *40-125 *40-125	500-1000 450-600 450-600 75-100
Brass & Bronze		-	300-600
Cast Iron	Soft Medium Chilled	120-150 160-220 230-300	75-125 50-100 30-50
Malleable Iron	Ferretic Pearlitic Temperature Martensite	110-160 160-220 200-320	100-130 75-100 30-60
Magnesium		*50-90	8
Nickel Alloys Monel Monel	200-230 400-404 K500, 502	80-170 115-240 150-330	60-80 35-50 20-40
Steel Resulphurized/Le Free Machining	eaded	-	105-130
Carbon Steel	10xx, 12xx, xx10, xx20	125-160	90110
Steel Alloys Soft Steel Alloys Medium Steel Alloys Hard		170-210 220-250 260-300 325-400	65-90 55-75 35-50 30-40
Tool Steel		210-2150	35-60
Forgings		-	40-50
Armor Plate		200-250 250-300	40-55 30-45
Stainless Steel Ferritic	430.405 430F	135-185	90-125
Stainless Steel Austenitic	Lower BHN Higher BHN	135-185 225-275	55-75 40-70
Stainless Steel Nitomic	c (Low Alloy)	275-325	25-35
Stainless Steel Matensitic	By Hardness Range 501 416/440F	135-185 185-240 275-325 375-425	70-125 45-110 35-55 30-55
Stainless Steel Precipi Hardening	tation By Hardness Range 17-4 PH	150-200 275-325 325-375	45-55 40-50 35-45

				Surf	ace Fee	t Per Mi	nute			
Cutting Dia. Inches.	51	102		204 Revolut	255 tions pe	306 r minut	357 e (RPM)	407	458	509
.7500	51	102	153	204	255	306	357	407	458	509
.8750	44	87	131	175	218	262	306	349	393	437
1.0000	38	76	115	153	191	229	267	306	344	382
1.1250	34	68	102	136	170	204	238	272	306	340
1.2500	31	61	92	122	153	183	214	244	275	306
1.3750	28	56	83	111	139	167	194	222	250	278
1.5000	25	51	76	102	127	153	178	204	229	255
1.6250	24	47	71	94	118	141	165	188	212	235
1.7500	22	44	65	87	109	131	153	175	196	218
1.8750	20	41	61	81	102	122	143	163	183	204
2.0000	19	38	57	76	95	115	134	153	172	191
2.1250	18	36	54	72	90	108	126	144	162	180
2.2500	17	34	51	68	85	102	119	136	153	170
2.3750	16	32	48	64	80	96	113	129	145	161
2.5000	15	31	46	61	76	92	107	122	138	153
2.6250	15	29	44	58	73	87	102	116	131	146
2.7500	14	28	42	56	69	83	97	111	125	139
2.8750	13	27	40	53	66	80	93	106	120	133
3.0000	13	25	38	51	64	76	89	102	115	127
3.1250	12	24	37	49	61	73	86	98	110	122
3.2500	12	24	35	47	59	71	82	94	106	118
3.3750	11	23	34	45	57	68	79	91	102	113
3.5000	11	22	33	44	55	64	76	87	98	109
3.6250	11	21	32	42	53	63	74	84	95	105
3.7500	10	20	31	41	51	61	71	81	92	102
3.8750	10	20	30	39	49	59	69	79	89	99
4.0000	10	19	29	38	48	57	67	76	86	95

#### **Arbor Preparation**

When using a drill press, ensure that a support system is in place for the arbor and that it is not worn out.

Surface Preparation

The material must be at least 3/8" thick. The machine's magnetic base must be clear of chips and debris and must be securely attached to a clean workpiece.

The magnet will be prevented from obtaining optimal holding power if it is used on an uneven surface or there is a large debris buildup. This may cause the drill to shift or lift during operation.

**Pipe / Convex Surface Drilling** 

Champion magnetic drill presses can be used to drill such surfaces, but you need a support system. Champion stocks the RB-Saddle for such circumstances.

**Machine Maintenance** 

For the best performance, always maintain your drill as instructed in your Champion machine operator's manual. Champion magnetic drill presses feature a slide/gibway system that requires periodic adjustments to maintain rigidity and optimal performance. Worn or damaged parts should be replaced to reduce the possibility of injury. Champion stocks a full range of replacement parts.







### **BruteLube Wax Material Data Sheet**

I. PRODUCT AND MANUFACTURER INFORMATION

**Product name BruteLube Multi-Purpose Cutting Wax** 

**Chemical name Synonyms** 

**CAS** number NE

Manufacturer **Champion Cutting Tool Corp.** 

10 Madison Avenue, Rockville Centre, NY 11570

**Emergency phone number** 516-536-8200 **Date of last revision** 7/9/03

II. HAZARDOUS INGREDIENTS

HAZARDOUS	CAS	%	OSHA	ACGIH	CHEMICAL AND/OR
COMPONENT	NUMBER	OPTIONAL	PEL	TLV	COMMON NAME(S)
MINERAL OIL	(CAS 64742-52-5)		350 PPM	350 PPM	

#### **III. PHYSICAL AND CHEMICAL CHARACTERISTICS**

Boiling point @ 760mm Hg >700 F Vapor pressure at 20°C <1 Vapor density (air = 1) ND

Solubility in water **NOT SOLUBLE** 

Appearance and odor **YELLOW OPAQUE SOLID** 

Specific gravity (H20 = 1.0)0.85 **Melting point** 172 F Evaporation rate (butyl acetate = 1) <1

#### IV. FIRE AND EXPLOSION HAZARD DATA

Combustible/Not combustible **NOT COMBUSTIBLE** Flammable/Not flammable **NOT FLAMMABLE** Pyrophoric/Not pyrophoric **NOT PYROPHORIC Explosive/Not explosive NOT EXPLOSIVE** Flash point (test method) >450 F

Flammable limits (in Air % by volume) NA NA NA

**FOAM OR DRY CHEMICAL Extinguishing media** Special fire-fighting procedures or equipment SAME AS FOR PETROLEUM PRODUCTS

NONE

Unusual fire and explosion hazards

V. REACTIVITY DATA

Material is stable/unstable **STABLE** 

**AVOID STRONG ACIDS OR BASES Conditions to avoid** Incompatibility (materials to avoid) **AVOID STRONG ACIDS OR BASES** Hazardous decomposition or by-products **NONE KNOWN** 

NE

Hazardous polymerization will/will not occur WILL NOT OCCUR

VI. HEALTH HAZARD DATA

Threshold limit value

Primary route(s) of entry

Known Hazards Under 29 CFR 1910.1200

Mutagenic (genetic defects) NONE NONE Reproductive Systemic NONE **Teratogenic (birth defects)** NONE







# BruteLube Fluid

## **BruteLube Fluid Material Sheet**

#### **IDENTIFICATION**

**Product Name: BruteLube** 

Chemical Family: Hydrocarbon Mixture CAS#: Not Applicable to this mixture

Manufacturer: Champion Cutting Tool Corp, 10 Madison Avenue, Rockville Centre, NY 11570 Tel: (516) 536-8200

Emergency Phone Number: (800) 424-9300 CHEMTREC (Transportation Emergencies)

#### **COMPOSITIONAL INFORMATION**

**Ingredients Exposure Limit** 

Severely Hydrotreated Naphthenic Distillate. ...... 5 mg/cubic meter (OSHA PEL 8 hour work day)
Paraflinic Distillate ...... 5 mg/cubic meter (OSHA PEL 8 hour work day)

10 mg/cubic meter (ACGIH TLV/STEL)

\*contains corrosion and stain inhibitor

#### PHYSICAL DATA

#### **ROUTE(S) OF EXPOSURE AND EFFECTS**

Eye Contact: Contact with the eye may cause moderate irritation. Skin Contact: Prolonged or repeated exposure may cause defatting of the skin resulting in moderate irritation. Inhalation: Excessive exposures at elevated temperatures may cause irritation to eyes, nose, mucous membranes and the respiratory system. Excessive exposures may also cause dizziness and other central nervous system effects.

Ingestion: This product has a low order of acute toxicity.

Pulmonary aspiration hazard if swallowed and vomiting occurs.

#### REACTIVITY

Reaction with water	Non-reactive
Hazardous Polymerization	Non-reactive
Stability	Stable
Incompatible Materials	
and reducing agents.	

Hazardous Decomposition Products ..... Carbon dioxide, carbon monoxide, hydrogen chloride and oxides of sulfur.

#### PROTECTION INFORMATION

Respiratory: Use with adequate ventilation. Ventilate as needed to comply with exposure limit. In event of vapor concentrations exceeding the time weighted exposure limit use a NIOSH approved cartridge respirator or gas mask.

Skin: Impervious gloves are optional.

Eyes: Splash proof chemical goggles or face shield is optional.

#### SPILL OR LEAK PROCEDURES

Prevent ignition, stop leak, ventilate area, contain spill by diking or impounding. Add sand, earth, or other suitable absorbent to spill area. Keep product out of sewers and waterways. Wear respiratory protection for large spill, leak or release. Dispose of according to local, state and federal regulations.

#### **FIRST AID PROCEDURES**

Eye Contact: Flush with water for 15 minutes. Obtain medical assistance if irritation persists.

Skin Contact: Wash with soap and water until no odor remains. Inhalation: Move person to fresh air. If not breathing, give artificial respiration and obtain medical assistance.

Ingestion: Do not induce vomiting. Do not give liquids. Obtain medical assistance. Small amounts entering the mouth should be rinsed out until no taste remains.

#### FIRE FIGHTING PROCEDURES & EXTINGUISHING MEDIA

Use foam, water spray (fog), dry chemical carbon dioxide or vaporizing liquid for this type of product depending on size or potential size of fire and circumstances related to the situation. Plan fire protection and response strategy through consultation with local fire protection authorities or appropriate specialists. Wear self contained breathing apparatus to protect against decomposition products.

The information and recommendations contained herein are, to the best of our knowledge and belief, accurate and reliable as of the date issued. We do not warrant or guarantee their accuracy or reliability, and shall not be liable for any loss or damage arising out of the use there of. The information and recommendations are offered for the user's consideration and examination, and it is the user's responsibility to satisfy itself that they are suitable and complete for its particular use.





# **Carbide Bur Application & Speed Recommendations**

A bur is a rotary cutting tool with a tungsten carbide head of various shapes to form, reduce, shape, smooth or clean pieces of metal. Burs are used in virtually every industry for mold and pattern making, die sinking, tool making, maintenance, weld removal & casting flash removal. They are used in automotive, aerospace, foundry, power station, ship building and engineering industries. Champion carries dozens of styles of

#### Selecting the Right Bur

Three factors to consider

- Shape of work piece being de-burred determines shape of bur chosen
- Area being de-burred determines size of bur needed
- Material being de-burred determines double-cut or non-ferrous flute style.

#### **Bur Styles Double Cut** Non-Ferrous **Long Series** Miniature

#### **Best Style of Bur for Non-Ferrous Materials**

Non-ferrous burs feature deeper single-cut flutes which shear non-ferrous materials (e.g. aluminum) into chips which are easily disposed of.

#### When to Use a Double Cut Bur

These burs have chisel type cutting edges with left and right hand spirals, providing excellent stock removal, fine surface finish, and excellent operator control.

# **Most Popular Shapes of Bur Heads** SA - Cylinder Shape SC - Cylinder Radius Shape SD - Ball Shape SF - Tree Shape Radius End

#### SOLID CARBIDE BUR APPLICATION INFORMATION

Material	Suitability					
Check List	Double Cut	Non Ferrous				
Aluminum Brass Bronze Cast Iron Copper	YES YES YES	YES YES YES				
Carbon Fiber Fiberglass Inconel Magnesium Plastics Hard Rubber Steel - 45-55Rc Steel - 55-60Rc Steel - Carbon Steel - Nickel Chrome Steel - Stainless Steel - Weldments Titanium	YES	YES YES				
Zinc		YES				

Bur Diameter         Recommended Cutting Speed (RPM)         Maximum Cutting Speed (RPM)           1/16         60,000 - 90,000         100,000           1/8         40,000 - 70,000         90,000           3/16         35,000 - 60,000         80,000           1/4         30,000 - 50,000         70,000           5/16         20,000 - 40,000         68,000           3/8         20,000 - 40,000         66,000           7/16         15,000 - 40,000         58,000           1/2         15,000 - 40,000         50,000           5/8         12,000 - 25,000         40,000           3/4         10,000 - 20,000         33,000           1         7,500 - 20,000         25,000           1-1/8         7,000 - 13,000         20,000           1-1/2         5,000 - 10,000         17,000           1-3/4         4,500 - 9,000         14,000           2         4,000 - 8,000         12,500	SOLID CARBIDE BUR SPEED RECOMMENDATIONS					
1/8       40,000 - 70,000       90,000         3/16       35,000 - 60,000       80,000         1/4       30,000 - 50,000       70,000         5/16       20,000 - 40,000       68,000         3/8       20,000 - 40,000       66,000         7/16       15,000 - 40,000       58,000         1/2       15,000 - 40,000       50,000         5/8       12,000 - 25,000       40,000         3/4       10,000 - 20,000       33,000         1       7,500 - 20,000       25,000         1-1/8       7,000 - 13,000       20,000         1-1/2       5,000 - 10,000       17,000         1-3/4       4,500 - 9,000       14,000	Bur Diameter					
-,	1/8 3/16 1/4 5/16 3/8 7/16 1/2 5/8 3/4 1 1-1/8 1-1/2 1-3/4	40,000 - 70,000 35,000 - 60,000 30,000 - 50,000 20,000 - 40,000 15,000 - 40,000 15,000 - 40,000 12,000 - 25,000 10,000 - 20,000 7,500 - 20,000 7,000 - 13,000 5,000 - 10,000	90,000 80,000 70,000 68,000 66,000 58,000 50,000 40,000 33,000 25,000 20,000 17,000 14,000			

#### **General Information on Bur Use**

- Do not use carbide burs in a portable drill motors. Portable Drill motors run at much lower speeds.
   It may be recommended to adjust the bur speed as shown under maximum recommended operating speeds for optimum performance. Use slower speeds for harder materials.
  - Use higher speeds when using small burs. Use slower speeds when using long series burs.
- Running burs below recommended speeds may cause chipping.
  Do not use worn out tools and collets as they will also cause chipping.
  Running burs too fast will cause teeth to wear prematurely.
  Apply constant pressure and movements when in use.









## **PTC3 Porcelain Tile Diamond Drills**

#### **BASIC TECHNIQUES**

#### 1.Drill Dry Or Use Water Coolant

- This drill can be used dry by simply dipping it into a suitable liquid before drilling each hole
- Using this drill with a constant flow of water will extend its life dramatically follow guidelines below:
  - Use spray bottle to apply water on vertical surfaces
  - On horizontal surfaces start with a small pool of water prior to drilling then ensure water is constantly present

#### 2.Drilling Technique

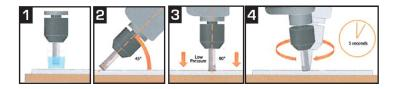
- Rotary mode cordless power tool recommended (900-1000 rpm)
   If drilling dry then dip into fluid before every hole (1)
- If drilling wet follow guidelines above
- Drill at 45° angle to initially create a 'smile' in tile surface (2)
- Then tilt the drill up to 90° to tile surface (3)
- . Use regular 5 second bursts during drilling
- Maintain speed and pressure until hole is completed
- Do not use this drill to penetrate supporting material

- Slight rotating motion will increase penetration speed (4)
- Practice your technique on an old tile first

#### **GENERAL USAGE TIPS**

PRACTICE DRILLING LOOSE TILES

Drilling hard tile is a difficult application made easy by using PTC3 diamond drills. However, there are certain techniques that will help you to achieve continued efficient drilling. Use spare tiles to practice your technique.



# PTC4 Diamond Multi Purpose Cutters

#### **USAGE / HINTS / TIPS**

#### PRACTICE DRILLING LOOSE MATERIAL

Drilling hard materials is a difficult application made easy by using PTC4 multi purpose hole cutters. However, there are certain techniques that will help you to achieve continued efficient drilling. If you are regularly drilling the same materials then you will have odd sections available to you. Use these to practice your technique. As with new materials, maybe practice on loose sections.

#### **BASIC TECHNIQUES**

- 1. Always ensure that the material is on a flat bed / supporting material if drilling loose materials.
- 2. Always ensure that a constant supply of coolant is present at the cutting edge if the material requires it.
- 3. A cordless power tool is the ideal type of drill to use. If using a corded drill, always use a ground fault circuit interrupter (GFCI).
- 4. The optimum running speed for the drill for PTC4 multi purpose hole cutters is 900-1000rpm.
- 5. Do NOT use hammer action when using diamond holesaws.

WET DRILLING - (porcelain and quarry tiles, Class 5, granite, travertine, marble, reinforced glass and cement, stone)

- 1. IF drilling WET remove the pilot drill from the adaptor the material does not suit its use.
- 2. To start, present the diamond holesaw at a 45° angle to the material. Run the power tool at the recommended speed before contact and ensure water is present.
- 3. Ensure a good amount of pressure is applied upon contact to stop the diamond drill 'walking'.
- 4. After initially creating a 'half moon' shaped cut in the tile bring the drill up to the vertical position.
- 5. Ensure a constant flow of water at the cutting edge.
- 6. Rotate the drill slightly as it cuts to create relief around the hole and ease the exit of the slug.
- 7. If drilling into a tile or similar material already fixed to a vertical support then ensure that a constant flow of water is present as gravity will draw the water away. You may need additional help to achieve this.

DRY DRILLING - (glass, polymers, fibreglass, decking, plywood, mdf, plastics, laminates, perspex, brick, paving)

1. Use the holesaw with the pilot drill attached as you would a standard bi-metal holesaw.

LUBRICATED DRILLING - (cast iron, virton, aluminum - we recommend the use of BruteLube or BruteLube Wax)

- 1. Use the holesaw with the pilot drill attached as you would a standard bi-metal holesaw.
- 2. Ensure first, that the full diameter of the area to be drilled is covered in a suitable lubricant for the material being drilled. Also place the same lubricant onto the cutting edges of the holesaw.
- 3. Failure to lubricate the holesaw and material will result in accelerated heat generation, loss of tool life and potential tool failure.







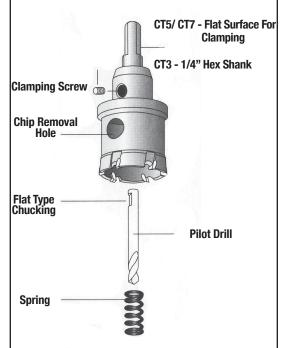
**Carbide Tipped Hole Cutters Reamers** 

# **Technical Tips - CT Cutters**

CT3 / CT5 / CT7 Carbide Tipped Hole Cutters

#### **SPEED RECOMMENDATIONS**

Diameter	Steel	Stainless Steel
9/16 to 13/16	700 - 1000	300 - 700
7/8 to 1-3/16	500 - 800	200 - 450
1-1/4 to 1-9/16	300 - 600	175 - 315
1-5/8 to 2	200 - 500	120 - 225
2-1/16 to 2-3/8	200 - 400	95 - 195
2-7/16 to 3	150 - 300	80 - 150
3-1/16 to 6	100 - 200	60 - 120

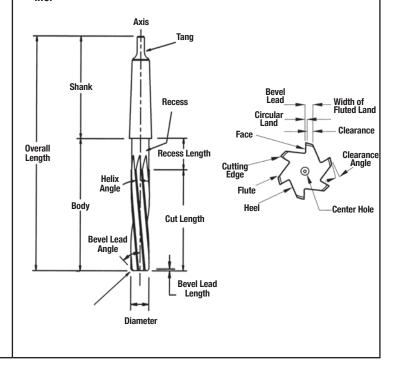


## **Technical Tips - Reamers**

#### **General Hints on Reaming**

To obtain the best results when using reamers it is essential to make them "work". It is a common fault to prepare holes for reaming with too little stock left in. If insufficient stock is left in the hole before reaming then the reamer will rub, quickly show wear and will result in loss of diameter. It is equally important for performance not to leave too much stock in the hole.

- Select the optimum type of reamer and the optimum speeds and feeds for the application. Ensure that pre-drilled holes are the correct diameter.
- The workpiece must be held rigid and the machine spindle should have no play.
- The chuck in which a straight shank reamer is held must be good quality. If thereamer slips in the chuck and the feed is automatic, breakage of the reamer may occur.
- 4. Keep tool overhang from machine spindle to a minimum.
- Use recommended lubricants to enhance the life of the reamer and ensure the fluidreaches the cutting edges.
- 6. Do not allow the flutes of a reamer to become blocked with chips.
- 7. Keep reamers sharp. Frequent regrinding is good economy, but it is important to understand that reamers cut only on the bevel and taper leads and not on the lands. Consequently only these leads need regrinding. Accuracy of regrinding is important to hole quality and tool life.





# TECHNICAL Reamers





# **Technical Tips - Reamers**

Reamers are designed to de-bur, enlarge or align holes. Machine shops and production manufacturers primarily use "chucking reamers" which are engineered for extremely close tolerance work and precision hole sizing, generally within a few ten thousandths of an inch. Chucking reamers come in a wide variety of diameters, styles, and straight, square and taper shank, with the most commonly used sizes between 1/16 to ½". On the other hand "Construction reamers" which include bridge and car reamers are most often used for hole-alignment and enlargement in structural steel, where a structural bolt will subsequently be used to fasten structures. For example, one of the most common bridge reamer diameters is 1-1/16", which is often used to create bolt clearance for 1" structural bolts.

#### **Champion Reamer**

#### **Description**

#### **SA80 Car Reamers**



Also referred to as chassis and maintenance reamers, these are frequently used for enlarging and aligning holes in truck and trailer frames. Straight shank fits portable drills with 3-jaw chucks. Most popular sizes are ½, 5/8, ¾".

Available from 5/16 to 1-1/2" diameter. Ideal for maintenance and repair.



#### 980/982 Taper Shank Bridge Reamers



Used by steel erectors in taper shank spindle power tools for aligning structural steel. Series 982 has left hand flutes cut with a shearing action which safely projects chips forward. Series 980 have straight flutes which are easily sharpened. Available from 7/16 to 1-5/16"; 982 available from 9/16" - 1-5/8".

# **Brute XL86 Hex Shank Bridge Reamers**



#### Brute XL86M Magnetic Hex Shank Bridge Reamers



Used by steel erectors in electric and pneumatic impact wrenches for aligning thick structural steel. Left hand flutes cut with a shearing action which safely projects chins forward.

Shank diameter for each reamer matches socket size for bolt which will be driven through the newly reamed holes.

Available from 11/16 to 1-5/8".

Same quality and features as XL86 with the addition of 2 embedded magnets to secure reamer in socket for added safety.

Available from 11/16" to 1-5/8".



#### **Brute HX82 Hex Shank Car Reamers**



#### Brute HX82M Magnetic Hex Shank Car Reamers



Used by steel erectors in electric and pneumatic impact wrenches for aligning structural steel. Left hand flutes cut with a shearing action which safely projects chips forward. Short length for use in tight areas. Available from 11/16 to 1-3/16". HX80 style has straight flutes.

Same quality and features as HX82, but with the addition of 2 embedded magnets to secure reamer in socket for added safety. of pipes or fittings when a sealer is used to secure the joint.





# On) TECHNICAL

**End Mills** 





## Technical Tips - End Mills

An end mill is a "shaping tool", a rotary cutting tool having cutting edges, helical or straight flutes for the passage of chips and the admission of cutting fluid. Common types of milling include: Slotting, pocketing, profiling, and contouring.









**Slotting** 

**Deep Slotting Of Aluminum** 

**Profiling Involves Cutting Along The Edge Of The Material** 

#### **End Mill Anatomy**

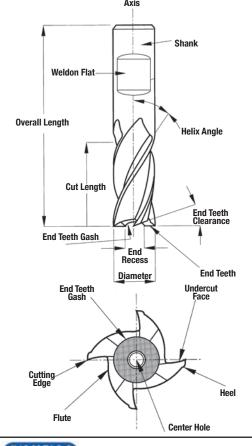
Weldon Shanks: Most end mills have Weldon flat shanks which are flats ground onto the shanks for securing in the end mill holder (collet).

Flutes: Flutes are the grooves that run along the body of an end mill, providing a pathway for the removal of chips and allow coolant to reach the cutting edges. Two flute end mills can all plunge-cut and are often used for slotting applications. Four flute (multi-flute) end mills are often chosen for profiling.

Length of Cut (LOC): Defines the maximum usable cutting depth of the

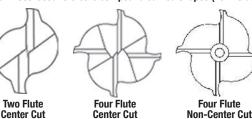
Helix Angle: The helix angle helps determine the rate at which chips are carried away from the cut.

Axis



#### Types Of End Cut

- Center Cutting (CC)-Able to "plunge-cut" or drill into material
   Non Center Cutting (NCC)-End cutting edges do not meet in center, hence tool cannot plunge-cut.
- Ball Nose-Used to create compound curved shapes (i.e. molds)



**General Hints on Milling** 

A liberal supply of cutting liquid (emulsion) should be used. Adaptation to the machine tool

Center Cut

Conventional milling machines usually have a limited number of selectable speed and feed rates.

The recommendations made must therefore be adapted to the values applicable to the machine being used. Adaptation should be done so that the recommended rate of feed per tooth is changed as little as possible. It is particularly important that the rate of feed per tooth does not increase for diameters < 3/8".

#### **End Mill Materials & Coatings**

- End mills are made from High-speed steel (HSS), cobalt steel, or carbide.
- High-speed steel (i.e. M2) is the least expensive material, and applicable for milling carbon steel, cast iron and non-ferrous materials, while cobalt (i.e. M42) offers greater wear resistance to abrasion and heat
- Solid carbide is significantly harder than both HSS and cobalt, and provides the greatest wear resistance and longest tool life.
- Significant productivity gains are realized with carbide end mills, as they can be run at higher speeds and feeds.
- End mills are often coated with Titanium Nitride (TiN), Titanium Carbo-Nitride (TiCN), or TiAIN for further enhanced performance.

#### **Popular Champion End Mills Include:**

- 600 HSS, Single End, Two Flute 601 HSS, Single End, Four Flute 602 HSS, Double End, Two Flute
- 603 HSS, Double End, Four Flute
- 604 HSS, Single End, Ball Nose
- 600CO Cobalt, Single End, Two Flute
   601CO Cobalt, Single End, Multi-flute, Center Cutting
- XL600 TiN Coated Cobalt, Single End, Two Flute
- XL606 Cobalt, TiN Coated, Single End, Multi-flute, Center Cut
- XLVC Carbide, TiAIN Coated, Single End, Four Flute, 45 degree corner chamfer
- XLVR Carbide, TiAIN Coated, Single End, Four Flute, Corner radius



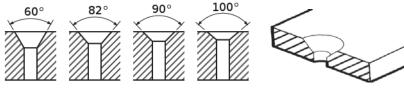
**Countersinks** 





## **Technical Tips - Countersinks**

A countersink is a cutting tool which puts a conical hole into an object. A common use is to allow the head of a countersunk bolt or screw, when placed in the hole, to sit flush with or below the surface. Countersinks may also be used to remove burrs left from drilling or tapping operations. The practice of countersinking has been around for centuries, from early jewelry making to countersinking hand grenade detonator holes during WWI.



Champion offers a variety of high speed steel countersinks for chatter free performance, with smooth and fast chip removal. Countersinks can be used in many tools such as hand held drills or drill presses, milling machines and lathes. They are effective cutting many materials including metal, plastic and wood and

are ideal for the class and window industry.

# **Most Popular Countersink Types**

#### **ZERO FLUTE COUNTERSINKS**

Champion's zero-flute countersink is a cross-hole countersink, commonly referred to as a Weldon Style countersink. This is a cone shaped tool with a cutting edge provided by a hole that goes through the side of the cone. The intersection of the hole and cone form the cutting edge of the tool.

Zero-flute countersinks are best used as deburring tools and for countersinking softer materials such as aluminum, wood or plastic to create a countersunk hole for a screw.

Zero countersinks come in 2 styles: Piloted and Pilotless.

#### **Piloted HSS**

 Piloted countersinks are recommended for screws from 1/4" to 1/2" diameter. (Round shank - CSK 82°)



#### **Pilotless HSS**

 Pilotless countersinks are recommended for bolt sizes from .073 to 1-15/32 and screw sizes #4 through #10. (Round shank - DCB 60°, CSK 82°, DBK90°, CSKA100°) (1/4" Hex Shank - CSK-SH)

#### SINGLE FLUTE COUNTERSINKS

Use: For use in a portable drill, drill press, or Bridgeport type machine. Features: Self centering, good for non-rigid machining setup. Also able to countersink a wide range of hole sizes with one tool size.

• XL801 - Single flute countersink High hook 60°/82°/90°/100°/120°

#### THREE FLUTE COUNTERSINKS

As with the single flute countersinks they are designed for use with chatter free performance and are used mostly in portable applications

• 799 - Three flute countersink 60°/82°/90°/100°/120°



#### **COMBINED DRILL & COUNTERSINKS**

Combined drill and countersinks (Champion #798, #796) are designed to produce accurate conical holes in components which require machining between centers.





 798 - Plain style drill & countersink
 HSS / 60° angle





• 796 - Bell style drill & countersink HSS / 60° & 90° angles



#### **HOW TO CHOOSE THE RIGHT SIZE COUNTERSINK (DIAMETER)**

A simple rule of thumb is to choose a countersink which is 50% larger than the diameter of the hole. Countersink diameter =  $1.5 \times 1.5 \times 1.5$ 

#### **HOW TO CALCULATE COUNTERSINK SPEEDS**

Countersinking is usually performed at 1/3 the RPM of drilling. First calculate drilling speed by using the formula below. Then simply divide by 3. Formula: SFM (surface feet/minute) x 3.82 / Countersink Diameter (decimal equivalent) / 3

 Material
 Surface Feet / Minute (SFM)

 Aluminum
 200 - 250

 Mild Steel
 100 - 110

 Stainless Steel
 30 - 100

Sample Calculations for 1/4" Countersink Speed (RPM)

(225 (SFM) x 3.82 / .2500) /3 = 1,146 RPM (115 (SFM) x 3.82 / .2500) /3 = 586 RPM (65 (SFM) x 3.82 / .2500) /3 = 381 RPM



# RZR CERMET **Circular Saw Blades Cut Steel, Stainless and Aluminum**

**Description: The newest technology** in high performance metal cutting . Featuring sharp cermet (ceramic metal compound) teeth for increased productivity when cutting steel and stainless steel.

Application: • High performance circular saw blades for productive metal cutting. Ideal for steel fabricators, electricians, general contractors, maintenance and more.

## **Steel Cutting Blades**

Ideal for cutting steel plate, angle iron, pipe, all thread, and more Longer tool life and smoother, bur-free cutting than carbide

Razor sharp cermet teeth resist heat and friction

Hardened steel body increases tool life

**Faster cutting** 

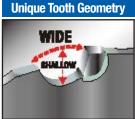
Thin kerf design reduces cutting resistance

Improved blade stability in straight running cuts
Unique cermet tooth geometry engineered specifically for steel cutting

Noise reduction due to laser slits











# **Stainless Steel Cutting Blades**

Blades engineered specifically for tough stainless steel cutting
• Ideal for cutting 304 stainless

Feature razor sharp cermet teeth for faster, bur-free cutting and laser slits for noise reduction

Enhanced features for stainless steel cutting
About 2X more teeth than steel cutting blades
(ex: 7" steel blade = 36 teeth, 7" stainless steel blade = 64 teeth)
Special tooth geometry for cutting stainless
2-step saw body reduces vibration and prevents chipping of cermet teeth

2-Step Saw Body













# **Aluminum Cutting Blades**

Ideal for cutting aluminum plate, extrusion, angle, tubing, and other non-ferrous materials Produce clean, accurate, bur-free cuts

Feature ultra-sharp titanium carbide teeth (not cermet)

Carbide is the preferred material for aluminum and non-ferrous cutting

#### **Power Tool Guidelines for Saw Blades**

- Cordless saws (5-3/8" & 6-12" blade)
- Metal cutting circular saws (7", 8", 9" blades)
- Low speed chop saws (12", 14" blades)













## **RZR CERMET Circular Saw Blades Cut Steel, Stainless and Aluminum**

Description: The newest technology in high performance metal cutting . Featuring sharp cermet (ceramic metal compound) teeth for increased productivity when cutting steel and stainless steel.

Application: • High performance circular saw blades for productive metal cutting. Ideal for steel fabricators, electricians, general contractors, maintenance and more.

# **Steel Cutting Blades**

EDP No./ Diameter	Diameter	No of Teeth	Kerf	Arbor	Max RPM	Max Thickness of Cut
RZR-538-26-S	5-3/8"	26	1.2	20mm	6000	3/16"
RZR-612-32-S*	6-1/2"	32	1.4	5/8"	6000	3/16"
RZR-7-36-S	7"	36	1.4	20mm	5800	1/4"
RZR-714-36-KO-S*	7-1/4"	36	1.4	5/8"	5800	5/16"
RZR-714-36-S	7-1/4"	36	1.4	20mm	5800	5/16"
RZR-8-40-S	8"	40	1.8	5/8"	4500	1/2"
RZR-9-44-S	9"	44	2.0	1"	3500	1/2"
RZR-12-54-S	12"	54	2.2	1"	1700	1"
RZR-14-64-S	14"	64	2.4	1"	1500	1"





















Steel Pipe

Gas Pipe Steel Plate

Angle Iron

Rebar

Square Pipe

C-channel

**Channel Stud** 

Cast Iron

# **Stainless Steel Cutting Blades**

EDP No./ Diameter	Diameter	No of Teeth	Kerf	Arbor	Max RPM	Max Thickness of Cut
RZR-538-50-ST	5-3/8"	50	1.5	20mm	6000	1/8"
RZR-612-56-ST*	6-1/2"	56	1.5	5/8"	6000	1/8"
RZR-7-64-ST	7"	64	1.5	20mm	5800	1/8"
RZR-714-64-KO-ST*	7-1/4"	64	1.5	5/8" KO	5800	1/8"
RZR-714-64-ST	7-1/4"	64	1.5	20mm	5800	1/8"
RZR-8-70-ST	8"	70	1.8	5/8"	4500	1/8"
RZR-9-76-ST	9"	76	2.0	1"	3500	1/8"
RZR-12-96-ST*	12"	96	2.0	1"	1700	1/4"
RZR-14-110-ST	14"	110	2.1	1"	1500	1/4"



Materials (in addition to those for steel cutting)





Stainless Pipe Stainless Rebar



Stainless Plate



Stainless Square Tubing

# **Aluminum Cutting Blades**

EDP No./ Diameter	Diameter	No of Teeth	Kerf	Arbor	Max RPM	Max Thickness of Cut
RZR-612-50-NF*	6-1/2"	50	2.0	5/8"	6000	1/4"
RZR-7-54-NF	7"	54	2.0	20mm	5800	3/8"
RZR-714-54-KO-NF*	7-1/4"	54	2.0	5/8" KO	5800	5/16"
RZR-8-80-NF*	8"	80	2.2	5/8"	5500	3/8"
RZR-9-80-NF*	9"	80	2.2	1"	5500	3/8"
RZR-10-80-NF	10"	80	2.4	5/8"	5300	3/8"
RZR-12-100-NF	12"	100	2.8	1"	4300	3/8"
RZR-14-100-NF	14"	100	2.8	1"	3800	3/8"



**Materials** 

















 $Aluminum \, Extrusion \quad Aluminum \, Bar \quad Aluminum \, Angle \quad Aluminum \, Tubing \quad Aluminum \, C-Channel$ 



Aluminum Sash



# **Hex Shank Twist Drills**

**List No. HEX28** 

135° Split Point / 1/4" Hex Shank / HSS





Description: Professional grade 135° split point twist drills - self centering for quick penetration and accurate drilling every time. One piece heavy duty steel construction and shorter mechanics length body for increased rigidity

Application: Engineered for use in impact drivers and cordless drills with hex shank capacity. Ideal for wood, aluminum and low to medium steel.

EDP No./ Diameter	Decimal Equivalent	Flute Length	Drill Length	Overall Length
HEX28-1/16	.0625	3/8	7/8	1-7/8
HEX28-3/32	.0938	3/4	1-3/16	2-1/4
HEX28-1/8	.1250	7/8	1-1/2	2-5/8
HEX28-5/32	.1562	1	1-5/8	2-3/4
HEX28-3/16	.1875	1-1/8	1-7/8	3
HEX28-7/32	.2188	1-3/8	2-1/8	3-1/4
HEX28-1/4	.2500	1-1/2	2-3/8	3-1/2
HEX28-9/32	.2812	1-3/4	2-3/4	3-3/4
HEX28-5/16	.3125	2	2-7/8	4
HEX28-3/8	.3750	2-1/4	3-1/4	4-1/4
HEX28-7/16	.4375	2-3/8	3-3/8	4-1/2
HEX28-1/2	.5000	2-3/4	4	5

Note: Available in bulk packs and individual iPAC

• Drill wood, aluminum, and low to medium steel











106



List No.	Page No.	List No.	Page No.	List No.	Page No.
0.77	F0	D04.0 0/0	104	TD40NE MET	107
CT7 CT7 ACCESSORIES	58 58	P21C-3/8	134 134	ID18NF-WI	137 137
CT705	48	P29C	135	TD36	137
CT7P-ELECTRICAL		P21C-3/8 P21HD P29C P29C-3/8 P29HD PILOT DRILLS	135	TD18NF-MT TD18NF-XL TD36 TD36-MT TD36-XL TDC-1 TDC-2 TECHNICAL TK10-MT TK19-MT	137
CT7P-MECHANICAL	L-1 141	P29HD	135	TD36-XL	137
CT7P-PLUMBER-1	141	P29HD PILOT DRILLS PILOT PINS PTC PTC3 PTC4 PTC4 PTC4 APPOPS	50	TDC-1	143
CT7P-PLUMBER-2	141	PILOT PINS	115	TDC-2	143
CT7P-SPRINKLER-S	SE1141   141	PIC	130 130	TECHNICAL	144 139
CT7P-SET-4 CT7P-SET-5 CT7P-SET-6 CT9	141	PTC4	131	TK10-MT	120
CT7P-SET-6	141	PTC4 ARBORS	131	I IWISTEK-/USC	135
CT9	59	PTC4 PILOT	131	1 IWISTER-705-29	135
UIS MUULSSUIILS	J9	QCD	46/59	TWISTER-705SP- TWISTER-US5-29	29 135
CT9-D00R-SET	141	QCD-EXT RB30 RB32	46/59	TWISTER-US5-29	135
CT-EXT D1 DISPENSERS	59 143	RB3U RR32	105 106	TWISTER-USHD-2	29 135 135
D1-702	143	RB32-TAPPER	111	TWISTER-XGO	135
D1-702-MT	143	RB32-VSR	107	TWISTER-XG38 TWISTER-XG0 TWISTER-XL28	135
D1-DRIFT KEYS	39	RB65E	108	I IWISTER-XL5	135
D1-XL28-LTD	143	RB-SADDLE	109	TWICTED_VM2Q_4	29 135
D1-XL5	143 143	RMX7	109	US12	33 136
D1-XL5-LTD D1-XL8	143	ROTOBRUTE ARB	UNƏ IIU/III   H <b>IICK</b> S 110/111	U312-80	136 136
D1-XL8-LTD	143	ROTOBRUTE TAPE	PER 111	US5	20
D2	143	ROTOBRUTE TAP CO	LLETS 111	US-BK8P	140
D2-XL5	143	R7R RI ADES	162-163	USHD	20
D3	143	\$1 \$2 \$32JR \$32-LTD \$32M-LTD \$32-ULTRA	39	US12 US12-8C US12-8P US5 US-BK8P USHD X1 X1-1-5	41
D3-XL5 D4	143 143	\$2 \$20 ID	39 138	X1-1-5 X1-1-6	41/137 41/137
D4-XL5	143	332JN   932JN	138	X1-1-6 X1-705LH X1-XL5LH	41/13/
DBK	73	S32M-LTD	138	X1-XL5LH	41/136
DBK-SET	142	S32-ULTRA	138	X2	41
DIS-MT	143	340JN	130	X2-1-5	41/137
D4-XL5 DBK DBK-SET DIS-MT DM1	143	S40-LTD	138	X2-1-6	41/137
	143 110	S40-ULTRA S40M-LTD	138 138	XG12   YG12_QD	31 136
DRILL CHUCKS DRILL DISPLAYS	143	S51JR	138	XG12 XG12-8P XG38 XG0	28
DRILL GUAGE	51	S51-LTD	138	XGO	14
1 11177	/4	S51-ULTRA	138	I XI 100	113
DT22HEX	75	SA80	54	XL100-SET XL12	142
DT22HEXM DT22HEX-SET-MET	75	SA80P-SET4 SA80-SET	140 140	XL12 XL12-33	30 136
DT22HEX-SET-MS5	5 137	SB35	102	XL12-8C	136
DT22HEX-SET-NC5	137	SHANK ADAPTOR	S 127	XL12-8P	136
DT22HEX-SET10	137 l	SHANK EXTENSION	NS 127	XL200	113
DT22HEX-SET-NF5		SQUARE TOOL BIT		XL200-SET	142
DT22M	74 137	SMC CUTTERS SMC ARBORS	60 60	XL22 XL22-10C	77 139
DT22M-SET DT22-SET	137	SMC PILOTS	60	XL22-100 XL22M	78
DT22T	74	SMC ACCESSORII	S 61	XL22T	78
ELEC-KIT 46/	/56/140	SMC-SET-1	61/140	XL22T-10C	139
FGR	68	SMC-SET-2	61/140	XL28	27
HEX28	164	SS150C	135	XL300 XL38	113 28
HX80 HX82	53 53	SS150C0 SS150-MT	135 135	XL46	20 84
HX82M	53	SS150-W1	135	XL5	12
M11C	135	SS150-XG0	135	XL5LH	26
M11-MT	135	SS150-XL5	135	XL600	96
M11-XL8	135	SS50C	135	XL606	98
M25C M25-MT	135 135	TCB TD18	119 137	XL8 XL801	23 70
M25-XL8	135	TD18-NF	137	XL86	70 52
MSD	47	TD18-XGO	137	XL86M	52
MSD-HEX	46	TD18-XL	137	XLT TAPPER	76
MSD-HEX-SET	46/140	TD18B-MT	137		25/36/51
MSD-SET P13C	47/140 134	TD18M TD18M-MT	137 137	XM28	27
P15C	134	TD18M-XL22M	137		
P15HD	134				
P21C	134				

